SIEMENS

Datasheet

3VA1112-4GF42-0AA0



CIRCUIT BREAKER 3VA1 IEC FRAME 160 BREAKING CAPACITY CLASS S ICU=36KA @ 415 V 4-POLE, LINE PROTECTION TM240, ATAM, IN=125A OVERLOAD PROTECTION IR=87,5A ...125A SHORT CIRCUIT PROTECTION II=5...10 X IN NEUTRAL PROTECTION 100% BUSBAR CONNECTION

Figure similar

Model		
product brand name		SENTRON
Product designation		Molded case circuit breaker
Design of the product		Line protection
Product variations		General Applications
Ground fault monitoring version		Without
Design of the auxiliary release		Without auxiliary release
Design of the auxiliary switch		Without
Design of the operating mechanism		toggle handle
Type of the driving mechanism / motor drive		No
Design of the overcurrent release		TM240
General technical data		
Number of poles		4
Trip class / of the L-trip / with I2t characteristic / initial value		1
Trip class / of the L-trip / with I2t characteristic / Full- scale value	_	1
Electrical endurance (switching cycles)	-	
• at AC-1 / at 380/415 V / at 50/60 Hz		8 000
circuit-breaker / Design		3VA
Mechanical service life (switching cycles) / typical		15 000
Voltage		
Insulation voltage		
Rated value	V	800

Protection class		
Protective function of the overcurrent release		LI
Quitabing consoits	_	
Switching capacity Switching capacity class of the circuit breaker	_	S
		č
Dissipation		
Active power loss		
• maximum	W	23.2
Electricity		
Operating current / at 45 °C / Rated value	A	125
Continuous current / Rated value / maximum	А	160
Continuous current	-	
Rated value	А	125
Adjustable response value current		
 of the current-dependent overload release / 	А	1
Full-scale value		
 of the instantaneous short-circuit release / initial 	А	5
value		
Net weight	g	1 200
Main circuit		
Operating voltage		
 with AC / at 50/60 Hz / Rated value 	V	690
 for DC / Rated value 	V	600
Operating current	-	
• at 40 °C / Rated value	А	125
• at 50 °C / Rated value	А	125
• at 55 °C / Rated value	А	122
● at 60 °C / Rated value	А	120
● at 65 °C / Rated value	А	117
• at 70 °C / Rated value	А	114
Auxiliary circuit		
Number of CO contacts		
• for auxiliary contacts		0
Suitability		
Suitability for use		system protection
Adjustable parameters		
Adjustable response value current	٥	10
• of I-trip / Full-scale value	A	10
 for N-conductor protection / initial value 	A	100
 for N-conductor protection / Full-scale value 	A	100

А	0.7
	No
-	
	No
_	
	Yes
	Yes
	No
	No
	No
	3VA1112-4GF42-0AA0
_	
kA	55
kA	36
kA	25
kA	15
1. 0	5
kA	
КА	
кА kA	55
_	55 36
kA	
kA kA	36

	other			GI	other
General Product Approval	EMC		Declaration of Conformity	Shipping Approval	other
• acc. to DIN EN 81346-2			Q		
• acc. to DIN EN 61346-2			Q		
Reference code					
Certificates					
 during storage / maximum 		°C	80		
• during storage / minimum		°C	-40		
• during operation / maximum		°C	70		
• during operation / minimum		°C	-25		
Ambient temperature					
Environmental conditions					
Mounting type			fixed mount	ing	
Depth Mounting time		mm	70		
Width		mm	101.6		
Height		mm	130		
lechanical Design					
• for main current circuit			Lug terminal		
Design of the electrical connection					
 for flat-bar terminal connection / m 	aximum		17 x 6.5		
 for flat-bar terminal connection / m 	inimum		12 x 0		
Type of connectable conductor cross-se	ction				
 for main current circuit 			Front termin	nal	
Arrangement of electrical connectors					
Connections					
• at 690 V / Rated value		kA	7.5		
• at 415 V / Rated value		kA	75.6		

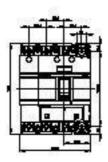
Information- and Downloadcenter (Catalogs, Brochures,...) http://www.siemens.com/lowvoltage/catalogs

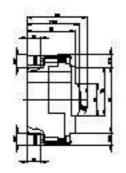
Industry Mall (Online ordering system) https://eb.automation.siemens.com/mall/en/WW/Catalog/Product/3VA11124GF420AA0

Service&Support (Manuals, Certificates, Characteristics, FAQs,...) http://support.automation.siemens.com/WW/view/en/3VA11124GF420AA0/all

Image database (product images, 2D dimension drawings, 3D models, device circuit diagrams, ...) http://www.automation.siemens.com/bilddb/cax_en.aspx?mlfb=3VA11124GF420AA0

Tender specifications http://ausschreibungstexte.siemens.com/tiplv





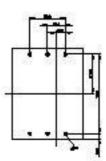




Figure similar

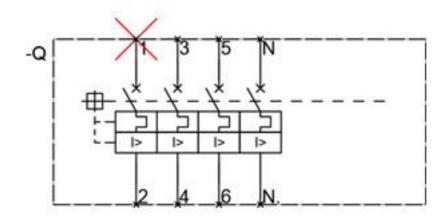


Figure similar

last modified:

21.10.2014