# **SIEMENS**

## Datasheet

# 3VA1025-3ED46-0AA0



CIRCUIT BREAKER 3VA1 IEC FRAME 100 BREAKING CAPACITY CLASS N ICU=25KA @ 415 V 4-POLE, LINE PROTECTION TM210, FTFM, IN=25A OVERLOAD PROTECTION IR=25A FIXED SHORT CIRCUIT PROTECTION II=10 X IN NEUTRAL UNPROTECTED CABLE CONNECTION

Figure similar

product brand name Product designation Design of the product	SENTRON Molded case circuit breaker
	Molded case circuit breaker
Design of the product	
Design of the product	Line protection
Product variations	General Applications
Ground fault monitoring version	Without
Design of the auxiliary release	Without auxiliary release
Design of the auxiliary switch	Without
Design of the operating mechanism	toggle handle
Type of the driving mechanism / motor drive	No
Design of the overcurrent release	TM210
General technical data	
Number of poles	4
Trip class / of the L-trip / with I2t characteristic / initial value	1
Trip class / of the L-trip / with I2t characteristic / Full- scale value	1
Electrical endurance (switching cycles)	
• at AC-1 / at 380/415 V / at 50/60 Hz	8 000
circuit-breaker / Design	3VA
Mechanical service life (switching cycles) / typical	15 000
′oltage	
Insulation voltage	
Rated value     V	800

Protection class		
Protective function of the overcurrent release		LI
Quitables consolts	_	
Switching capacity Switching capacity class of the circuit breaker	_	Ν
Dissipation		
Active power loss		
• maximum	W	8.5
Electricity		
Operating current / at 45 °C / Rated value	А	25
Continuous current / Rated value / maximum	А	100
Continuous current	-	
Rated value	А	25
Adjustable response value current	-	
<ul> <li>of the current-dependent overload release /</li> </ul>	А	1
Full-scale value		
<ul> <li>of the instantaneous short-circuit release / initial</li> </ul>	А	10
value		
Net weight	g	1 200
Main circuit		
Operating voltage		
<ul> <li>with AC / at 50/60 Hz / Rated value</li> </ul>	V	690
<ul> <li>for DC / Rated value</li> </ul>	V	600
Operating current	-	
• at 40 °C / Rated value	А	25
• at 50 °C / Rated value	А	25
• at 55 °C / Rated value	А	24
● at 60 °C / Rated value	А	24
● at 65 °C / Rated value	А	23
● at 70 °C / Rated value	А	23
Auxiliary circuit		
Number of CO contacts		
• for auxiliary contacts		0
Suitability		
Suitability for use		system protection
Adjustable parameters		
Adjustable response value current	•	10
of I-trip / Full-scale value	A	10
<ul> <li>for N-conductor protection / initial value</li> </ul>	A	0
<ul> <li>for N-conductor protection / Full-scale value</li> </ul>	A	0

Adjustable response value current / of the current-	A	1
dependent overload release / initial value		
ppearance		
Product details		
Product component		
Trip indicator		No
• display		No
Voltage trigger		No
undervoltage release		No
<ul> <li>undervoltage release with leading contact</li> </ul>		No
Product property	_	
<ul> <li>for neutral conductors /</li> </ul>		No
upgradeable/retrofittable / Short-circuit and		
overload proof	_	
Product expansion		
optional		
— motor drive		No
roduct function	_	
Product function		N.
Intrinsic device protection		Yes
<ul> <li>communication function</li> </ul>		No
Phase failure detection		No
<ul> <li>other measurement function</li> </ul>		No
ccessories	_	
Manufacturer article number / of the supplied basic		3VA1025-3ED46-0AA0
switch		
switch Short circuit	_	
switch		
switch Short circuit Operational short-circuit current breaking capacity	kA	36
switch Short circuit Operational short-circuit current breaking capacity (Ics)	kA kA	36 25
switch short circuit Operational short-circuit current breaking capacity (Ics) • at 240 V / Rated value		
switch short circuit Operational short-circuit current breaking capacity (Ics) • at 240 V / Rated value • at 415 V / Rated value	kA	25
switch chort circuit Operational short-circuit current breaking capacity (Ics) • at 240 V / Rated value • at 415 V / Rated value • at 440 V / Rated value	kA kA	25 16
switch short circuit Operational short-circuit current breaking capacity (Ics) • at 240 V / Rated value • at 415 V / Rated value • at 440 V / Rated value • at 500 V / Rated value	kA kA kA	25 16 8
switch chort circuit Operational short-circuit current breaking capacity (Ics) • at 240 V / Rated value • at 415 V / Rated value • at 440 V / Rated value • at 500 V / Rated value • at 690 V / Rated value	kA kA kA	25 16 8
switch chort circuit Operational short-circuit current breaking capacity (Ics) • at 240 V / Rated value • at 415 V / Rated value • at 440 V / Rated value • at 500 V / Rated value • at 690 V / Rated value • at 690 V / Rated value	kA kA kA kA	25 16 8 5
switch Chort circuit Operational short-circuit current breaking capacity (Ics) • at 240 V / Rated value • at 415 V / Rated value • at 440 V / Rated value • at 500 V / Rated value • at 690 V / Rated value Maximum short-circuit current breaking capacity (Icu) • at 240 V / Rated value	kA kA kA kA	25 16 8 5 36
switch chort circuit Operational short-circuit current breaking capacity (Ics) • at 240 V / Rated value • at 415 V / Rated value • at 440 V / Rated value • at 500 V / Rated value • at 690 V / Rated value • at 690 V / Rated value • at 240 V / Rated value • at 240 V / Rated value	kA kA kA kA kA	25 16 8 5 36 25

EHC		EG-Konf.		GL			
General Product Approval	EMC other	Declaration Conformity			oping roval	other	
acc. to DIN EN		_			Q		
<ul> <li>acc. to DIN EN</li> </ul>					Q		
Reference code							
Certificates							
<ul> <li>during storage / maximum</li> </ul>		°C 80		80			
• during storage			°C		-40		
<ul> <li>during operation / maximum</li> </ul>		°C		70			
<ul> <li>during operatio</li> </ul>	• during operation / minimum		°C		-25		
Ambient temperature	•						
Environmental cond	itions						
Mounting type					fixed mounti	ng	
Depth			mm		70		
Width			mm		101.6		
Mechanical Design Height			mm		130		
• for main curren					Box terminal		
Design of the electric					T X (1.3 - 70 mm)		
Type of connectable conductor cross-section • of the round conductor terminal / stranded				1 x (1.5 - 70 mm²)			
	• for main current circuit				Front terminal		
Arrangement of elect					<b>-</b>		
Connections			_				
• at 690 V / Rate	d value		kA		7.5		
• at 415 V / Rate	d value		kA		52.5		

### Further information

Information- and Downloadcenter (Catalogs, Brochures,...) http://www.siemens.com/lowvoltage/catalogs

Industry Mall (Online ordering system)

https://eb.automation.siemens.com/mall/en/WW/Catalog/Product/3VA10253ED460AA0

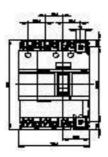
Service&Support (Manuals, Certificates, Characteristics, FAQs,...) http://support.automation.siemens.com/WW/view/en/3VA10253ED460AA0/all

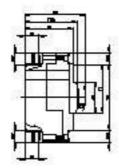
Image database (product images, 2D dimension drawings, 3D models, device circuit diagrams, ...) http://www.automation.siemens.com/bilddb/cax\_en.aspx?mlfb=3VA10253ED460AA0

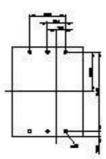
# CAx-Online-Generator

http://www.siemens.com/cax

Tender specifications http://ausschreibungstexte.siemens.com/tiplv







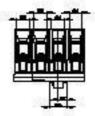


Figure similar

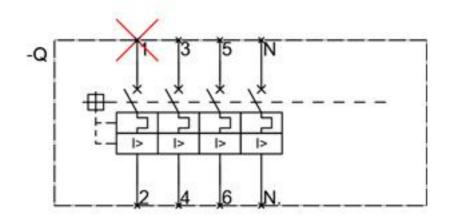


Figure similar

last modified:

21.10.2014