SIEMENS

Datasheet

3VA1025-2ED42-0AA0



CIRCUIT BREAKER 3VA1 IEC FRAME 100 BREAKING CAPACITY CLASS B ICU=16KA @ 415 V 4-POLE, LINE PROTECTION TM210, FTFM, IN=25A OVERLOAD PROTECTION IR=25A FIXED SHORT CIRCUIT PROTECTION II=10 X IN NEUTRAL UNPROTECTED BUSBAR CONNECTION

Figure similar

| Model | | |
|---|---|-----------------------------|
| product brand name | | SENTRON |
| Product designation | - | Molded case circuit breaker |
| Design of the product | | Line protection |
| Product variations | | General Applications |
| Ground fault monitoring version | | Without |
| Design of the auxiliary release | | Without auxiliary release |
| Design of the auxiliary switch | - | Without |
| Design of the operating mechanism | | toggle handle |
| Type of the driving mechanism / motor drive | - | No |
| Design of the overcurrent release | | TM210 |
| General technical data | | · · |
| Number of poles | | 4 |
| Trip class / of the L-trip / with I2t characteristic / initial value | | 1 |
| Trip class / of the L-trip / with I2t characteristic / Full- scale value | | 1 |
| Electrical endurance (switching cycles) | | |
| • at AC-1 / at 380/415 V / at 50/60 Hz | | 8 000 |
| circuit-breaker / Design | - | 3VA |
| Mechanical service life (switching cycles) / typical | | 15 000 |
| Voltage | | |
| Insulation voltage | | |
| Rated value | V | 800 |
| | | |

| Protection class | | |
|--|---|-------------------|
| Protective function of the overcurrent release | | LI |
| Quitaking equality | _ | |
| Switching capacity Switching capacity class of the circuit breaker | _ | В |
| | | 5 |
| Dissipation | | |
| Active power loss | | |
| • maximum | W | 8.5 |
| Electricity | | |
| Operating current / at 45 °C / Rated value | А | 25 |
| Continuous current / Rated value / maximum | А | 100 |
| Continuous current | | |
| Rated value | А | 25 |
| Adjustable response value current | | |
| of the current-dependent overload release / | А | 1 |
| Full-scale value | | |
| of the instantaneous short-circuit release / initial | А | 10 |
| value | | |
| Net weight | g | 1 200 |
| Main circuit | | |
| Operating voltage | | |
| with AC / at 50/60 Hz / Rated value | V | 690 |
| for DC / Rated value | V | 600 |
| Operating current | - | |
| • at 40 °C / Rated value | А | 25 |
| • at 50 °C / Rated value | А | 25 |
| ● at 55 °C / Rated value | А | 24 |
| ● at 60 °C / Rated value | А | 24 |
| ● at 65 °C / Rated value | А | 23 |
| ● at 70 °C / Rated value | А | 23 |
| Auxiliary circuit | | |
| Number of CO contacts | | |
| • for auxiliary contacts | | 0 |
| Suitability | | |
| Suitability for use | | system protection |
| | | |
| Adjustable parameters | | |
| Adjustable response value current | ٥ | 10 |
| • of I-trip / Full-scale value | A | 10 |
| for N-conductor protection / initial value | A | 0 |
| for N-conductor protection / Full-scale value | A | 0 |

| Adjustable response value current / of the current- | А | 1 |
|--|----------------------------|-------------------------------|
| dependent overload release / initial value | | |
| ppearance | | |
| Product details | | |
| Product component | | |
| Trip indicator | | No |
| • display | | No |
| Voltage trigger | | No |
| undervoltage release | | No |
| undervoltage release with leading contact | | No |
| Product property | - | |
| for neutral conductors / | | No |
| upgradeable/retrofittable / Short-circuit and | | |
| overload proof | | |
| Product expansion | | |
| optional | | |
| — motor drive | | No |
| Product function | | |
| Product function | | |
| Intrinsic device protection | | Yes |
| communication function | | No |
| Phase failure detection | | No |
| other measurement function | | No |
| ccessories | | |
| Manufacturer article number / of the supplied basic | | 3VA1025-2ED42-0AA0 |
| | | |
| switch | | |
| hort circuit | _ | |
| | | |
| hort circuit Operational short-circuit current breaking capacity | kA | 25 |
| Short circuit Operational short-circuit current breaking capacity (Ics) | kA kA | 25 16 |
| Chort circuit Operational short-circuit current breaking capacity (Ics) • at 240 V / Rated value | | |
| Chort circuit Operational short-circuit current breaking capacity (Ics) • at 240 V / Rated value • at 415 V / Rated value | kA | 16 |
| Chort circuit Operational short-circuit current breaking capacity (Ics) • at 240 V / Rated value • at 415 V / Rated value • at 440 V / Rated value | kA kA | 16 8 |
| Chort circuit Operational short-circuit current breaking capacity (Ics) • at 240 V / Rated value • at 415 V / Rated value • at 440 V / Rated value • at 500 V / Rated value | kA kA kA | 16 8 5 |
| Chort circuit Operational short-circuit current breaking capacity (Ics) • at 240 V / Rated value • at 415 V / Rated value • at 440 V / Rated value • at 500 V / Rated value • at 690 V / Rated value | kA kA kA | 16 8 5 |
| Chort circuit Operational short-circuit current breaking capacity (Ics) • at 240 V / Rated value • at 415 V / Rated value • at 440 V / Rated value • at 500 V / Rated value • at 690 V / Rated value • at 690 V / Rated value | kA kA kA kA | 16 8 5 5 |
| Chort circuit Operational short-circuit current breaking capacity (Ics) • at 240 V / Rated value • at 415 V / Rated value • at 440 V / Rated value • at 500 V / Rated value • at 690 V / Rated value Maximum short-circuit current breaking capacity (Icu) • at 240 V / Rated value | kA kA kA kA | 16 8 5 5 25 |
| Chort circuit Operational short-circuit current breaking capacity (Ics) • at 240 V / Rated value • at 415 V / Rated value • at 440 V / Rated value • at 500 V / Rated value • at 500 V / Rated value • at 690 V / Rated value • at 690 V / Rated value • at 240 V / Rated value • at 240 V / Rated value • at 240 V / Rated value • at 415 V / Rated value | kA kA kA kA kA | 16 8 5 5 25 16 |

| • at 240 V / Rated value | | kA | | 52.5 | | |
|---|-------|----|--------------|-----------------------|----------------------|-------|
| ● at 415 V / Rated value | | kA | | 32 | | |
| • at 690 V / Rated value | | kA | | 7.5 | | |
| Connections | | | | | | |
| Arrangement of electrical connectors | | | | | | |
| for main current circuit | | | | Front termin | al | |
| Type of connectable conductor cross-secti | on | | | | | |
| for flat-bar terminal connection / mini | mum | | | 12 x 0 | | |
| for flat-bar terminal connection / max | imum | | | 17 x 6.5 | | |
| Design of the electrical connection | | | | | | |
| for main current circuit | | | Lug terminal | | | |
| Mechanical Design | | | | | | |
| Height | | mm | | 130 | | |
| Width | | mm | | 101.6 | | |
| Depth | | mm | | 70 | | |
| Mounting type | | | | fixed mounti | ng | |
| Environmental conditions | | _ | | | | |
| Ambient temperature | | | | | | |
| during operation / minimum | | °C | | -25 | | |
| during operation / maximum | | °C | | 70 | | |
| during storage / minimum | | °C | | -40 | | |
| during storage / maximum | | °C | | 80 | | |
| Certificates | | | | | | |
| Reference code | | | | | | |
| • acc. to DIN EN 61346-2 | | | | Q | | |
| • acc. to DIN EN 81346-2 | | | | Q | | |
| General Product Approval | EMC | | | aration of formity | Shipping Approval | other |
| ГПГ | other | | | - | | other |
| | | | | E | GL | |
| | | | EG-K | onf. | GL | |
| | | | | | | |
| | | | | | | |

Information- and Downloadcenter (Catalogs, Brochures,...) http://www.siemens.com/lowvoltage/catalogs

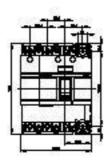
Industry Mall (Online ordering system) https://eb.automation.siemens.com/mall/en/WW/Catalog/Product/3VA10252ED420AA0

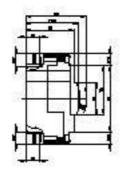
Service&Support (Manuals, Certificates, Characteristics, FAQs,...) http://support.automation.siemens.com/WW/view/en/3VA10252ED420AA0/all

Image database (product images, 2D dimension drawings, 3D models, device circuit diagrams, ...) http://www.automation.siemens.com/bilddb/cax_en.aspx?mlfb=3VA10252ED420AA0

nup.//www.siemens.com/

Tender specifications http://ausschreibungstexte.siemens.com/tiplv





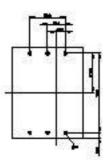




Figure similar

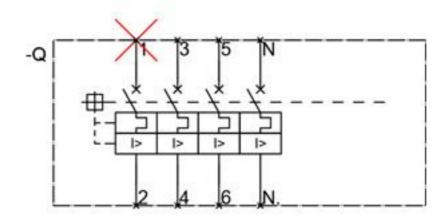


Figure similar

last modified:

21.10.2014