## **SIEMENS**

## Datasheet

## 3VA1116-6FF42-0AA0



CIRCUIT BREAKER 3VA1 IEC FRAME 160 BREAKING CAPACITY CLASS H ICU=70KA @ 415 V 4-POLE, LINE PROTECTION TM240, ATAM, IN=160A OVERLOAD PROTECTION IR=112A ...160A SHORT CIRCUIT PROTECTION II=5...10 X IN NEUTRAL PROTECTION 50% BUSBAR CONNECTION

Figure similar

Model		
product brand name		SENTRON
Product designation		Molded case circuit breaker
Design of the product		Line protection
Product variations		General Applications
Ground fault monitoring version		Without
Design of the auxiliary release		Without auxiliary release
Design of the auxiliary switch		Without
Design of the operating mechanism		toggle handle
Type of the driving mechanism / motor drive		No
Design of the overcurrent release		TM240
General technical data		
Number of poles		4
Trip class / of the L-trip / with I2t characteristic / initial value		1
Trip class / of the L-trip / with I2t characteristic / Full- scale value	_	1
Electrical endurance (switching cycles)	-	
• at AC-1 / at 380/415 V / at 50/60 Hz		8 000
circuit-breaker / Design		3VA
Mechanical service life (switching cycles) / typical		15 000
Voltage		
Insulation voltage		
Rated value	V	800

Protection class		
Protective function of the overcurrent release		LI
Switching capacity	_	
Switching capacity class of the circuit breaker		Н
Dissipation		
Active power loss		
• maximum	W	38
Electricity		
Operating current / at 45 °C / Rated value	А	160
Continuous current / Rated value / maximum	А	160
Continuous current		
<ul> <li>Rated value</li> </ul>	А	160
Adjustable response value current		
<ul> <li>of the current-dependent overload release /</li> </ul>	А	1
Full-scale value		
<ul> <li>of the instantaneous short-circuit release / initial</li> </ul>	А	5
value		
Net weight	g	1 200
Main circuit		
Operating voltage		
<ul> <li>with AC / at 50/60 Hz / Rated value</li> </ul>	V	690
<ul> <li>for DC / Rated value</li> </ul>	V	600
Operating current		
• at 40 °C / Rated value	А	160
• at 50 °C / Rated value	А	160
• at 55 °C / Rated value	А	158
● at 60 °C / Rated value	А	155
● at 65 °C / Rated value	А	153
• at 70 °C / Rated value	А	150
Auxiliary circuit		
Number of CO contacts		
• for auxiliary contacts		0
Suitability		
Suitability for use		system protection
Adjustable parameters		
Adjustable response value current	•	10
• of I-trip / Full-scale value	A	10
<ul> <li>for N-conductor protection / initial value</li> </ul>	A	50
<ul> <li>for N-conductor protection / Full-scale value</li> </ul>	A	50

Adjustable response value current / of the current-	А	0.7
dependent overload release / initial value		
Appearance		
Product details		
Product component		
Trip indicator		No
• display		No
Voltage trigger		No
<ul> <li>undervoltage release</li> </ul>		No
<ul> <li>undervoltage release with leading contact</li> </ul>		No
Product property	-	
<ul> <li>for neutral conductors /</li> </ul>		No
upgradeable/retrofittable / Short-circuit and		
overload proof	-	
Product expansion		
• optional		<i></i>
— motor drive		Yes
Product function		
Product function		
<ul> <li>Intrinsic device protection</li> </ul>		Yes
<ul> <li>communication function</li> </ul>		No
Phase failure detection		No
<ul> <li>other measurement function</li> </ul>		No
Accessories		
Manufacturer article number / of the supplied basic		3VA1116-6FF42-0AA0
switch		
Short circuit		
Operational short-circuit current breaking capacity		
	4.0	100
at 240 V / Rated value	kA	100
at 415 V / Rated value	kA	70
at 440 V / Rated value	kA	36
at 500 V / Rated value	kA	15
• at 690 V / Rated value	kA	5
Maximum short-circuit current breaking capacity (Icu)	1.0	100
at 240 V / Rated value	kA	100
• at 415 V / Rated value	kA	70
<ul> <li>at 440 V / Rated value</li> </ul>	kA	36
		20
<ul> <li>at 500 V / Rated value</li> <li>at 690 V / Rated value</li> </ul>	kA kA	20 10

• at 240 V / Rated value	kA	220		
• at 415 V / Rated value	kA	154		
● at 690 V / Rated value	kA	17		
Connections				
Arrangement of electrical connectors				
<ul> <li>for main current circuit</li> </ul>		Front terminal		
Type of connectable conductor cross-section				
<ul> <li>for flat-bar terminal connection / minimum</li> </ul>		12 x 0		
<ul> <li>for flat-bar terminal connection / maximum</li> </ul>		17 x 6.5		
Design of the electrical connection				
• for main current circuit		Lug terminal		
lechanical Design				
Height	mm	130		
Width	mm	101.6		
Depth	mm	70		
Mounting type		fixed mounting	9	
Invironmental conditions				
Ambient temperature				
<ul> <li>during operation / minimum</li> </ul>	°C	-25		
<ul> <li>during operation / maximum</li> </ul>	°C	70		
<ul> <li>during storage / minimum</li> </ul>	°C	-40		
<ul> <li>during storage / maximum</li> </ul>	°C	80		
Certificates				
Reference code				
• acc. to DIN EN 61346-2		Q		
• acc. to DIN EN 81346-2		Q		
General Product Approval EMC		claration of	Shipping Approval	other
	ther			other
		E	GL	

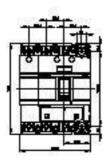
Information- and Downloadcenter (Catalogs, Brochures,...) http://www.siemens.com/lowvoltage/catalogs

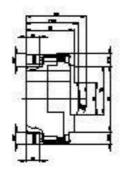
Industry Mall (Online ordering system) https://eb.automation.siemens.com/mall/en/WW/Catalog/Product/3VA11166FF420AA0

Service&Support (Manuals, Certificates, Characteristics, FAQs,...) http://support.automation.siemens.com/WW/view/en/3VA11166FF420AA0/all

Image database (product images, 2D dimension drawings, 3D models, device circuit diagrams, ...) http://www.automation.siemens.com/bilddb/cax\_en.aspx?mlfb=3VA11166FF420AA0

Tender specifications http://ausschreibungstexte.siemens.com/tiplv





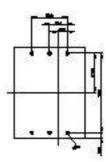




Figure similar



Figure similar

last modified:

21.10.2014