# **SIEMENS**

### Datasheet

### 3VA1120-3ED32-0AA0



CIRCUIT BREAKER 3VA1 IEC FRAME 160 BREAKING CAPACITY CLASS N ICU=25KA @ 415 V 3-POLE, LINE PROTECTION TM210, FTFM, IN=20A OVERLOAD PROTECTION IR=20A FIXED SHORT CIRCUIT PROTECTION II=10 X IN BUSBAR CONNECTION

Figure similar

Model				
product brand name		SENTRON		
Product designation		Molded case circuit breaker		
Design of the product	-	Line protection		
Product variations	-	General Applications		
Ground fault monitoring version	_	Without		
Design of the auxiliary release		Without auxiliary release		
Design of the auxiliary switch		Without		
Design of the operating mechanism		toggle handle		
Type of the driving mechanism / motor drive		No		
Design of the overcurrent release	_	TM210		
General technical data				
Number of poles		3		
Trip class / of the L-trip / with I2t characteristic / initial value		1		
Trip class / of the L-trip / with I2t characteristic / Full- scale value	-	1		
Electrical endurance (switching cycles)	-			
• at AC-1 / at 380/415 V / at 50/60 Hz		8 000		
circuit-breaker / Design		3VA		
Mechanical service life (switching cycles) / typical		15 000		
/oltage				
Insulation voltage				
Rated value	V	800		

Protection class		
Protective function of the overcurrent release		LI
Quitching consoits	_	
Switching capacity Switching capacity class of the circuit breaker		N
Dissipation		
Active power loss		
• maximum	W	12
Electricity		
Operating current / at 45 °C / Rated value	А	20
Continuous current / Rated value / maximum	А	160
Continuous current		
<ul> <li>Rated value</li> </ul>	А	20
Adjustable response value current	-	
• of the current-dependent overload release /	А	1
Full-scale value		
<ul> <li>of the instantaneous short-circuit release / initial</li> </ul>	А	10
value		
Net weight	g	900
Main circuit		
Operating voltage		
<ul> <li>with AC / at 50/60 Hz / Rated value</li> </ul>	V	690
<ul> <li>for DC / Rated value</li> </ul>	V	500
Operating current	-	
• at 40 °C / Rated value	А	20
• at 50 °C / Rated value	А	20
● at 55 °C / Rated value	А	20
● at 60 °C / Rated value	А	19
● at 65 °C / Rated value	А	19
• at 70 °C / Rated value	А	19
Auxiliary circuit		
Number of CO contacts		
for auxiliary contacts		0
- -		
Suitability		system protection
Suitability for use		
Adjustable parameters		
Adjustable response value current		
• of I-trip / Full-scale value	A	10
<ul> <li>for N-conductor protection / initial value</li> </ul>	A	0
<ul> <li>for N-conductor protection / Full-scale value</li> </ul>	А	0

Adjustable response value current / of the current-	А	1
dependent overload release / initial value		
ppearance		
Product details		
Product component		
Trip indicator		No
• display		No
Voltage trigger		No
<ul> <li>undervoltage release</li> </ul>		No
<ul> <li>undervoltage release with leading contact</li> </ul>		No
Product property	_	
<ul> <li>for neutral conductors /</li> </ul>		No
upgradeable/retrofittable / Short-circuit and		
overload proof	_	
Product expansion		
• optional		
— motor drive		Yes
Product function		
Product function		
<ul> <li>Intrinsic device protection</li> </ul>		Yes
<ul> <li>communication function</li> </ul>		No
Phase failure detection		No
<ul> <li>other measurement function</li> </ul>		No
ccessories		
Manufacturer article number / of the supplied basic		3VA1120-3ED32-0AA0
switch		
Short circuit		
Operational short-circuit current breaking capacity		
<ul> <li>(Ics)</li> <li>at 240 V / Rated value</li> </ul>	kA	36
	kA	25
• at 415 V / Rated value		
<ul> <li>at 440 V / Rated value</li> </ul>	kA kA	16
	kA	8
• at 500 V / Rated value		F
• at 690 V / Rated value	kA	5
• at 690 V / Rated value Maximum short-circuit current breaking capacity (Icu)	kA	
<ul> <li>at 690 V / Rated value</li> <li>Maximum short-circuit current breaking capacity (Icu)</li> <li>at 240 V / Rated value</li> </ul>	kA kA	36
<ul> <li>at 690 V / Rated value</li> <li>Maximum short-circuit current breaking capacity (Icu)</li> <li>at 240 V / Rated value</li> <li>at 415 V / Rated value</li> </ul>	kA kA kA	36 25
<ul> <li>at 690 V / Rated value</li> <li>Maximum short-circuit current breaking capacity (Icu)</li> <li>at 240 V / Rated value</li> <li>at 415 V / Rated value</li> <li>at 440 V / Rated value</li> </ul>	kA kA kA kA	36 25 16
<ul> <li>at 690 V / Rated value</li> <li>Maximum short-circuit current breaking capacity (Icu)</li> <li>at 240 V / Rated value</li> <li>at 415 V / Rated value</li> </ul>	kA kA kA	36 25

• at 240 V / Rated value	kA	75.6		
• at 415 V / Rated value	kA	52.5		
• at 690 V / Rated value	kA	7.5		
Connections		_		
Arrangement of electrical connectors				
<ul> <li>for main current circuit</li> </ul>		Front termin	al	
Type of connectable conductor cross-section				
<ul> <li>for flat-bar terminal connection / minimum</li> </ul>		12 x 0		
<ul> <li>for flat-bar terminal connection / maximum</li> </ul>		17 x 6.5		
Design of the electrical connection				
• for main current circuit		Lug terminal		
lechanical Design				
Height	mm	130		
Width	mm	76.2		
Depth	mm	70		
Mounting type		fixed mounting		
Environmental conditions				
Ambient temperature				
<ul> <li>during operation / minimum</li> </ul>	°C	-25		
<ul> <li>during operation / maximum</li> </ul>	°C	70		
<ul> <li>during storage / minimum</li> </ul>	°C	-40		
• during storage / maximum	°C	80		
Certificates				
Reference code				
• acc. to DIN EN 61346-2		Q		
• acc. to DIN EN 81346-2		Q		
General Product Approval EMC		eclaration of onformity	Shipping Approval	other
	ther			other
		t	GL	
		G-Konf.		

Information- and Downloadcenter (Catalogs, Brochures,...) http://www.siemens.com/lowvoltage/catalogs

Industry Mall (Online ordering system) https://eb.automation.siemens.com/mall/en/WW/Catalog/Product/3VA11203ED320AA0

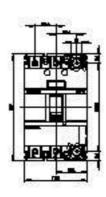
Service&Support (Manuals, Certificates, Characteristics, FAQs,...) http://support.automation.siemens.com/WW/view/en/3VA11203ED320AA0/all

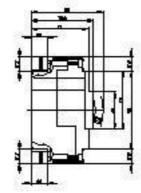
Image database (product images, 2D dimension drawings, 3D models, device circuit diagrams, ...) http://www.automation.siemens.com/bilddb/cax\_en.aspx?mlfb=3VA11203ED320AA0

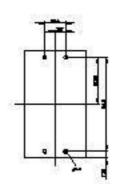
## CAx-Online-Generator

http://www.siemens.com/cax

Tender specifications http://ausschreibungstexte.siemens.com/tiplv







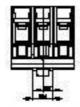


Figure similar

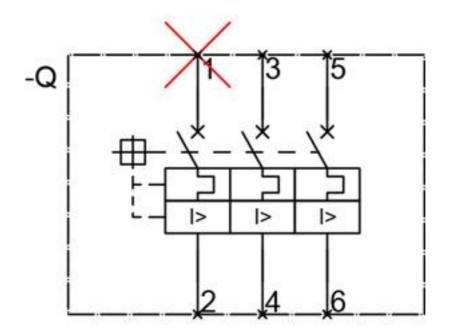


Figure similar

last modified:

21.10.2014