SIEMENS

Datasheet

3VA1140-3EF42-0AA0



CIRCUIT BREAKER 3VA1 IEC FRAME 160 BREAKING CAPACITY CLASS N ICU=25KA @ 415 V 4-POLE, LINE PROTECTION TM240, ATAM, IN=40A OVERLOAD PROTECTION IR=28A ...40A SHORT CIRCUIT PROTECTION II=5...10 X IN NEUTRAL UNPROTECTED BUSBAR CONNECTION

Figure similar

| Model | | | | |
|---|---|-----------------------------|--|--|
| product brand name | | SENTRON | | |
| Product designation | - | Molded case circuit breaker | | |
| Design of the product | - | Line protection | | |
| Product variations | _ | General Applications | | |
| Ground fault monitoring version | | Without | | |
| Design of the auxiliary release | | Without auxiliary release | | |
| Design of the auxiliary switch | | Without | | |
| Design of the operating mechanism | | toggle handle | | |
| Type of the driving mechanism / motor drive | | No | | |
| Design of the overcurrent release | | TM240 | | |
| General technical data | _ | | | |
| Number of poles | | 4 | | |
| Trip class / of the L-trip / with I2t characteristic / initial value | | 1 | | |
| Trip class / of the L-trip / with I2t characteristic / Full- scale value | _ | 1 | | |
| Electrical endurance (switching cycles) | - | | | |
| • at AC-1 / at 380/415 V / at 50/60 Hz | | 8 000 | | |
| circuit-breaker / Design | | 3VA | | |
| Mechanical service life (switching cycles) / typical | | 15 000 | | |
| /oltage | | | | |
| Insulation voltage | | | | |
| Rated value | V | 800 | | |

| Protection class | | |
|--|----|-------------------|
| Protective function of the overcurrent release | | LI |
| Switching capacity | | |
| Switching capacity class of the circuit breaker | | N |
| | _ | |
| Dissipation | _ | |
| Active power loss | W | 10.8 |
| • maximum | VV | 10.0 |
| Electricity | | |
| Operating current / at 45 °C / Rated value | A | 40 |
| Continuous current / Rated value / maximum | А | 160 |
| Continuous current | | |
| Rated value | А | 40 |
| Adjustable response value current | | |
| of the current-dependent overload release / | А | 1 |
| Full-scale value | | |
| of the instantaneous short-circuit release / initial | А | 5 |
| value | | |
| Net weight | g | 1 200 |
| Main circuit | | |
| Operating voltage | | |
| with AC / at 50/60 Hz / Rated value | V | 690 |
| for DC / Rated value | V | 600 |
| Operating current | | |
| • at 40 °C / Rated value | А | 40 |
| • at 50 °C / Rated value | А | 40 |
| • at 55 °C / Rated value | А | 39 |
| ● at 60 °C / Rated value | А | 39 |
| ● at 65 °C / Rated value | А | 38 |
| ● at 70 °C / Rated value | А | 37 |
| Auxiliary circuit | _ | |
| Number of CO contacts | _ | |
| • for auxiliary contacts | | 0 |
| - | | |
| Suitability | | aveter protection |
| Suitability for use | | system protection |
| Adjustable parameters | | |
| Adjustable response value current | | |
| of I-trip / Full-scale value | А | 10 |
| for N-conductor protection / initial value | А | 0 |
| for N-conductor protection / Full-scale value | А | 0 |

| Adjustable response value current / of the current- | А | 0.7 | | |
|---|----------|--------------------|--|--|
| dependent overload release / initial value | | | | |
| Appearance | | | | |
| Product details | | | | |
| Product component | | | | |
| Trip indicator | | No | | |
| • display | | No | | |
| Voltage trigger | | No | | |
| undervoltage release | | No | | |
| undervoltage release with leading contact | | No | | |
| Product property | | | | |
| for neutral conductors / upgradeable/retrofittable / Short-circuit and overload proof | | No | | |
| Product expansion | | | | |
| • optional | | | | |
| — motor drive | | Yes | | |
| Product function | | | | |
| Product function | | | | |
| Intrinsic device protection | | Yes | | |
| communication function | | No | | |
| Phase failure detection | | No | | |
| other measurement function | | No | | |
| Accessories | | | | |
| Manufacturer article number / of the supplied basic switch | | 3VA1140-3EF42-0AA0 | | |
| Short circuit | | | | |
| Operational short-circuit current breaking capacity | | | | |
| (lcs) | | | | |
| • at 240 V / Rated value | kA | 36 | | |
| • at 415 V / Rated value | kA | 25 | | |
| • at 440 V / Rated value | kA | 16 | | |
| • at 500 V / Rated value | kA | 8 | | |
| • at 690 V / Rated value | kA | 5 | | |
| Maximum short-circuit current breaking capacity (Icu) | | | | |
| at 240 V / Rated value | kA | 36 | | |
| - al 240 V / Maleu Value | | 05 | | |
| at 415 V / Rated value | kA | 25 | | |
| | kA kA | 16 | | |
| • at 415 V / Rated value | | | | |
| at 415 V / Rated value at 440 V / Rated value | kA | 16 | | |

| • at 240 V / Rated value | kA | 75.6 | | | |
|--|------|-------------------------|----------------------|-------|--|
| • at 415 V / Rated value | kA | 52.5 | | | |
| • at 690 V / Rated value | kA | 7.5 | | | |
| Connections | | | | | |
| Arrangement of electrical connectors | | | | | |
| for main current circuit | | Front termin | al | | |
| Type of connectable conductor cross-section | | | | | |
| for flat-bar terminal connection / minimum | | 12 x 0 | | | |
| for flat-bar terminal connection / maximum | | 17 x 6.5 | 17 x 6.5 | | |
| Design of the electrical connection | | | | | |
| • for main current circuit | | Lug terminal | | | |
| lechanical Design | | | | | |
| Height | mm | 130 | | | |
| Width | mm | 101.6 | | | |
| Depth | mm | 70 | | | |
| Mounting type | | fixed mount | ing | | |
| Invironmental conditions | | | | | |
| Ambient temperature | | | | | |
| during operation / minimum | °C | -25 | | | |
| during operation / maximum | °C | 70 | | | |
| during storage / minimum | °C | -40 | | | |
| during storage / maximum | °C | 80 | | | |
| Certificates | | | | | |
| Reference code | | | | | |
| • acc. to DIN EN 61346-2 | | Q | | | |
| • acc. to DIN EN 81346-2 | | Q | | | |
| General Product Approval EMC | | eclaration of onformity | Shipping Approval | other | |
| | ther | | | other | |
| | (| F | GL | | |
| | | | | | |

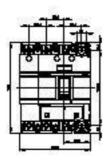
Information- and Downloadcenter (Catalogs, Brochures,...) http://www.siemens.com/lowvoltage/catalogs

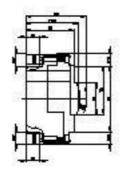
Industry Mall (Online ordering system) https://eb.automation.siemens.com/mall/en/WW/Catalog/Product/3VA11403EF420AA0

Service&Support (Manuals, Certificates, Characteristics, FAQs,...) http://support.automation.siemens.com/WW/view/en/3VA11403EF420AA0/all

Image database (product images, 2D dimension drawings, 3D models, device circuit diagrams, ...) http://www.automation.siemens.com/bilddb/cax_en.aspx?mlfb=3VA11403EF420AA0

Tender specifications http://ausschreibungstexte.siemens.com/tiplv





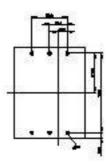




Figure similar

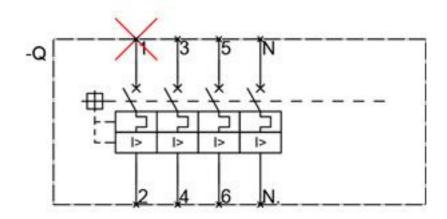


Figure similar

last modified:

21.10.2014