SIEMENS

Datasheet

3VA1150-4EF42-0AA0



CIRCUIT BREAKER 3VA1 IEC FRAME 160 BREAKING CAPACITY CLASS S ICU=36KA @ 415 V 4-POLE, LINE PROTECTION TM240, ATAM, IN=50A OVERLOAD PROTECTION IR=35A ...50A SHORT CIRCUIT PROTECTION II=5...10 X IN NEUTRAL UNPROTECTED BUSBAR CONNECTION

Figure similar

Model				
product brand name		SENTRON		
Product designation	-	Molded case circuit breaker		
Design of the product	-	Line protection		
Product variations	-	General Applications		
Ground fault monitoring version		Without		
Design of the auxiliary release		Without auxiliary release		
Design of the auxiliary switch		Without		
Design of the operating mechanism		toggle handle		
Type of the driving mechanism / motor drive		No		
Design of the overcurrent release	_	TM240		
General technical data				
Number of poles		4		
Trip class / of the L-trip / with I2t characteristic / initial value		1		
Trip class / of the L-trip / with I2t characteristic / Full- scale value		1		
Electrical endurance (switching cycles)	-			
• at AC-1 / at 380/415 V / at 50/60 Hz		8 000		
circuit-breaker / Design		3VA		
Mechanical service life (switching cycles) / typical		15 000		
Voltage				
Insulation voltage				
Rated value	V	800		

Protection class		
Protective function of the overcurrent release		LI
Switching capacity		
Switching capacity class of the circuit breaker		S
Dissipation		
Active power loss	W	14.6
• maximum	vv	14.0
Electricity		
Operating current / at 45 °C / Rated value	А	50
Continuous current / Rated value / maximum	А	160
Continuous current		
Rated value	А	50
Adjustable response value current		
 of the current-dependent overload release / 	А	1
Full-scale value		
• of the instantaneous short-circuit release / initial	A	5
value		
Net weight	g	1 200
Main circuit		
Operating voltage		
 with AC / at 50/60 Hz / Rated value 	V	690
 for DC / Rated value 	V	600
Operating current		
 at 40 °C / Rated value 	А	50
• at 50 °C / Rated value	А	50
• at 55 °C / Rated value	А	49
• at 60 °C / Rated value	А	48
● at 65 °C / Rated value	А	46
• at 70 °C / Rated value	А	45
Auxiliary circuit		
Number of CO contacts		
for auxiliary contacts		0
<u>.</u>		
Suitability		
Suitability for use		system protection
Adjustable parameters		
Adjustable response value current		
	A	10
Adjustable response value current	A A	10 0

Adjustable response value current / of the current- dependent overload release / initial value	А	0.7
Appearance		
Product details	_	
Product component		
Trip indicator		No
● display		No
 Voltage trigger 		No
 undervoltage release 		No
 undervoltage release with leading contact 		No
Product property	-	
 for neutral conductors / upgradeable/retrofittable / Short-circuit and overload proof 		No
Product expansion	-	
• optional		
— motor drive		Yes
Product function		
Product function		
 Intrinsic device protection 		Yes
 communication function 		No
 Phase failure detection 		No
 other measurement function 		No
Accessories		
Manufacturer article number / of the supplied basic switch		3VA1150-4EF42-0AA0
Short circuit	_	
Operational short-circuit current breaking capacity		
(Ics)		
	1.0	
• at 240 V / Rated value	kA	55
 at 240 V / Rated value at 415 V / Rated value 	kA	36
 at 240 V / Rated value at 415 V / Rated value at 440 V / Rated value 	kA kA	36 25
 at 240 V / Rated value at 415 V / Rated value at 440 V / Rated value at 500 V / Rated value 	kA kA kA	36 25 15
 at 240 V / Rated value at 415 V / Rated value at 440 V / Rated value at 500 V / Rated value at 690 V / Rated value 	kA kA	36 25
 at 240 V / Rated value at 415 V / Rated value at 440 V / Rated value at 500 V / Rated value at 690 V / Rated value Maximum short-circuit current breaking capacity (Icu)	kA kA kA kA	36 25 15 5
 at 240 V / Rated value at 415 V / Rated value at 440 V / Rated value at 500 V / Rated value at 690 V / Rated value 	kA kA kA kA kA	36 25 15 5 55
 at 240 V / Rated value at 415 V / Rated value at 440 V / Rated value at 500 V / Rated value at 690 V / Rated value Maximum short-circuit current breaking capacity (Icu)	kA kA kA kA	36 25 15 5
 at 240 V / Rated value at 415 V / Rated value at 440 V / Rated value at 500 V / Rated value at 690 V / Rated value Maximum short-circuit current breaking capacity (Icu) at 240 V / Rated value 	kA kA kA kA kA	36 25 15 5 55
 at 240 V / Rated value at 415 V / Rated value at 440 V / Rated value at 500 V / Rated value at 690 V / Rated value Maximum short-circuit current breaking capacity (Icu) at 240 V / Rated value at 415 V / Rated value 	kA kA kA kA kA	36 25 15 5 55 36

• at 240 V / Rated value	kA	121			
• at 415 V / Rated value	kA	75.6			
• at 690 V / Rated value	kA	7.5			
Connections					
Arrangement of electrical connectors					
 for main current circuit 		Front termin	nal		
Type of connectable conductor cross-section					
 for flat-bar terminal connection / minimum 		12 x 0			
 for flat-bar terminal connection / maximum 		17 x 6.5			
Design of the electrical connection					
• for main current circuit		Lug terminal			
lechanical Design					
Height	mm	130			
Width	mm	101.6			
Depth	mm	70			
Mounting type		fixed mount	fixed mounting		
Environmental conditions					
Ambient temperature					
 during operation / minimum 	°C	-25			
 during operation / maximum 	°C	70			
 during storage / minimum 	°C	-40			
• during storage / maximum	°C	80			
Certificates					
Reference code					
• acc. to DIN EN 61346-2		Q			
• acc. to DIN EN 81346-2		Q			
General Product Approval EMC		eclaration of onformity	Shipping Approval	other	
	her			other	
		t	GL		

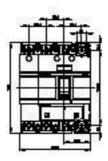
Information- and Downloadcenter (Catalogs, Brochures,...) http://www.siemens.com/lowvoltage/catalogs

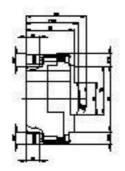
Industry Mall (Online ordering system) https://eb.automation.siemens.com/mall/en/WW/Catalog/Product/3VA11504EF420AA0

Service&Support (Manuals, Certificates, Characteristics, FAQs,...) http://support.automation.siemens.com/WW/view/en/3VA11504EF420AA0/all

Image database (product images, 2D dimension drawings, 3D models, device circuit diagrams, ...) http://www.automation.siemens.com/bilddb/cax_en.aspx?mlfb=3VA11504EF420AA0

Tender specifications http://ausschreibungstexte.siemens.com/tiplv





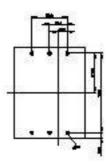




Figure similar

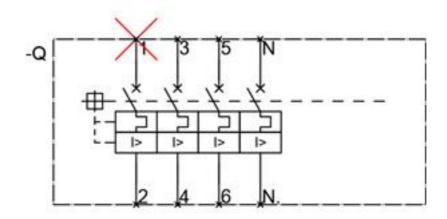


Figure similar

last modified:

21.10.2014