# SIEMENS

# **Product data sheet**

## 3KD3632-0NE10-0



SWITCH-DISCONNECTOR 200A, FRAME SIZE 3, 3-POLE FRONT OPERATING LEFT COMPLETE ASSEMBLY WITH DIRECT HANDLE GREY FLAT TERMINAL INCL. PHASE BARRIERS

Similar to image

General technical details:				
product brand name		SENTRON		
Product designation		Switching device		
Design of the product		3KD Switch Disconnectors		
Size of switch disconnector		2		
Number of poles	_	3		
Continuous current				
rated value	А	200		
• at 40 °C / rated value	А	200		
• at 45 °C / rated value	А	200		
• at 50 °C / rated value	А	200		
• at 55 °C / rated value	А	200		
• at 60 °C / rated value	А	200		
• at 65 °C / rated value	А	200		
• at 70 °C / rated value	А	200		
• at DC / rated value	А	160		
Operating current				
• at AC-21 A				
• at 400 V / maximum	А	200		

• at 500 V / maximum	А	200
• at 690 V / maximum	А	200
• at AC-22 A		
• at 400 V / at 50/60 Hz / rated value / maximum	А	200
• at 500 V / at 50/60 Hz / rated value / maximum	А	200
• at 690 V / at 50/60 Hz / rated value / maximum	А	200
• at AC-23 A		
• at 400 V / at 50/60 Hz / rated value / maximum	А	160
• at 500 V / at 50/60 Hz / rated value / maximum	А	160
• at 690 V / at 50/60 Hz / rated value / maximum	А	125
• at DC-21 A		
• at 220 V / maximum / note		160 / 2
• at 440 V / rated value / maximum / note		160 / 3
• at DC-22 A		
• at 220 V / rated value / maximum / note		160 / 2
• at 440 V / rated value / maximum / note		160 / 3
• at DC-23 A		
• at 220 V / rated value / maximum / note		160 / 2
• at 440 V / rated value / maximum / note		160 / 3
Operational voltage		
• at 50/60 Hz / for AC / rated value	V	690
• with 3 current paths in series / with DC / rated value	V	440
Insulation voltage / rated value	V	1,000
Impulse voltage resistance / rated value	kV	8
Overvoltage class		Ш
Operating power / at AC-23 A		
• at 400 V / at 50/60 Hz / rated value	kW	90
• at 500 V / at 50/60 Hz / rated value	kW	110
• at 690 V / at 50/60 Hz / rated value	kW	110
I2t value / with closed switch		
<ul> <li>for combination switch + fuse</li> </ul>		
• at 400 V / maximum	A²-s	210,500
• at 500 V / maximum	A²-s	210,500
• at 690 V		
<ul> <li>for combination switch +gG fuse / maximum</li> </ul>	A²⋅s	226,000
Let-through current / with closed switch		
<ul> <li>for combination switch + fuse</li> </ul>		
• at 400 V / maximum permissible	А	18,000
• at 500 V / maximum permissible	А	18,000
• at 690 V		

with combination switch +aM fuse / maximum permissible	А	19.000
Short-time current resistance (Icw) / limited to 1 s / rated value	kA	4
Making capacity short-circuit current (Icm) / for switch	kA	12
disconnector / without fuse link / rated value / minimum	101	12
Conditional short-circuit current / with line-side fuse protection		
• at 500 V / by gG fuse / rated value	kA	50
• at 690 V / by gG fuse / rated value	kA	50
Active power loss / with conventional rated thermal current / per pole	W	10
Product equipment / interlock		Yes
Type of the driving mechanism / motor drive		No
Product extension / optional / motor drive		No
Design of the electrical connection / for main current circuit		flat connector
Type of connectable conductor cross-sections		
<ul> <li>for copper conductor / stranded / with lug</li> </ul>		
according to DIN 46234		1x 95 mm²
• for copper busbar		1x (20x3 mm²)
Number of connected NC contacts / for auxiliary contacts		0
Number of connected NO contacts / for auxiliary contacts		0
Number of connected changeover contacts / for auxiliary contacts		0
Product extension / auxiliary switch		Yes
Number of NC contacts / for auxiliary contacts		0
Number of NO contacts / for auxiliary contacts		0
Number of changeover contacts / for auxiliary contacts		4
Acceptability for application / switch disconnector		Yes
Acceptability for application		
emergency stop switch		No
• main switch		Yes
safety cut-out switch		Yes
maintenance/repair switch		Yes
Design of the operating mechanism		manual operating mechanism
Mounting type		Floor mounting and snap-on mounting to 35 mm standard mounting rail
Mounting type / rail mounting		Yes
Mounting type / front mounting with 4-hole attachment		No
Mounting type / front mounting with central attachment		No
Type from device		fixed mounting
mounting position		any
Position / of switch operating mechanism		at the left end
Design of handle		direct handle, grey

Width	mm	121
Height	mm	168
Depth	mm	97
Protection class IP		IP00
• on the front		IP00
with closed switch / with cover or cable lug cover		IP20
Ambient temperature		
during operating	°C	-25 +70
during storage	°C	-50 +80
Degree of pollution		3
Mechanical operating cycles as operating time / typical		15,000
Electrical endurance (switching cycles)		
• at AC-23 A / at 690 V / at 50/60 Hz		1,500
• at DC-23 A		
• at 220 V		1,000
• at 440 V		1,000
Design of display		
<ul> <li>for switch position indicator manual operation</li> </ul>		ON-OFF-TEST
Net weight	g	850
Reference code / according to DIN EN 61346-2		Q
Item designation / according to DIN EN 81346-2		Q

## Certificates/approvals:

General Product Approval Declaration of Conformity





## Further information:

Information- and Downloadcenter (Catalogs, Brochures,...) http://www.siemens.com/lowvoltage/catalogs

### Industry Mall (Online ordering system)

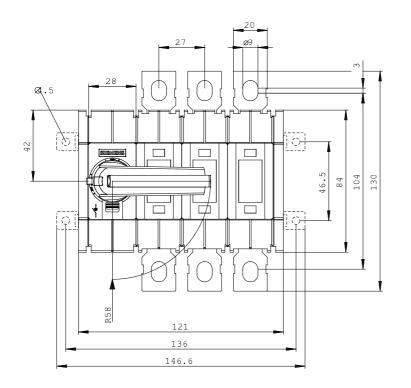
https://eb.automation.siemens.com/mall/en/WW/Catalog/Product/3KD3632-0NE10-0

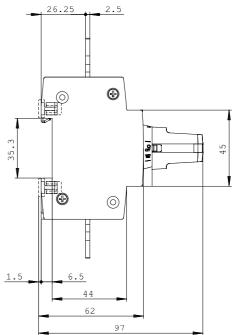
#### Service&Support (Manuals, Certificates, Characteristics, FAQs,...) http://support.automation.siemens.com/WW/view/en/3KD3632-0NE10-0/all

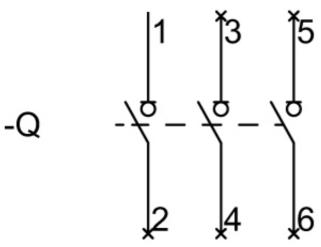
Image database (product images, 2D dimension drawings, 3D models, device circuit diagrams, ...) http://www.automation.siemens.com/bilddb/cax\_en.aspx?mlfb=3KD3632-0NE10-0

#### **CAx-Online-Generator**

http://www.siemens.com/cax







last change:

Apr 21, 2014