# SIEMENS

### Data sheet

## 3RW5243-6TC14

SIRIUS soft starter 200-480 V 210 A, 110-250 V AC Screw terminals Thermistor input



Figure similar

Product brand name	SIRIUS
Product category	Hybrid switching devices
Product designation	Soft starter
Manufacturer's article number	
• of HMI module usable	3RW5980-0HS00
<ul> <li>of HMI-Modul high-feature usable</li> </ul>	<u>3RW5980-0HF00</u>
<ul> <li>of communication module PROFINET standard usable</li> </ul>	3RW5980-0CS00
<ul> <li>of communication module PROFIBUS usable</li> </ul>	3RW5980-0CP00
• of communication module Modbus TCP usable	3RW5980-0CT00
<ul> <li>of circuit breaker usable at 400 V</li> </ul>	3VA2325-7MN32-0AA0; Type of coordination 1, Iq = 65 kA, CLASS 10
<ul> <li>of circuit breaker usable at 500 V</li> </ul>	3VA2325-7MN32-0AA0; Type of coordination 1, Iq = 65 kA, CLASS 10
<ul> <li>of circuit breaker usable at 400 V at inside-delta circuit</li> </ul>	3VA2440-7MN32-0AA0; Type of coordination 1, Iq = 65 kA, CLASS 10
<ul> <li>of circuit breaker usable at 500 V at inside-delta circuit</li> </ul>	3VA2440-7MN32-0AA0; Type of coordination 1, Iq = 65 kA, CLASS 10
<ul> <li>of the gG fuse usable up to 690 V</li> </ul>	2x3NA3354-6; Type of coordination 1, Iq = 65 kA

<ul> <li>of the gG fuse usable at inside-delta circuit up</li> </ul>	2x3NA3354-6; Type of coordination 1, Iq = 65 kA
to 500 V	
	2NE4020 Q. Turns of accordingation Q. In - CE I/A

• of full range R fuse link for semiconductor protection usable up to 690 V

• of back-up R fuse link for semiconductor protection usable up to 690 V

3NE1230-2; Type of coordination 2, Iq = 65 kA

3NE3333; Type of coordination 2, Iq = 65 kA

General technical data	
Starting voltage [%]	30 100 %
Start-up ramp time of soft starter	0 20 s
Product component	
<ul> <li>is supported HMI-Standard</li> </ul>	Yes
<ul> <li>is supported HMI-High Feature</li> </ul>	Yes
Product feature integrated bypass contact system	Yes
Number of controlled phases	3
Trip class	CLASS 10A (default) / 10E / 20E; acc. to IEC 60947-4-2
Insulation voltage	
● rated value	600 V
Degree of pollution	3
Impulse voltage rated value	6 kV
Blocking voltage of the thyristor maximum	1 600 V
Service factor	1
Surge voltage resistance rated value	6 kV
maximum permissible voltage for safe isolation	
<ul> <li>between main and auxiliary circuit</li> </ul>	600 V
Protection class IP	IP00; IP20 with additional terminal covers for vertical touching
	from the front
Usage category acc. to IEC 60947-4-2	AC 53a
Shock resistance	15 g / 11 ms, from 12 g / 11 ms with potential contact lifting
Vibration resistance	15 mm to 6 Hz; 2g to 500 Hz
Reference code acc. to DIN EN 81346-2	Q
Product function	
<ul> <li>ramp-up (soft starting)</li> </ul>	Yes
<ul> <li>ramp-down (soft stop)</li> </ul>	Yes
Soft Torque	Yes
<ul> <li>Adjustable current limitation</li> </ul>	Yes
<ul> <li>pump ramp down</li> </ul>	Yes
<ul> <li>Intrinsic device protection</li> </ul>	Yes
<ul> <li>motor overload protection</li> </ul>	Yes; Full motor protection (thermistor motor protection and electronic motor overload protection)
<ul> <li>Evaluation of thermistor motor protection</li> </ul>	Yes; Type A PTC or Klixon / Thermoclick
• inside-delta circuit	Yes
● Auto-reset	Yes
Manual RESET	Yes

remote reset	Yes; By turning off the control supply voltage
<ul> <li>communication function</li> </ul>	Yes
<ul> <li>via software configurable</li> </ul>	Yes
• firmware update	Yes
<ul> <li>removable terminal for control circuit</li> </ul>	Yes
● analog output	No
Power Electronics	
Operating current	
• at 40 °C rated value	210 A
• at 50 °C rated value	186 A
• at 60 °C rated value	170 A
Operating current at inside-delta circuit	
• at 40 °C rated value	364 A
• at 50 °C rated value	322 A
● at 60 °C rated value	294 A
Operating voltage	
rated value	200 480 V
<ul> <li>at inside-delta circuit rated value</li> </ul>	200 480 V
Relative negative tolerance of the operating voltage	-15 %
Relative positive tolerance of the operating voltage	10 %
Relative negative tolerance of the operating voltage at inside-delta circuit	-15 %
Relative positive tolerance of the operating voltage at inside-delta circuit	10 %
Operating power for three-phase motors	
<ul> <li>at 230 V at 40 °C rated value</li> </ul>	55 kW
<ul> <li>at 230 V at inside-delta circuit at 40 °C rated value</li> </ul>	110 kW
• at 400 V at 40 °C rated value	110 kW
<ul> <li>at 400 V at inside-delta circuit at 40 °C rated value</li> </ul>	200 kW
Operating frequency 1 rated value	50 Hz
Operating frequency 2 rated value	60 Hz
Relative negative tolerance of the operating frequency	-10 %
Relative positive tolerance of the operating frequency	10 %
Adjustable motor current	
• minimum	90 A
• at inside-delta circuit minimum	156 A
Minimum load [%]	15 %; Relative to smallest settable le
Power loss [W] for rated value of the current at AC	
● at 40 °C to power-up	75 W

● at 50 °C to power-up	68 W
● at 60 °C to power-up	63 W
Control circuit/ Control	10
Type of voltage of the control supply voltage	AC
Control supply voltage at AC	440 05014
• at 50 Hz	110 250 V
● at 60 Hz	110 250 V
Relative negative tolerance of the control supply	-15 %
voltage at AC at 50 Hz	
Relative positive tolerance of the control supply voltage at AC at 50 Hz	10 %
Relative negative tolerance of the control supply voltage at AC at 60 Hz	-15 %
Relative positive tolerance of the control supply voltage at AC at 60 Hz	10 %
Control supply voltage frequency	50 60 Hz
Relative negative tolerance of the control supply voltage frequency	-10 %
Relative positive tolerance of the control supply voltage frequency	10 %
Control supply current in standby mode rated value	30 mA
Holding current in the by-pass mode operating rated value	100 mA
Starting current at close of by-pass contact maximum	2.2 A
Inrush current peak at connect of control supply voltage maximum	12.2 A
Duration of inrush current peak at connect of control supply voltage	2.2 ms
Design of the overvoltage protection	Varistor
Design of short-circuit protection for control circuit	4 A gG fuse (Icu=1 kA), 6 A quick-acting fuse (Icu=1 kA), C1 miniature circuit breaker (Icu= 600 A), C6 miniature circuit breaker (Icu= 300 A); Is not part of scope of supply

nputs/ Outputs Number of digital inputs	1
Number of digital outputs	3
not parameterizable	2
Digital output version	2 normally-open contacts (NO) / 1 changeover contact (CO)
Number of inputs for thermistor connection	1; Type A PTC or Klixon / Thermoclick
Number of analog outputs	0
Switching capacity current of the relay outputs	
<ul> <li>at AC-15 at 250 V rated value</li> </ul>	3 A
<ul> <li>at DC-13 at 24 V rated value</li> </ul>	1 A

Mounting position	with vertical mounting surface +/-90° rotatable, with vertical
	mounting surface +/- 22.5° tiltable to the front and back
Mounting type	screw fixing
Height	393 mm
Width	210 mm
Depth	203 mm
Required spacing with side-by-side mounting	
• forwards	10 mm
Backwards	0 mm
• upwards	100 mm
● downwards	75 mm
• at the side	5 mm
Installation altitude at height above sea level maximum	5 000 m; Derating as of 1000 m, see catalog
Weight without packaging	9.9 kg
Connections/Terminals	
Type of electrical connection	
<ul> <li>for main current circuit</li> </ul>	screw-type terminals
<ul> <li>for control circuit</li> </ul>	screw-type terminals
Type of connectable conductor cross-sections	
<ul> <li>for DIN cable lug for main contacts stranded</li> </ul>	2x (50 240 mm²)
<ul> <li>for DIN cable lug for main contacts finely stranded</li> </ul>	2x (70 240 mm²)
Type of connectable conductor cross-sections at	
AWG conductors for control circuit	
• solid	1x (20 12), 2x (20 14)
Wire length	
<ul> <li>between soft starter and motor maximum</li> </ul>	800 m
• at the digital inputs at AC maximum	100 m
Ambient conditions	
Ambient temperature	
<ul> <li>during operation</li> </ul>	-25 +60 °C
<ul> <li>during storage and transport</li> </ul>	-40 +80 °C
Environmental category	
• during operation acc. to IEC 60721	3K6 (no ice formation, only occasional condensation), 3C3 (no salt mist), 3S2 (sand must not get into the devices), 3M6
• during storage acc. to IEC 60721	1K6 (only occasional condensation), 1C2 (no salt mist), 1S2 (sand must not get inside the devices), 1M4
<ul> <li>during transport acc. to IEC 60721</li> </ul>	2K2, 2C1, 2S1, 2M2 (max. fall height 0.3 m)
EMC emitted interference acc. to IEC 60947-1	CISPR11, ambience A (industrial sector)
Communication/ Protocol	

Communication/ Protocol

Communication module is supported

• PROFIBUS	Yes
JL/CSA ratings	
Manufacturer's article number	
<ul> <li>of the fuse usable up to 575/600 V according to UL</li> </ul>	Type: Class J / L, max. 700 A; Standard fault, Iq = 10 kA
<ul> <li>of the fuse usable at inside-delta circuit up to 575/600 V according to UL</li> </ul>	Type: Class J / L, max. 700 A
Operating power [hp] for three-phase motors	
• at 200/208 V at 50 °C rated value	60 hp
• at 220/230 V at 50 °C rated value	60 hp
• at 460/480 V at 50 °C rated value	150 hp
<ul> <li>at 200/208 V at inside-delta circuit at 50 °C rated value</li> </ul>	100 hp
<ul> <li>at 220/230 V at inside-delta circuit at 50 °C rated value</li> </ul>	125 hp
<ul> <li>at 460/480 V at inside-delta circuit at 50 °C rated value</li> </ul>	250 hp
Contact rating of auxiliary contacts according to UL	R300-B300
General Product Approval	Declaration of other Conformity









#### Further information

Information- and Downloadcenter (Catalogs, Brochures,...) http://www.siemens.com/industrial-controls/catalogs

#### Industry Mall (Online ordering system)

https://mall.industry.siemens.com/mall/en/en/Catalog/product?mlfb=3RW5243-6TC14

#### Cax online generator

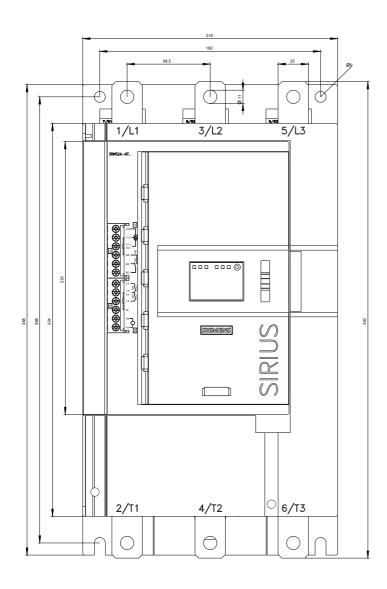
http://support.automation.siemens.com/WW/CAXorder/default.aspx?lang=en&mlfb=3RW5243-6TC14

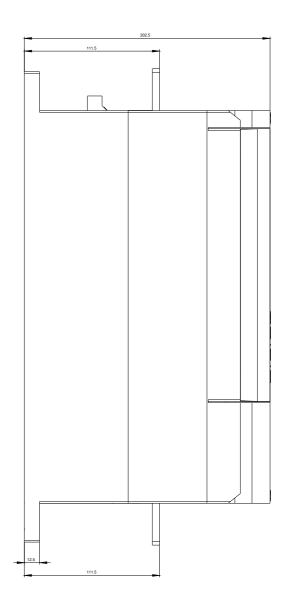
Service&Support (Manuals, Certificates, Characteristics, FAQs,...) https://support.industry.siemens.com/cs/ww/en/ps/3RW5243-6TC14

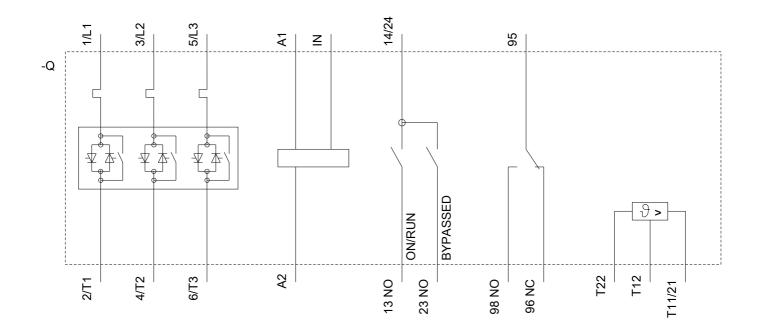
Image database (product images, 2D dimension drawings, 3D models, device circuit diagrams, EPLAN macros, ...) http://www.automation.siemens.com/bilddb/cax\_de.aspx?mlfb=3RW5243-6TC14&lang=en

Characteristic: Tripping characteristics, I<sup>2</sup>t, Let-through current https://support.industry.siemens.com/cs/ww/en/ps/3RW5243-6TC14/char

#### Characteristic: Installation altitude







last modified:

07/04/2018