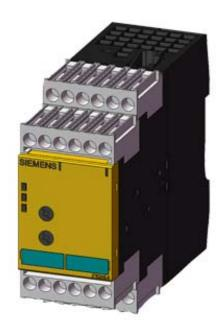
SIEMENS

Product data sheet 3TK2810-0BA01



SIRIUS SAFETY RELAY FOR SAFETY-ORIENTED STANDSTILL MONITORING, 24V DC, 45.0MM, SCREW TERMINAL, FK INSTANT.: 3NO 1NC, FK DELAYED: 0, MK: 3, AUTO START, BASIC UNIT, MAX. ACHIEV. CAT. EN954-1: 4, MAX. ACHIEV. SIL TO IEC61508:3,

General technical details:		
Product brand name		SIRIUS
product designation		safety relays
Design of the product		for safe stoppage monitoring
protection class IP / of the housing		IP20
Protection class IP / of the terminal		IP20
Protection against electrical shock		finger-safe
Insulation voltage / rated value	V	690
Ambient temperature		
during storage	°C	-40 +75
during operating	°C	-25 +60
Air pressure		
according to SN 31205	kPa	90 106
Relative humidity		
during operating phase	%	10 95
Installation altitude / at a height over sea level / maximum	m	2,000
Resistance against vibration / according to IEC 60068-2-6		10 55 Hz: 0.35 mm
Resistance against shock		8g / 10 ms
Impulse voltage resistance / rated value	V	6,000
EMC emitted interference		IEC 61000-6-2, IEC 61000-6-3

Item designation		
 according to DIN 40719 extendable after IEC 204-2 / according to IEC 750 		KT
according to DIN EN 61346-2		F
Number of sensor inputs		
• 1-channel or 2-channel		1
Design of the cascading		none
Type of the safety-related wiring / of the inputs		measuring inputs
Product feature / transverse contact-secure		No
safety Integrated Level / according to IEC 61508		SIL3
SIL claim limit (for a subsystem) / according to EN 62061		3
Performance level (PL) / according to ISO 13849-1		е
Category / according to EN 954-1		4
Category / according to ISO 13849-1		4
Probability of dangerous failure per hour (PFHD) / with high demand rate / according to EN 62061	1/h	0.15E-8
T1 value / for proof test interval or service life / according to IEC 61508	а	20
Number of outputs / as contact-affected switching element		
• as NC contact / for reporting function / instantaneous switching		2
• as NO contact / safety-related / instantaneous switching		4
• as NO contact / safety-related/ delayed switching		0
Number of outputs / as contact-less semiconductor switching element		
• safety-related		
delayed switching		0
• non-delayed		0
for reporting function		
delayed switching		0
non-delayed		2
Stop category / according to DIN EN 60204-1		0
General technical details:		
Design of the input		
cascading-entrance/operation-even switching		No
• reducing-entrance		Yes
• start-up entrance		No
Design of the electrical connection / jumper socket		Yes
Operating cycles / maximum	1/h	1,200
Switching capacity current / of semiconductor outputs		
• for signaling function / for DC-13 / at 24 V	Α	0.1

Switching capacity current / of the NO contacts of the relay outputs		
• at DC-13		
• at 24 V	Α	2
• at AC-15		
• at 115 V	Α	3
• at 230 V	Α	3
Switching capacity current / of the NC contacts of the relay outputs		
• at DC-13		
• at 24 V	Α	2
• at AC-15		
• at 115 V	Α	2
• at 230 V	Α	2
Thermal current / of the contact-affected switching element / maximum	А	5
Electrical operating cycles as operating time / typical		200,000
Mechanical operating cycles as operating time / typical		50,000,000
Design of the fuse link / for short-circuit protection of the NO contacts of the relay outputs / required		quick: 5 A
Adjustable backslide delay time		
after opening of the safety circuits	s	0.2 6
Control circuit:		
Type of voltage / of the controlled supply voltage		DC
Control supply voltage / 1 / for DC / rated value	٧	24
Working range factor supply voltage rated value / of the magnet coil		
• for DC		0.9 1.15
Installation/mounting/dimensions:		
Built in orientation		any
Type of mounting		screw and snap-on mounting
Width	mm	45
Height	mm	138.5
Depth	mm	120
Connections:		
Design of the electrical connection		screw-type terminals
Type of the connectable conductor cross-section		
• solid		1x (0.5 4 mm²), 2x (0.5 2.5 mm²)

finely stranded

• with wire end processing	1x (0.5 2.5 mm²), 2x (0.5 1.5 mm²)
Type of the connectable conductor cross-section / for AWG conductors	
• solid	2x (24 16)
• stranded	2x (24 16)

Product Function:		
Product function		
light barrier monitoring	No	
standstill monitoring	Yes	
protective door monitoring	No	
automatic start	No	
 magnetic switch monitoring Normally closed contact-Normally open contact 	No	
rotation speed monitoring	No	
laser scanner monitoring	No	
monitored start-up	No	
light grid monitoring	No	
 magnetic switch monitoring Normally closed contact-Normally closed contact 	No	
emergency stop function	No	
step mat monitoring	No	
Suitability for interaction / pressing control	No	
Acceptability for application		
safety cut-out switch	Yes	
position switch monitoring	No	
EMERGENCY-OFF circuit monitoring	No	
opto-electronical protection device monitoring	No	
magnetically operated switches monitoring	No	
proximity switches monitoring	No	
safety-related circuits	Yes	

Certificates/approvals:	
Verification of suitability	UL, CSA, EN 60204-1, EN ISO 12100, EN 954-1, IEC 61508
• TÜV (German technical inspectorate) certificate	Yes
UL-registration	Yes
BG BIA certificate	Yes

Test Certificates



ROSTEST



TÜV

BG

Manufacturer

other

Manufacturer

Further information:

Information- and Downloadcenter (Catalogs, Brochures,...)

http://www.siemens.com/industrial-controls/catalogs

Industry Mall (Online ordering system)

http://www.siemens.com/industrial-controls/mall

CAx-Online-Generator

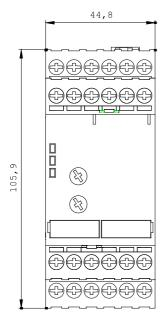
http://www.siemens.com/cax

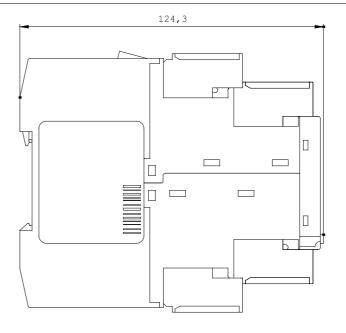
Service&Support (Manuals, Certificates, Characteristics, FAQs,...)

http://support.automation.siemens.com/WW/view/en/3TK2810-0BA01/all

Image database (product images, 2D dimension drawings, 3D models, device circuit diagrams, ...)

 $\underline{\text{http://www.automation.siemens.com/bilddb/cax_en.aspx?mlfb=3TK2810-0BA01}$





last change:

Dec 14, 2011