SIEMENS

Product data sheet

3RA2110-1JE16-1BB4



LOAD FEEDER FUSELESS DIRECT START, AC 400V, SZ S00 7. . .10A, DC 24V SPRING-LOADED CONNECTION FOR RAIL-MOUNTING, TYPE OF COORDINATION 1, IQ = 150KA 1NO (CONTACTOR)

General technical data:		
Product brand name		SIRIUS
product designation		non-fused load feeders 3RA2
Design of the product		direct starter
Size of the load feeder		S00
Protection class IP / on the front		IP20
Degree of pollution		3
Insulation voltage / rated value	V	690
Installation altitude / at a height over sea level / maximum	m	2,000
Ambient temperature		
during transport	°C	-55 80
during storage	°C	-55 80
during operating	°C	-20 60
Impulse voltage resistance / rated value	kV	6
Active power loss / per conductor / typical	W	3.5
Item designation		
 according to DIN 40719 extendable after IEC 204-2 / according to IEC 750 		Q
according to DIN EN 61346-2		Q
Type of assignement		1

Mechanical operating cycles as operating time / of the contactor			
• typical		10,000,000	
Manufacturer article number	-		
 of the circuit-breakers included in the scope of supply 		<u>3RV2011-1JA20</u>	
 of the contactor included in the scope of supply 		<u>3RT2016-2BB41</u>	
• of the link module included in the scope of supply		3RA2911-2AA00	
Design of the switching contact		mechanical	
Type of the motor protection		bimetal	
Adjustable response current			
 of the current-dependent overload release 	А	7 10	
Communication:			
Product function / bus-communication		No	
Protocol / will be supported			
AS interface protocol		No	
PROFIBUS DP protocol		No	
PROFINET protocol		No	
Product extension / function module for communication		No	

Main circuit:		
Number of poles / for main current circuit		3
Number of NC contacts / for main contacts		0
Number of NO contacts / for main contacts		3
Operating voltage / at AC-3 / rated value / maximum	V	690
Operating current		
• at AC-1 / at 400 V / rated value	А	10
• at AC-2 / at 400 V / rated value	А	8.5
• at AC-3 / at 400 V / rated value	А	8.5
• at AC-4 / at 400 V / rated value	А	8.5
Service power		
• at AC-2 / at 400 V / rated value	W	4,000
• at AC-3		
• at 400 V / rated value	W	4,000
• at 500 V / rated value	W	5,500
• at 690 V / rated value	W	7,500
• at AC-4 / at 400 V / rated value	W	4,000
Off-load operating frequency	1/h	10,000
Frequency of operation		
• at AC-1 / according to IEC 60947-6-2 / maximum	1/h	1,000
• at AC-2 / according to IEC 60947-6-2 / maximum	1/h	750

 at AC-3 / according to IEC 60947-6-2 / maximum 	1/h	750
• at AC-4 / according to IEC 60947-6-2 / maximum	1/h	250
Control circuit:		
Type of voltage / of the controlled supply voltage		DC
Control supply voltage frequency		
• 1 / rated value	Hz	0
Control supply voltage / 1	-	
• for DC / rated value	V	24
Holding power / of the solenoid / for DC	W	4
Auxiliary circuit:		
Product extension / auxiliary switch		Yes
Number of NC contacts / for auxiliary contacts		0
Number of NO contacts / for auxiliary contacts		1
Number of change-over switches / for auxiliary contacts		0
Inputs/ Outputs:		
Number of digital inputs		0
Short-circuit:		
Product function / short circuit protection		Yes
Design of the short-circuit protection		circuit-breakers
Breaking capacity limit short-circuit current (lcu)		
• at 400 V / rated value	А	100,000
• at 500 V / rated value	А	42,000
• at 690 V / rated value	А	4,000
Installation/mounting/dimensions:		
Built in orientation		vertical
Type of mounting		screw and snap-on mounting onto 35 mm standard mounting rail
Width	mm	45
Height	mm	197.6
Depth	mm	97.1
Distance, to be maintained, to the ranks assembly		
• forwards	mm	0
backwards	mm	0
• upwards	mm	20
downwards	mm	30
• sidewards	mm	0
Distance, to be maintained, to earthed part		

forwards	mm	0
backwards	mm	0
• upwards	mm	20
downwards	mm	10
• sidewards	mm	9
Distance, to be maintained, conductive elements		
• forwards	mm	0
backwards	mm	0
• upwards	mm	20
• downwards	mm	10
• sidewards	mm	9

Design of the electrical connection		
for main current circuit		spring-loaded terminals
 for auxiliary and control current circuit 		spring-loaded terminals
Type of the connectable conductor cross-section	_	
for main contacts		
• solid		2x (0.5 4 mm²)
• stranded		2x (0.5 4 mm2)
finely stranded		
 with conductor end processing 		2x (0.5 2.5 mm²)
without conductor final cutting		2x (0.5 2.5 mm²)
 for AWG conductors / for main contacts 		2x (20 12)
for auxiliary contacts		
• solid		2x (0.5 4 mm²)
finely stranded		
 with conductor end processing 		2x (0.5 2.5 mm²)
without conductor final cutting		2x (0.5 2.5 mm²)
 for AWG conductors / for auxiliary contacts 		2x (20 12)
Certificates/approvals:		
Verification of suitability		CE / UL / CSA / CCC
Varification of suitability / ATEX		No

General Product Approval	For use in hazardous locations	Test Certificates	
	DEKRA EXAM, DMT	Manufacture	Ī
Shipping Approval		other	
ABS PRS	RINA	Manufacture	<u>r</u> <u>other</u>
UL/CSA ratings			
yielded mechanical performance (hp)			
 for single-phase squirrel cage motors 			
• at 110/120 V / rated value		hp	0.333
• at 230 V / rated value		hp	1
 for three-phase squirrel cage motors 			
• at 200/208 V / rated value		hp	2
• at 220/230 V / rated value		hp	3
• at 460/480 V / rated value		hp	5
• at 575/600 V / rated value		hp	7.5
Operating current (FLA) / for three-phase so	uirrel cage motors		
• at 480 V / rated value		А	7.6
• at 600 V / rated value		А	9
Contact rating designation / for auxiliary co UL	ntacts / according to		A600 / Q600
Safety:			
B10 value / with high demand rate			
according to SN 31920			1,000,000
Failure rate (FIT value) / with low demand ra	te		
according to SN 31920		FIT	150
Proportion of dangerous failures			
• with low demand rate / according to SN 31	920	%	40
• with high demand rate / according to SN 37	1920	%	75
T1 value / for proof test interval or service li	fe		
according to IEC 61508		а	10
Protection against electrical shock			finger-safe

Further information

Information- and Downloadcenter (Catalogs, Brochures,...) http://www.siemens.com/industrial-controls/catalogs

Industry Mall (Online ordering system)

http://www.siemens.com/industrial-controls/mall

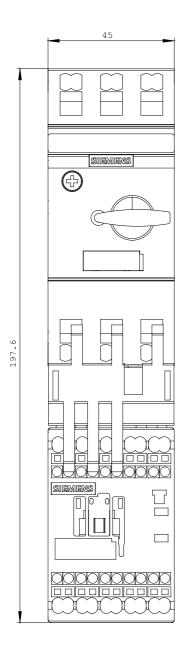
CAx-Online-Generator

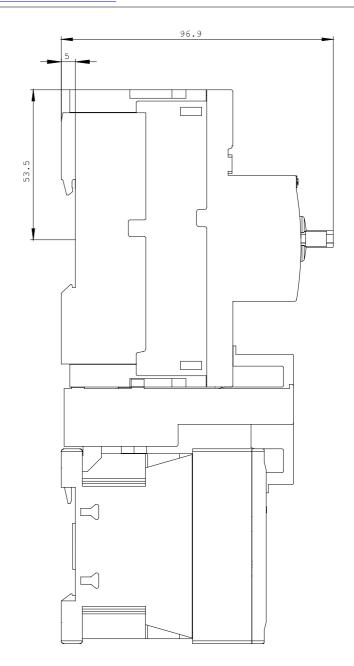
http://www.siemens.com/cax

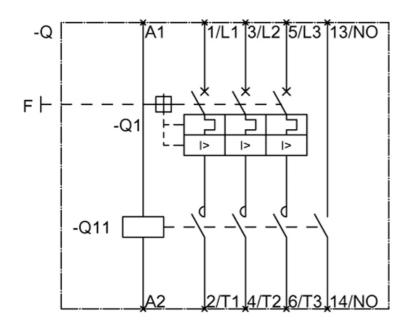
Service&Support (Manuals, Certificates, Characteristics, FAQs,...)

http://support.automation.siemens.com/WW/view/en/3RA2110-1JE16-1BB4/all

Image database (product images, 2D dimension drawings, 3D models, device circuit diagrams, ...) http://www.automation.siemens.com/bilddb/cax_en.aspx?mlfb=3RA2110-1JE16-1BB4







last change:

Oct 24, 2011