
SIEMENS

Product data sheet

3RH2921-1DA11



LATERAL AUX.SWITCH BLOCK,SIDE, 1NO+1NC, CURR.PATH: 1NC, 1NO, FOR MOTOR CONTACTORS, SZ S0, SCREW TERMINAL R: 31/32, 43/44 L: 51/52, 63/64

General technical data:		
Product brand name		SIRIUS
Acceptability for application		Contactor relay and power contactor
Protection class IP / on the front		IP20
Ambient temperature		
during storage	°C	-55 80
• during operating	°C	-25 60
Mechanical operating cycles as operating time		
• typical		10,000,000
Electrical operating cycles as operating time / at AC-15 / at 230 V		
• typical		200,000
Contact reliability		one incorrect switching operation of 100 million switching operations (17 V, 1 mA)
Contact reliability / of the auxiliary contacts		1 faulty switching per 100 million (17 V, 1 mA)
Insulation voltage / with degree of pollution 3		
rated value	V	690
Impulse voltage resistance		
rated value	kV	6
Auxiliary circuit:		

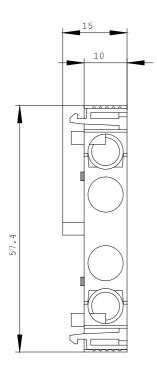
Number of NC contacts / for auxiliary contacts / instantaneous switching		1
Number of NO contacts / for auxiliary contacts / instantaneous switching	-	1
Operating current / of the auxiliary contacts / at AC-12		
• at 24 V	А	10
• at 230 V	А	10
• at 400 V	А	10
• at 690 V	А	10
• maximum	А	10
Operating current / of the auxiliary contacts / at AC-14	-	
• at 125 V	А	6
• at 250 V	А	6
Operating current / of the auxiliary contacts / at AC-15		
• at 24 V	А	6
• at 230 V	А	6
• at 690 V	А	1
• at 400 V	А	3
Operating current		
• with 2 current paths in series / at DC-12		
• at 24 V / rated value	А	10
• at 60 V / rated value	А	10
• at 110 V / rated value	А	4
• at 220 V / rated value	А	2
• at 440 V / rated value	А	1.3
• at 600 V / rated value	А	0.65
• with 3 current paths in series / at DC-12		
• at 24 V / rated value	А	10
• at 60 V / rated value	А	10
• at 110 V / rated value	А	10
• at 220 V / rated value	А	3.6
• at 440 V / rated value	А	2.5
• at 600 V / rated value	А	1.8
Operating current		
• of the auxiliary contacts / at DC-13		
• at 24 V	А	6
• at 60 V	А	2
• at 110 V	А	1
• at 220 V	А	0.3

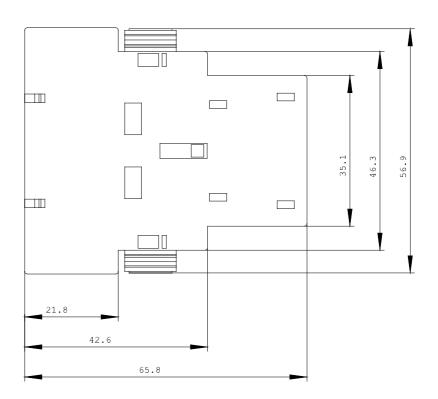
• at 24 V / rated value	А	10
• at 60 V / rated value	А	3.5
• at 110 V / rated value	А	1.3
• at 220 V / rated value	А	0.9
• at 440 V / rated value	А	0.2
• at 600 V / rated value	А	0.1
• with 3 current paths in series / at DC-13		
• at 24 V / rated value	А	10
• at 60 V / rated value	А	4.7
• at 110 V / rated value	А	3
• at 220 V / rated value	А	1.2
• at 440 V / rated value	А	0.5
• at 600 V / rated value	А	0.26
Installation/mounting/dimensions:		
Type of mounting		snap-on mounting
Width	mm	10
Height	mm	57.4
Depth	mm	66
Connections		

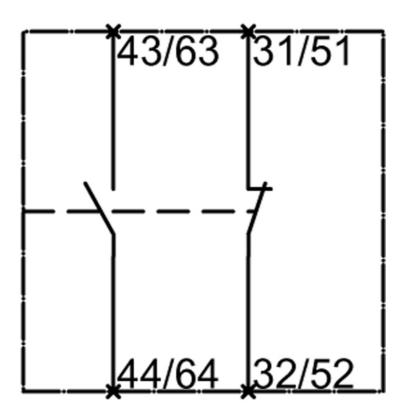
Connections:	
Design of the electrical connection	
for auxiliary and control current circuit	screw-type terminals
Type of the connectable conductor cross-section	
for auxiliary contacts	
• solid	2x (0.5 1.5 mm2), 2x (0.75 2.5 mm2)
finely stranded	
with conductor end processing	2x (0.5 1.5 mm2), 2x (0.75 2.5 mm2)
for AWG conductors / for auxiliary contacts	2x (20 16), 2x (18 14)
Safety:related Parameter:	
Product function / mirror contact to IEC 60947-4-1	Yes
• comment	with 3RT2
Product function / positively driven operation to IEC 60947-5-1	No

Certificates/approvals:

General Product Ap	proval			Test Certificates	S
coc	SP CSA	<u>ROSTEST</u>		<u>Manufacturer</u>	
Shipping Approval					
ABS		GL	Lloyd's Register LRS	PRS	RINA
Shipping Approval	other				
RMRS Further information					
Information- and Dow		alogs. Brochures)			
http://www.siemens.com					
Industry Mall (Online http://www.siemens.com					
Cax online generator: http://www.siemens.com					
		s, Characteristics, FAQ /W/view/en/3RH2921-1D			
• "	-	imension drawings, 3D b/cax_en.aspx?mlfb=3R		it diagrams,)	







last change:

Oct 17, 2011