SIEMENS

Product data sheet 3RA2110-0FD15-1AP0



LOAD FEEDER FUSELESS DIRECT START, AC 400V, SZ S00 0.35...0.5A, AC 230V SCREW CONNECTION FOR BUSBAR SYSTEMS 60MM TYPE OF COORDINATION 2, IQ = 150KA (ALSO FULFILLS TYPE OF COORDINATION 1) 1NO (CONTACTOR)

General technical data:			
Product brand name		SIRIUS	
product designation		non-fused load feeders 3RA2	
Design of the product		direct starter	
Size of the load feeder		S00	
Protection class IP / on the front		IP20	
Degree of pollution		3	
Insulation voltage / rated value	V	690	
Installation altitude / at a height over sea level / maximum	m	2,000	
Ambient temperature			
during transport	°C	-55 80	
during storage	°C	-55 80	
during operating	°C	-20 60	
Impulse voltage resistance / rated value	kV	6	
Active power loss / per conductor / typical	W	2	
Item designation			
 according to DIN 40719 extendable after IEC 204-2 / according to IEC 750 		Q	
according to DIN EN 61346-2		Q	
Type of assignement		2	

Mechanical operating cycles as operating time / of the contactor		
• typical		10,000,000
Manufacturer article number		
of the circuit-breakers included in the scope of supply		3RV2011-0FA10
of the contactor included in the scope of supply		3RT2015-1AP01
of the link module included in the scope of supply		3RA1921-1DA00
of the busbar adapter included in the scope of supply		8US1251-5DS10
Design of the switching contact		mechanical
Type of the motor protection		bimetal
Adjustable response current		
of the current-dependent overload release	Α	0.35 0.5

Communication:			
Product function / bus-communication	No		
Protocol / will be supported			
AS interface protocol	No		
PROFIBUS DP protocol	No		
PROFINET protocol	No		
Product extension / function module for communication	No		

Main circuit:		
Number of poles / for main current circuit		3
Number of NC contacts / for main contacts		0
Number of NO contacts / for main contacts		3
Operating voltage / at AC-3 / rated value / maximum	V	690
Operating current		
• at AC-1 / at 400 V / rated value	Α	0.5
• at AC-2 / at 400 V / rated value	Α	0.4
• at AC-3 / at 400 V / rated value	Α	0.4
• at AC-4 / at 400 V / rated value	Α	0.4
Service power		
• at AC-2 / at 400 V / rated value	W	120
• at AC-3		
• at 400 V / rated value	W	120
• at 500 V / rated value	W	180
• at 690 V / rated value	W	250
• at AC-4 / at 400 V / rated value	W	120
Off-load operating frequency	1/h	10,000
Frequency of operation		
• at AC-1 / according to IEC 60947-6-2 / maximum	1/h	1,000

• at AC-2 / according to IEC 60947-6-2 / maximum	1/h	750
• at AC-3 / according to IEC 60947-6-2 / maximum	1/h	750
• at AC-4 / according to IEC 60947-6-2 / maximum	1/h	250
Control circuit:		
Type of voltage / of the controlled supply voltage		AC
Control supply voltage frequency		
• 1 / rated value	Hz	50
Control supply voltage / 1		
• at 50 Hz / for AC / rated value	V	230
• at 60 Hz / for AC / rated value	V	230
Apparent holding power / of the solenoid / for AC	V·A	4.2
Inductive power factor / with the pull-in power of the coil		0.25
Auxiliary circuit:		
Product extension / auxiliary switch		Yes
Number of NC contacts / for auxiliary contacts		0
Number of NO contacts / for auxiliary contacts		1
Number of change-over switches / for auxiliary contacts		0
Inputs/ Outputs:		
Number of digital inputs		0
Short-circuit:		
Product function / short circuit protection		Yes
Design of the short-circuit protection		circuit-breakers
Breaking capacity limit short-circuit current (lcu)		
• at 400 V / rated value	Α	100,000
• at 500 V / rated value	Α	100,000
• at 690 V / rated value	Α	100,000
Installation/mounting/dimensions:		
Built in orientation		vertical
Type of mounting		for snapping onto 60 mm busbar systems
Width	mm	45
Height	mm	200
Depth	mm	155.1
Center line spacing	mm	60
Distance, to be maintained, to the ranks assembly		
• forwards	mm	0
backwards	mm	0

• downwards	mm	30
• sidewards	mm	0
Distance, to be maintained, to earthed part		
• forwards	mm	0
• backwards	mm	0
• upwards	mm	20
• downwards	mm	10
• sidewards	mm	9
Distance, to be maintained, conductive elements		
• forwards	mm	0
• backwards	mm	0
• upwards	mm	20
• downwards	mm	10
• sidewards	mm	9

Connections:			
Design of the electrical connection			
for main current circuit	screw-type terminals		
for auxiliary and control current circuit	screw-type terminals		
Type of the connectable conductor cross-section			
• for main contacts			
• solid	2x (0.5 1.5 mm²), 2x (0.75 2.5 mm²), 2x (1 4 mm²)		
• stranded	2x (0.5 1.5 mm2), 2x (0.75 2.5 mm2), 2x (1 4 mm2)		
• finely stranded			
 with conductor end processing 	2x (0.5 1.5 mm²), 2x (0.75 2.5 mm²)		
• for AWG conductors / for main contacts	2x (20 16), 2x (18 14), 2x 12		
for auxiliary contacts			
• solid	2x (0.5 1.5 mm²), 2x (0.75 2.5 mm²), 2x 4 mm²		
• finely stranded			
 with conductor end processing 	2x (0.5 1.5 mm²), 2x (0.75 2.5 mm²)		
• for AWG conductors / for auxiliary contacts	2x (20 16), 2x (18 14), 2x 12		

Certificates/approvals:		
Verification of suitability	CE / UL	/CSA/CCC
Varification of suitability / ATEX	No	

General Product Approval

For use in hazardous locations

Test Certificates

ROSTEST



 $\frac{\mathsf{DEKRA}\;\mathsf{EXAM},}{\mathsf{DMT}}$

Manufacturer

Shipping Approval

other







Manufacturer other

UL/CSA ratings		
Operating current (FLA) / for three-phase squirrel cage motors		
• at 480 V / rated value	Α	0.5
• at 600 V / rated value	Α	0.5
Contact rating designation / for auxiliary contacts / according to UL		A600 / Q600

Safety:		
B10 value / with high demand rate		
according to SN 31920		1,000,000
Failure rate (FIT value) / with low demand rate		
according to SN 31920	FIT	150
Proportion of dangerous failures		
 with low demand rate / according to SN 31920 	%	40
with high demand rate / according to SN 31920	%	75
T1 value / for proof test interval or service life		
according to IEC 61508	а	10
Protection against electrical shock		finger-safe

Further information:

Information- and Downloadcenter (Catalogs, Brochures, ...)

http://www.siemens.com/industrial-controls/catalogs

Industry Mall (Online ordering system)

 $\underline{\text{http://www.siemens.com/industrial-controls/mall}}$

CAx-Online-Generator

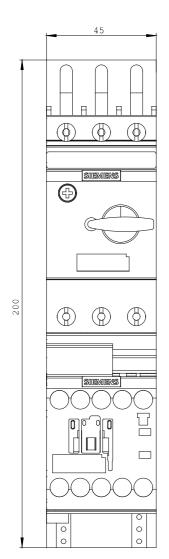
http://www.siemens.com/cax

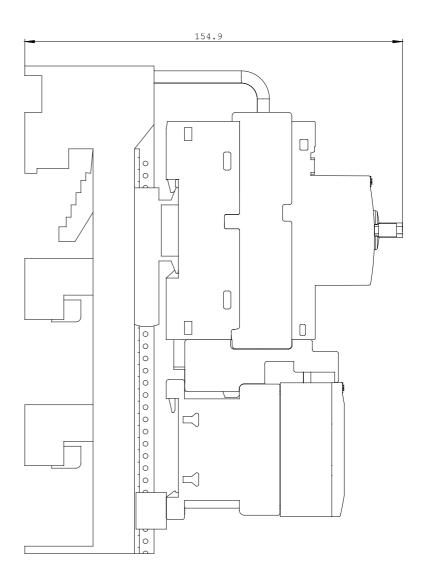
Service&Support (Manuals, Certificates, Characteristics, FAQs,...)

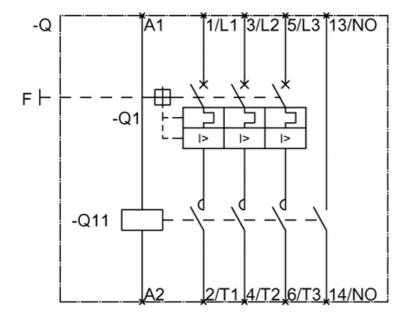
http://support.automation.siemens.com/WW/view/en/3RA2110-0FD15-1AP0/all

Image database (product images, 2D dimension drawings, 3D models, device circuit diagrams, ...)

 $\underline{\text{http://www.automation.siemens.com/bilddb/cax_en.aspx?mlfb=3RA2110-0FD15-1AP0}$







last change: Oct 24, 2011