SIEMENS

Product data sheet

3RH2131-2KF40



COUPLING CONTACTOR RELAY, 3NO+1NC, DC 110V, 0.7..1.25*US, W/ INTEGRATED SUPPRESSOR DIODE, SZ S00, SPRING-LOADED TERMINAL

General technical data:

General technical data:		
Product brand name		SIRIUS
Size of the contactor		S00
Identification number and letter for switching elements		31 E
Product extension / auxiliary switch		No
Protection class IP / on the front		IP20
Protection against electrical shock		finger-safe
Degree of pollution		3
Insulation voltage / with degree of pollution 3 / rated value	V	690
Installation altitude / at a height over sea level / maximum	m	2,000
Ambient temperature / during storage	°C	-55 80
Ambient temperature / during operating	°C	-25 60
Shock resistance		
• at rectangular impulse		
• at DC		10g / 5 ms, 5g / 10 ms
• at sine pulse		
• at DC		15g / 5 ms, 8g / 10 ms
Impulse voltage resistance / rated value	kV	6
Mechanical operating cycles as operating time		
of the contactor / typical		30,000,000

Control circuit:		
Design of the surge suppressor		with suppressor diode
Type of voltage / of the controlled supply voltage		DC
Control supply voltage / 1		
• for DC / rated value	V	110
Operating range factor control supply voltage rated value / of the solenoid		
• for DC		0.7 1.25
Holding power / of the solenoid / for DC	W	2.8
Pull-in power / of the solenoid / for DC	W	2.8
Closing delay		
• at DC	ms	30 100
Opening delay		
• at DC	ms	25 90
Arcing time	S	10 15
Auxiliary circuit:		
Contact reliability / of the auxiliary contacts		1 faulty switching per 100 million (17 V, 1 mA)
Number of NC contacts / for auxiliary contacts / instantaneous switching		1
Number of NO contacts / for auxiliary contacts / instantaneous switching		3
Operating current / of the auxiliary contacts / at AC-12 /	А	10

A	10
А	6
А	3
А	2
А	1
А	6
А	3
А	1
А	10
А	10
А	4
А	2
А	1.3
А	0.65
	A A A A A A A A A A A A A A A A A A A

• with 3 current paths in series / at DC-12		
• at 24 V / rated value	А	10
• at 60 V / rated value	А	10
• at 110 V / rated value	А	10
• at 220 V / rated value	А	3.6
• at 440 V / rated value	А	2.5
• at 600 V / rated value	А	1.8
Operating current		
• of the auxiliary contacts / with 1 current path / at DC-13		
• at 24 V	А	6
• at 110 V	А	1
• at 220 V	А	0.3
• with 2 current paths in series / at DC-13		
• at 24 V / rated value	А	10
• at 60 V / rated value	А	3.5
• at 110 V / rated value	А	1.3
• at 220 V / rated value	А	0.9
• at 440 V / rated value	А	0.2
• at 600 V / rated value	А	0.1
• with 3 current paths in series / at DC-13		
• at 24 V / rated value	А	10
• at 60 V / rated value	А	4.7
• at 110 V / rated value	А	3
• at 220 V / rated value	А	1.2
• at 440 V / rated value	А	0.5
• at 600 V / rated value	А	0.26
Off-load operating frequency		
• at AC	1/h	10,000
• at DC	1/h	10,000
Frequency of operation		
• at AC-12 / maximum	1/h	1,000
• at AC-14 / maximum	1/h	1,000
• at AC-15 / maximum	1/h	1,000
• at DC-12 / maximum		
	1/h	1,000

Short-circuit:

Design of the fuse link / for short-circuit protection of the auxiliary switch

required

Fuse gL/gG: 10 A, miniature circuit breaker C 6 A (short-circuit current Ik < 400 A)

Installation/mounting/dimensions:			
Built in orientation		vertical	
Type of mounting	-	screw and snap-on mounting onto 35 mm standard mounting rail	
Width	mm	45	
Height	mm	70	
Depth	mm	73	
Distance, to be maintained, to the ranks assembly / sidewards	mm	0	
Connections:			
Design of the electrical connection			
 for auxiliary and control current circuit 			
		spring-loaded terminals	
Type of the connectable conductor cross-section		spring-loaded terminals	
· · · · · · · · · · · · · · · · · · ·		spring-loaded terminals	
Type of the connectable conductor cross-section		spring-loaded terminals 2x (0.5 4 mm ²)	
Type of the connectable conductor cross-section • for auxiliary contacts			
Type of the connectable conductor cross-section for auxiliary contacts solid 			

• for AWG conductors / for auxiliary contacts

Certificates/approvals:

General Product Ap	proval			Test Certificates	
coc	(SA)	<u>ROSTEST</u>		Manufacturer	
Shipping Approval					
ABS	DNV DNV	GL	Llovd's Kegister	PRS	RINA
Shipping Approval	other				
RMRS					

2x (20 ... 12)

UL/CSA ratings: Contact rating designation / for auxiliary contacts / according to UL A600 / Q600

Safety:related Parameter:			
B10 value / with high demand rate			
according to SN 31920		1,000,000	
T1 value / for proof test interval or service life			

according to IEC 61508	а	10
Proportion of dangerous failures		
with low demand rate / according to SN 31920	%	40
with high demand rate / according to SN 31920	%	73
Failure rate (FIT value) / with low demand rate		
according to SN 31920	FIT	100
Product function / positively driven operation to IEC 60947-5-1		Yes

Further information:

Information- and Downloadcenter (Catalogs, Brochures,...) http://www.siemens.com/industrial-controls/catalogs

Industry Mall (Online ordering system)

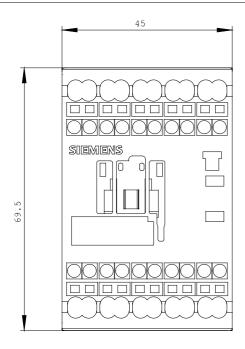
http://www.siemens.com/industrial-controls/mall

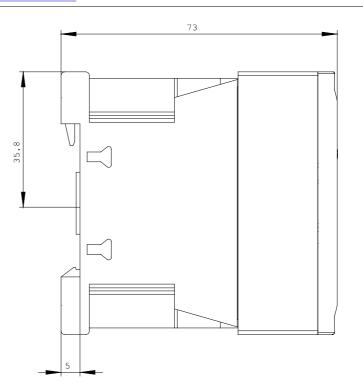
Cax online generator:

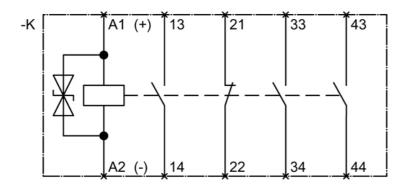
http://www.siemens.com/cax

Service&Support (Manuals, Certificates, Characteristics, FAQs,...) http://support.automation.siemens.com/WW/view/en/3RH2131-2KF40/all

Image database (product images, 2D dimension drawings, 3D models, device circuit diagrams, ...) http://www.automation.siemens.com/bilddb/cax_en.aspx?mlfb=3RH2131-2KF40







last change:

Oct 24, 2011