## **SIEMENS**

Product data sheet 3RT2037-1AC20



CONTACTOR,AC3:30KW/400V, 1NO+1NC, 24V AC 50/60HZ, 3-POLE, SIZE S2, SCREW TERMINAL

General technical data:		
product brand name		SIRIUS
Size of contactor		S2
Product expansion		
Auxiliary switch		Yes
function module for communication		No
Protection class IP / on the front		IP20
Degree of pollution		3
Installation altitude / at height above sea level / maximum	m	2,000
Ambient temperature		
during storage	°C	-55 +80
during operation	°C	-25 +60
Surge voltage resistance / Rated value	kV	6
Insulation voltage / Rated value	V	690
maximum permissible voltage for safe isolation / between coil and main contacts / acc. to EN 60947-1	V	400
Mechanical service life (switching cycles)		
of the contactor / typical		10,000,000
of the contactor with added auxiliary switch block / typical		10,000,000
<ul> <li>of the contactor with added electronics-compatible auxiliary switch block / typical</li> </ul>		5,000,000

Main circuit:		
Number of NC contacts / for main contacts		0
Number of NO contacts / for main contacts		3
Connectable conductor cross-section / in main circuit		
• at AC-1		
• at 40 °C / minimum permissible	mm²	25
• at 60 °C / minimum permissible	mm²	35
Operating current		
• at AC-1 / up to 690 V		
• at ambient temperature 40 °C / Rated value	Α	80
• at ambient temperature 60 °C / Rated value	Α	70
• at AC-2 / at 400 V / Rated value	Α	65
• at AC-3		
• at 400 V / Rated value	Α	65
• at 500 V / Rated value	Α	65
• at 690 V / Rated value	Α	47
• at AC-4 / at 400 V / Rated value	Α	55
Operating current / for ≥ 200000 operating cycles / at AC-4		
• at 400 V / Rated value	Α	28
• at 690 V / Rated value	Α	22
Operating current		
• with 1 current path / at DC-1		
at 24 V / Rated value	Α	70
• at 110 V / Rated value	Α	4.5
• at 220 V / Rated value	Α	2
• at 440 V / Rated value	Α	0.4
• at 600 V / Rated value	Α	0.25
• with 2 current paths in series / at DC-1		
• at 24 V / Rated value	Α	70
• at 110 V / Rated value	Α	45
• at 220 V / Rated value	Α	5
• at 440 V / Rated value	Α	1
• at 600 V / Rated value	Α	0.8
• with 3 current paths in series / at DC-1		
• at 24 V / Rated value	Α	55
• at 110 V / Rated value	Α	45
• at 220 V / Rated value	Α	45
• at 440 V / Rated value	Α	2.9
at 600 V / Rated value	Α	1.4

Operating current		
• with 1 current path / at DC-3 / at DC-5		
• at 24 V / Rated value	Α	35
• at 110 V / Rated value	Α	2.5
• at 220 V / Rated value	Α	2
• at 440 V / Rated value	Α	0.1
• at 600 V / Rated value	Α	0.06
• with 2 current paths in series / at DC-3 / at DC-5		
• at 24 V / Rated value	Α	55
• at 110 V / Rated value	Α	25
• at 220 V / Rated value	Α	5
• at 440 V / Rated value	Α	0.27
• at 600 V / Rated value	Α	0.16
• with 3 current paths in series / at DC-3 / at DC-5		
• at 24 V / Rated value	Α	55
• at 110 V / Rated value	Α	45
• at 220 V / Rated value	Α	25
• at 440 V / Rated value	Α	0.6
• at 600 V / Rated value	Α	0.6
Operating power		
• at AC-1 / at 230 V / Rated value	kW	30
• at AC-1 / at 400 V / Rated value	kW	53
• at AC-1 / at 690 V / Rated value	kW	91
• at AC-2		
• at 400 V / Rated value	kW	30
• at AC-3		
• at 230 V / Rated value	kW	18.5
• at 400 V / Rated value	kW	30
• at 500 V / Rated value	kW	37
• at 690 V / Rated value	kW	37
• at AC-4		
• at 400 V / Rated value	kW	30
Operating power / for ≥ 200000 operating cycles / at AC-4		
• at 400 V / Rated value	kW	14.7
• at 690 V / Rated value	kW	20
Thermal short-time current / restricted to 10 s	A	520
Active power loss / at AC-3 / at 400 V / for rated value of the operating current / per conductor	W	3.8
No-load switching frequency		
······································		

Operating frequency		
• at AC-1 / maximum	1/h	800
• at AC-2 / maximum	1/h	400
• at AC-3 / maximum	1/h	700
• at AC-4 / maximum	1/h	200

Control circuit/ Control:		
Type of voltage / of the control supply voltage		AC
Control supply voltage		
• with AC / at 50 Hz / Rated value	V	24
• with AC / at 60 Hz / Rated value	V	24
Operating range factor control supply voltage rated value / of the magnet coil		
• with AC / at 50 Hz		0.8 1.1
• with AC / at 60 Hz		0.85 1.1
Apparent pick-up power / of the magnet coil / with AC		
• at 50 Hz	V·A	210
• at 60 Hz	V·A	188
Apparent holding power / of the magnet coil / with AC		
• at 50 Hz	V·A	17.2
• at 60 Hz	V·A	16.5
Closing delay		
• with AC	ms	10 80
Opening delay		
• with AC	ms	10 18
Arcing time	ms	10 20

Auxiliary circuit:		
Number of NC contacts / for auxiliary contacts / instantaneous contact		1
Number of NO contacts / for auxiliary contacts / instantaneous contact		1
Operating current		
• at AC-12 / maximum	Α	10
• at AC-15		
• at 230 V / Rated value	Α	10
• at 400 V / Rated value	Α	3
• at 500 V / Rated value	Α	2
• at 690 V / Rated value	Α	1
Operating current / at DC-12		
• at 24 V / Rated value	Α	10

<ul> <li>at 48 V / Rated value</li> <li>at 60 V / Rated value</li> <li>at 110 V / Rated value</li> <li>at 110 V / Rated value</li> <li>at 125 V / Rated value</li> <li>at 220 V / Rated value</li> <li>at 440 V / Rated value</li> <li>at 600 V / Rated value</li> <li>at 600 V / Rated value</li> <li>at 24 V / Rated value</li> <li>at 24 V / Rated value</li> <li>at 24 V / Rated value</li> <li>at 48 V / Rated value</li> <li>at 60 V / Rated value</li> <li>at 110 V / Rated value</li> <li>at 110 V / Rated value</li> <li>at 125 V / Rated value</li> <li>at 125 V / Rated value</li> <li>at 220 V / Rated value</li> <li>at 440 V / Rated value</li> <li>at 600 V / Rated value</li> </ul>			
<ul> <li>at 110 V / Rated value</li> <li>at 125 V / Rated value</li> <li>at 220 V / Rated value</li> <li>at 440 V / Rated value</li> <li>at 600 V / Rated value</li> <li>at 24 V / Rated value</li> <li>at 24 V / Rated value</li> <li>at 48 V / Rated value</li> <li>at 60 V / Rated value</li> <li>at 60 V / Rated value</li> <li>at 10 V / Rated value</li> <li>at 110 V / Rated value</li> <li>at 125 V / Rated value</li> <li>at 125 V / Rated value</li> <li>at 220 V / Rated value</li> <li>at 220 V / Rated value</li> <li>at 24 V / Rated value</li> <li>at 20 V / Rated value</li> <li>at 30 D D D D D D D D D D D D D D D D D D</li></ul>	• at 48 V / Rated value	Α	6
<ul> <li>at 125 V / Rated value</li> <li>at 220 V / Rated value</li> <li>at 440 V / Rated value</li> <li>at 600 V / Rated value</li> <li>A 0.3</li> <li>at 600 V / Rated value</li> <li>A 0.15</li> </ul> Operating current / at DC-13 <ul> <li>at 24 V / Rated value</li> <li>at 48 V / Rated value</li> <li>at 60 V / Rated value</li> <li>at 60 V / Rated value</li> <li>at 110 V / Rated value</li> <li>at 125 V / Rated value</li> <li>at 220 V / Rated value</li> <li>at 220 V / Rated value</li> <li>at 440 V / Rated value</li> <li>at 440 V / Rated value</li> <li>A 0.3</li> <li>at 440 V / Rated value</li> <li>A 0.14</li> </ul>	• at 60 V / Rated value	Α	6
<ul> <li>at 220 V / Rated value</li> <li>at 440 V / Rated value</li> <li>at 600 V / Rated value</li> <li>A 0.3</li> <li>at 600 V / Rated value</li> <li>A 0.15</li> <li>Operating current / at DC-13</li> <li>at 24 V / Rated value</li> <li>at 48 V / Rated value</li> <li>at 60 V / Rated value</li> <li>at 110 V / Rated value</li> <li>at 110 V / Rated value</li> <li>at 125 V / Rated value</li> <li>at 220 V / Rated value</li> <li>at 440 V / Rated value</li> <li>A 0.14</li> </ul>	• at 110 V / Rated value	Α	3
<ul> <li>at 440 V / Rated value</li> <li>at 600 V / Rated value</li> <li>A 0.15</li> <li>Operating current / at DC-13</li> <li>at 24 V / Rated value</li> <li>at 48 V / Rated value</li> <li>at 60 V / Rated value</li> <li>at 110 V / Rated value</li> <li>at 125 V / Rated value</li> <li>at 220 V / Rated value</li> <li>at 440 V / Rated value</li> <li>at 440 V / Rated value</li> <li>A 0.14</li> </ul>	• at 125 V / Rated value	Α	2
• at 600 V / Rated value  Operating current / at DC-13  • at 24 V / Rated value  • at 48 V / Rated value  A 10  • at 60 V / Rated value  A 2  • at 60 V / Rated value  A 2  • at 110 V / Rated value  A 1  • at 125 V / Rated value  A 0.9  • at 220 V / Rated value  A 0.3  • at 440 V / Rated value  A 0.14	• at 220 V / Rated value	Α	1
Operating current / at DC-13         • at 24 V / Rated value       A       10         • at 48 V / Rated value       A       2         • at 60 V / Rated value       A       2         • at 110 V / Rated value       A       1         • at 125 V / Rated value       A       0.9         • at 220 V / Rated value       A       0.3         • at 440 V / Rated value       A       0.14	• at 440 V / Rated value	Α	0.3
<ul> <li>at 24 V / Rated value</li> <li>at 48 V / Rated value</li> <li>at 60 V / Rated value</li> <li>at 110 V / Rated value</li> <li>at 125 V / Rated value</li> <li>at 220 V / Rated value</li> <li>at 440 V / Rated value</li> <li>A 0.14</li> </ul>	• at 600 V / Rated value	Α	0.15
<ul> <li>at 48 V / Rated value</li> <li>at 60 V / Rated value</li> <li>at 110 V / Rated value</li> <li>at 125 V / Rated value</li> <li>at 220 V / Rated value</li> <li>at 440 V / Rated value</li> <li>A 0.14</li> </ul>	Operating current / at DC-13		
<ul> <li>at 60 V / Rated value</li> <li>at 110 V / Rated value</li> <li>at 125 V / Rated value</li> <li>at 220 V / Rated value</li> <li>at 440 V / Rated value</li> <li>A 0.3</li> <li>A 0.14</li> </ul>	• at 24 V / Rated value	Α	10
<ul> <li>at 110 V / Rated value</li> <li>at 125 V / Rated value</li> <li>at 220 V / Rated value</li> <li>at 440 V / Rated value</li> <li>A 0.3</li> <li>A 0.14</li> </ul>	• at 48 V / Rated value	Α	2
<ul> <li>at 125 V / Rated value</li> <li>at 220 V / Rated value</li> <li>at 440 V / Rated value</li> <li>A 0.3</li> <li>A 0.14</li> </ul>	• at 60 V / Rated value	Α	2
• at 220 V / Rated value A 0.3 • at 440 V / Rated value A 0.14	• at 110 V / Rated value	Α	1
• at 440 V / Rated value A 0.14	• at 125 V / Rated value	Α	0.9
	• at 220 V / Rated value	Α	0.3
at 600 V / Rated value     A     0.1	• at 440 V / Rated value	Α	0.14
	• at 600 V / Rated value	Α	0.1
111 /00 4 (*			

UL/CSA ratings:		
yielded mechanical performance [hp]		
for single-phase AC motor		
• at 110/120 V / Rated value	hp	5
• at 230 V / Rated value	hp	10
for three-phase AC motor		
• at 200/208 V / Rated value	hp	20
• at 220/230 V / Rated value	hp	20
• at 460/480 V / Rated value	hp	50
• at 575/600 V / Rated value	hp	50
Full-load current (FLA) / for three-phase AC motor		
• at 480 V / Rated value	Α	65
• at 600 V / Rated value	Α	52
Contact rating / of the auxiliary contacts / acc. to UL		A600 / P600

Short-circuit:	
Design of the fuse link	
• for short-circuit protection of the auxiliary switch / required	fuse gL/gG: 10 A

Installation/ mounting/ dimensions:	
mounting position	+/-180° rotation possible on vertical mounting surface; can be tilted forward and backward by +/- 22.5° on vertical mounting surface
Mounting type	screw and snap-on mounting onto 35 mm standard mounting rail according to DIN EN 50022

Width	mm	55
Height	mm	113.4
Depth	mm	130
Spacing required / with side-by-side mounting	mm	0

Connections/ terminals:	
Design of the electrical connection	
for main current circuit	screw-type terminals
for auxiliary and control current circuit	screw-type terminals
Type of connectable conductor cross-section	
for main contacts	
single or multi-stranded	2x (1 35 mm²), 1x (1 50 mm²)
finely stranded / with core end processing	2x (1 25 mm²), 1x (1 35 mm²)
for AWG conductors / for main contacts	2x (18 2), 1x (18 1)
Type of connectable conductor cross-section	
for auxiliary contacts	
single or multi-stranded	2x (0,5 1,5 mm²), 2x (0,75 2,5 mm²)
finely stranded / with core end processing	2x (0.5 1.5 mm²), 2x (0.75 2.5 mm²)
for AWG conductors / for auxiliary contacts	2x (20 16), 2x (18 14)

Safety related data:		
Proportion of dangerous failures		
<ul> <li>with low demand rate / acc. to SN 31920</li> </ul>	%	40
<ul> <li>with high demand rate / acc. to SN 31920</li> </ul>	%	73
Product function		
Mirror contact acc. to IEC 60947-4-1		Yes
<ul> <li>positively driven operation acc. to IEC 60947-5-1</li> </ul>		No

## Certificates/ approvals:

General Product Approval

other





Confirmation

## Further information:

Information- and Downloadcenter (Catalogs, Brochures,...)

http://www.siemens.com/industrial-controls/catalogs

Industry Mall (Online ordering system)

http://www.siemens.com/industrymall

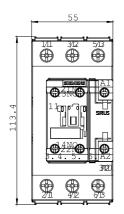
Cax online generator

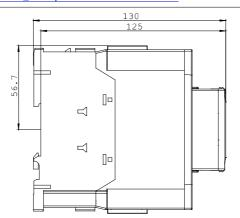
http://www.siemens.com/cax

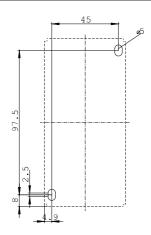
Service&Support (Manuals, Certificates, Characteristics, FAQs,...)

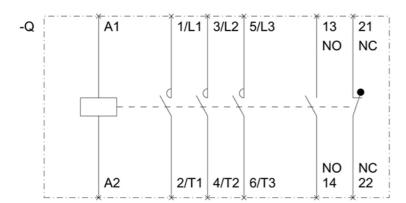
http://support.automation.siemens.com/WW/view/en/3RT2037-1AC20/all

http://www.automation.siemens.com/bilddb/cax\_en.aspx?mlfb=3RT2037-1AC20









last change: Dec 17, 2014