# **SIEMENS**

Product data sheet 3RB3026-1RE0



OVERLOAD RELAY 0.1...0.4 A FOR MOTOR PROTECTION SIZE S0, CLASS 10 CONTACTOR ASS. MAIN CIRCUIT: SPR.-LOAD.TERM. AUX.CIRCUIT: SPR.-LOAD.TERM. MANUAL-AUTOM.-RESET

General technical data:				
Product brand name		SIRIUS		
product designation		solid-state overload relay		
Protection class IP / on the front		IP20		
Insulation voltage / with degree of pollution 3 / rated value	rated value V 690			
Installation altitude / at a height over sea level / maximum	m	2,000		
Ambient temperature				
during storage	°C	-40 80		
during transport	°C	-40 80		
during operating	°C	-25 60		
Relative humidity				
during operating phase	/ %	95		
EMC immunity to interference				
according to IEC 60947-1		corresponds to degree of severity 3		
EMC emitted interference				
according to IEC 60947-1		CISPR 11, environment B (residential area)		
Conductor-bound parasitic coupling BURST				
according to IEC 61000-4-4		2 kV (power ports), 1 kV (signal ports) corresponds to degree of severity 3		
Conductor-bound parasitic coupling conductor-earth SURGE				

	2 kV (line to earth) corresponds to degree of severity 3  1 kV (line to line) corresponds to degree of severity 3		
	1 kV (line to line) corresponds to degree of severity 3		
	1 kV (line to line) corresponds to degree of severity 3		
	6 kV contact discharge / 8 kV air discharge		
	10 V/m		
	15g / 11 ms		
kV	6		
W	0.05		
	F		
	F		
	S0		
	S0		
	PTB 09 ATEX 3001 Ex II (2) GD		
	2		
	CLASS 10		
	3		
V	690		
_			
Α	0.4		
Α	0.1 0.4		
_			
	0.04 0.09		
Α	4		
	acceptability for PLC control (17 V, 5 mA)		
	1		
	1		
	0		

• at 24 V	Α	4
• at 110 V	Α	4
• at 120 V	Α	4
• at 125 V	Α	4
• at 230 V	Α	3
• at DC-13		
• at 24 V	Α	2
• at 60 V	Α	1
• at 110 V	Α	0.3
• at 125 V	Α	0.3
• at 220 V	Α	1

Short-circuit:	
Design of the fuse link / for short-circuit protection of the auxiliary switch / required	fuse gL/gG: 6 A

Installation/mounting/dimensions:		
Built in orientation		any
Type of mounting		direct mounting
Width	mm	45
Height	mm	87.3
Depth	mm	84.5
Distance, to be maintained, to the ranks assembly		
• forwards	mm	0
• backwards	mm	0
• upwards	mm	0
• downwards	mm	0
• sidewards	mm	0
Distance, to be maintained, to earthed part		
• forwards	mm	6
• backwards	mm	0
• upwards	mm	6
• downwards	mm	6
• sidewards	mm	6
Distance, to be maintained, conductive elements		
• forwards	mm	6
• backwards	mm	0
• upwards	mm	6
• downwards	mm	6
• sidewards	mm	6

Connections:	
Design of the electrical connection	
for main current circuit	spring-loaded terminals
for auxiliary and control current circuit	spring-loaded terminals
Product function / removable terminal for auxiliary and control circuit	Yes
Type of the connectable conductor cross-section	
• for main contacts	
• solid	1x (1 10 mm²)
• stranded	1x (1 10 mm2)
• finely stranded	
with conductor end processing	1x (1 6 mm²)
without conductor final cutting	1x (1 6 mm²)
for AWG conductors / for main contacts	1x (18 8)
for auxiliary contacts	
• solid	1x (0.5 1.5 mm²), 2x (0.5 1.5 mm²)
• finely stranded	
with conductor end processing	1x (0.25 1.5 mm²), 2x (0.25 1.5 mm²)
without conductor final cutting	1x (0.25 1.5 mm²), 2x (0.25 1.5 mm²)
for AWG conductors / for auxiliary contacts	1x (24 16), 2x (24 16)

Certificates/approvals:			
Verification of suitability	UL / CS/	4	
• ATEX	Yes		
General Product Approval		For use in hazardous locations	Test Certificates





**ROSTEST** 





other

Manufacturer

### **Shipping Approval**





GL

Reg



Manufacturer

# **UL/CSA** ratings:

Contact rating designation / for auxiliary contacts / according to  $\ensuremath{\mathsf{UL}}$ 

B600 / R300

## Reliability figures:

Protection against electrical shock finger-safe

# Further information:

#### Information- and Downloadcenter (Catalogs, Brochures,...)

http://www.siemens.com/industrial-controls/catalogs

#### Industry Mall (Online ordering system)

http://www.siemens.com/industrial-controls/mall

#### Cax online generator:

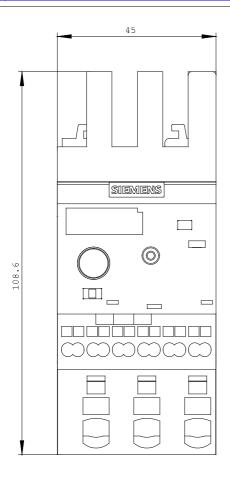
http://www.siemens.com/cax

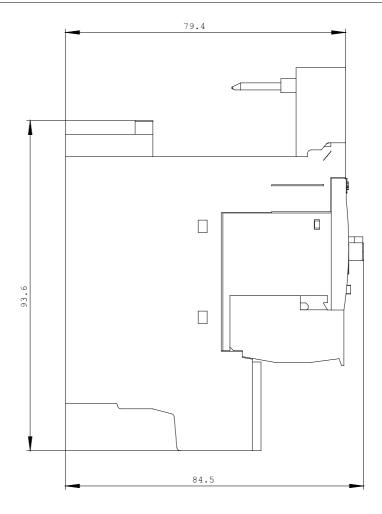
#### Service&Support (Manuals, Certificates, Characteristics, FAQs,...)

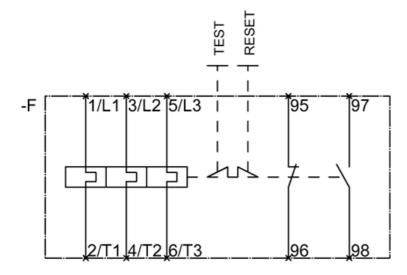
http://support.automation.siemens.com/WW/view/en/3RB3026-1RE0/all

### Image database (product images, 2D dimension drawings, 3D models, device circuit diagrams, ...)

http://www.automation.siemens.com/bilddb/cax\_en.aspx?mlfb=3RB3026-1RE0







last change: Oct 24, 2011