
SIEMENS

Product data sheet 3RT2025-2BM40



CONTACTOR, AC-3, 7.5KW/400V, 1NO+1NC, DC 220V, 3-POLE, SZ SO SPRING-LOADED TERMINAL

General technical data:		
Product brand name		SIRIUS
Size of the contactor		S0
Product extension / auxiliary switch		Yes
Protection class IP / on the front		IP20
Protection against electrical shock		finger-safe
Degree of pollution		3
Installation altitude / at a height over sea level / maximum	m	2,000
Ambient temperature / during storage	°C	-55 80
Ambient temperature / during operating	°C	-25 60
Shock resistance		
at rectangular impulse		
• at DC		10g / 5 ms, 7,5g / 10 ms
at sine pulse		
• at DC		15g / 5 ms, 10g / 10 ms
Impulse voltage resistance / rated value	kV	6
Insulation voltage / rated value	V	690
Mechanical operating cycles as operating time		
of the contactor / typical		10,000,000
• of the contactor with added auxiliary switch block / typical		10,000,000

• of the contactor with added electronics-compatible auxiliary switch block / typical

5,000,000

Main circuit:		
Number of NC contacts / for main contacts		0
Number of NO contacts / for main contacts		3
Operating current		
• at AC-1 / at 400 V		
• at 40 °C ambient temperature / rated value	Α	40
• at 60 °C ambient temperature / rated value	Α	35
• at AC-2 / at 400 V / rated value	Α	17
• at AC-3 / at 400 V / rated value	Α	17
• at AC-4 / at 400 V / rated value	A	15.5
Operating current		
with 1 current path / at DC-1		
• at 24 V / rated value	А	35
• at 110 V / rated value	А	4.5
• with 2 current paths in series / at DC-1		
• at 24 V / rated value	Α	35
• at 110 V / rated value	Α	35
• with 3 current paths in series / at DC-1		
• at 24 V / rated value	Α	35
• at 110 V / rated value	Α	35
with 1 current path / at DC-3 / at DC-5		
• at 24 V / rated value	Α	20
• at 110 V / rated value	Α	2.5
 with 2 current paths in series / at DC-3 / at DC-5 		
• at 24 V / rated value	Α	35
• at 110 V / rated value	Α	15
• with 3 current paths in series / at DC-3 / at DC-5		
• at 24 V / rated value	Α	35
• at 110 V / rated value	Α	35
Service power		
• at AC-2 / at 400 V / rated value	kW	7.5
• at AC-3 / at 400 V / rated value	kW	7.5
• at AC-4 / at 400 V / rated value	kW	7.5
Active power loss / per conductor / typical	W	0.9
Off-load operating frequency		
• at AC	1/h	5,000
• at DC	1/h	1,500

Frequency of operation		
• at AC-1 / according to IEC 60947-6-2 / maximum	1/h	1,000
• at AC-2 / according to IEC 60947-6-2 / maximum	1/h	1,000
• at AC-3 / according to IEC 60947-6-2 / maximum	1/h	1,000
 at AC-4 / according to IEC 60947-6-2 / maximum 	1/h	300

Control circuit:		
Type of voltage / of the controlled supply voltage		DC
Control supply voltage / 1		
• for DC / rated value	V	220
Working range factor supply voltage rated value / of the magnet coil		
• for DC		0.8 1.1
Pull-in power / of the solenoid / for DC	W	5.9
Holding power / of the solenoid / for DC	W	5.9
Closing delay		
• at DC	ms	50 170
Opening delay		
• at DC	ms	15 17.5
Arcing time	ms	10 10

Auxiliary circuit:		
Contact reliability / of the auxiliary contacts		1 faulty switching per 100 million (17 V, 1 mA)
Number of NC contacts / for auxiliary contacts / instantaneous switching		1
Number of NO contacts / for auxiliary contacts / instantaneous switching		1
Operating current / of the auxiliary contacts		
• at AC-12 / maximum	Α	10
• at AC-15		
• at 230 V	Α	6
• at 400 V	Α	3
• at DC-12		
• at 48 V	Α	6
• at 60 V	Α	6
• at 110 V	Α	3
• at 220 V	Α	1
• at DC-13		
• at 24 V	Α	6
• at 48 V	Α	2
• at 60 V	Α	2

• at 110 V A 1

Short-circuit: Design of the fuse link • for short-circuit protection of the auxiliary switch / required • for short-circuit protection of the main circuit • with type of assignment 1 / required • at type of coordination 2 / required gL/gG LV HRC 3NA, DIAZED 5SB, NEOZED 5SE: 63 A gL/gG LV HRC 3NA, DIAZED 5SB, NEOZED 5SE: 25A

Installation/mounting/dimensions:		
Built in orientation		vertical
Type of mounting		screw and snap-on mounting onto 35 mm standard mounting rail according to DIN EN 50022
Type of fixing/fixation / series installation		Yes
Width	mm	45
Height	mm	102
Depth	mm	107
Distance, to be maintained, to the ranks assembly / sidewards	mm	0
Distance, to be maintained, to earthed part / sidewards	mm	6

Connections:	
Design of the electrical connection	
for main current circuit	spring-loaded terminals
 for auxiliary and control current circuit 	spring-loaded terminals
Type of the connectable conductor cross-section	
• for main contacts	
• solid	2x (1 10 mm²)
• stranded	2x (1 10 mm²)
• finely stranded	
 with conductor end processing 	2x (1 6 mm2)
 without conductor final cutting 	2x (1 6 mm2)
• for AWG conductors / for main contacts	1x (18 8)
for auxiliary contacts	
• solid	2x (0.5 2.5 mm2)
• finely stranded	
 with conductor end processing 	2x (0.5 1.5 mm2)
 without conductor final cutting 	2 x (0.5 1.5 mm2)
• for AWG conductors / for auxiliary contacts	2x (20 14)

Certificates/approvals:

General Product Approval

Test Certificates









Manufacturer

Shipping Approval













Shipping Approval

other



Manufacturer



UL/CSA ratings:		
yielded mechanical performance (hp)		
• for single-phase squirrel cage motors		
• at 110/120 V / rated value	hp	1
• at 230 V / rated value	hp	3
for three-phase squirrel cage motors		
• at 200/208 V / rated value	hp	3
• at 220/230 V / rated value	hp	5
• at 460/480 V / rated value	hp	10
• at 575/600 V / rated value	hp	15
Operating current (FLA) / for three-phase squirrel cage motors		
• at 480 V / rated value	Α	14
• at 600 V / rated value	Α	17
Contact rating designation / for auxiliary contacts / according to UL		A600 / Q600

Safety:related Parameter:		
B10 value / with high demand rate		
according to SN 31920		1,000,000
T1 value / for proof test interval or service life		
according to IEC 61508	а	20
Proportion of dangerous failures		
• with low demand rate / according to SN 31920	%	40
with high demand rate / according to SN 31920	%	73
Failure rate (FIT value) / with low demand rate		
according to SN 31920	FIT	100
Product function		

- mirror contact to IEC 60947-4-1
- positively driven operation to IEC 60947-5-1

Yes
No

Further information:

Information- and Downloadcenter (Catalogs, Brochures,...)

http://www.siemens.com/industrial-controls/catalogs

Industry Mall (Online ordering system)

http://www.siemens.com/industrial-controls/mall

Cax online generator:

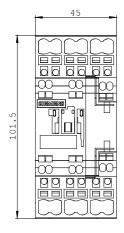
http://www.siemens.com/cax

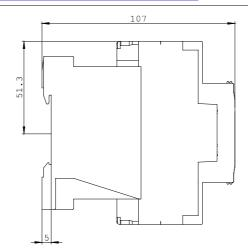
Service&Support (Manuals, Certificates, Characteristics, FAQs,...)

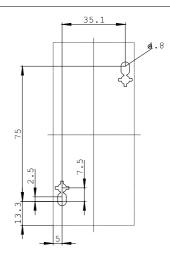
http://support.automation.siemens.com/WW/view/en/3RT2025-2BM40/all

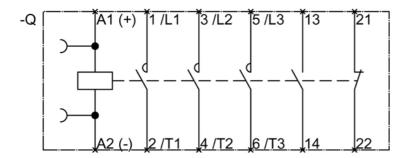
Image database (product images, 2D dimension drawings, 3D models, device circuit diagrams, ...)

 $\underline{\text{http://www.automation.siemens.com/bilddb/cax_en.aspx?mlfb=3RT2025-2BM40}$









last change: Oct 17, 2011