
SIEMENS

Product data sheet 3RA2210-0HE15-2BB4



LOAD FEEDER FUSELESS REVERSING DUTY,
AC 400V, SZ S00, 0.55. . .0.8A,
DC 24V SPRING-LOADED CONNECTION FOR RAILMOUNTING,
TYPE OF COORDINATION 2,
IQ = 150KA (ALSO FULFILLS TYPE OF COORDINATION 1)
1NC (CONTACTOR)

General technical data:		
Product brand name		SIRIUS
product designation		non-fused load feeders 3RA2
Design of the product		reversing starter
Size of the load feeder		S00
Protection class IP / on the front		IP20
Degree of pollution		3
Insulation voltage / rated value	V	690
Installation altitude / at a height over sea level / maximum	m	2,000
Ambient temperature		
during transport	°C	-55 80
during storage	°C	-55 80
during operating	°C	-20 60
Impulse voltage resistance / rated value	kV	6
Active power loss / per conductor / typical	W	2
Item designation		
 according to DIN 40719 extendable after IEC 204-2 / according to IEC 750 		Q
according to DIN EN 61346-2		Q
Type of assignement		2

Mechanical operating cycles as operating time / of the contactor		
• typical		10,000,000
Manufacturer article number		
of the circuit-breakers included in the scope of supply		3RV2011-0HA20
• of the contactor included in the scope of supply		3RT2015-2BB42
of the link module included in the scope of supply		3RA2911-2AA00
Design of the switching contact		mechanical
Type of the motor protection		bimetal
Adjustable response current		
of the current-dependent overload release	Α	0.55 0.8
Communication:		
Product function / bus-communication		No
Protocol / will be supported		
AS interface protocol		No
PROFIBUS DP protocol		No
PROFINET protocol		No
Product extension / function module for communication		No
Main circuit:		
Number of poles / for main current circuit		3
Number of NC contacts / for main contacts		0
Number of NO contacts / for main contacts		3
Operating voltage / at AC-3 / rated value / maximum	V	690
Operating current		
• at AC-1 / at 400 V / rated value	Α	0.8
• at AC-2 / at 400 V / rated value	Α	0.6
• at AC-3 / at 400 V / rated value	Α	0.6
• at AC-4 / at 400 V / rated value	А	0.6
Service power		
• at AC-2 / at 400 V / rated value	W	180
• at AC-3		
• at 400 V / rated value	W	180
• at 500 V / rated value	W	180
• at 690 V / rated value	W	250
• at AC-4 / at 400 V / rated value	W	180
Off-load operating frequency	1/h	10,000

Frequency of operation

• at AC-1 / according to IEC 60947-6-2 / maximum

• at AC-2 / according to IEC 60947-6-2 / maximum

1/h

1/h

1,000

750

ES
4 es
4 es
es
es
es
es
es
98
99
-
rcuit-breakers
00,000
00,000
00,000
ertical
crew and snap-on mounting onto 35 mm standard counting rail
0
04
7.1
0
0
00 00 ert crecion 0 0 7.7

• forwards	mm	0
• backwards	mm	0
• upwards	mm	20
• downwards	mm	10
• sidewards	mm	9
Distance, to be maintained, conductive elements		
• forwards	mm	0
• backwards	mm	0
• upwards	mm	20
• downwards	mm	10
• sidewards	mm	9

Connections:		
Design of the electrical connection		
for main current circuit	spring-loaded terminals	
for auxiliary and control current circuit	spring-loaded terminals	
Type of the connectable conductor cross-section		
• for main contacts		
• solid	2x (0.5 4 mm²)	
• stranded	2x (0.5 4 mm2)	
• finely stranded		
 with conductor end processing 	2x (0.5 2.5 mm²)	
 without conductor final cutting 	2x (0.5 2.5 mm²)	
• for AWG conductors / for main contacts	2x (20 12)	
for auxiliary contacts		
• solid	2x (0.5 4 mm²)	
• finely stranded		
 with conductor end processing 	2x (0.5 2.5 mm²)	
 without conductor final cutting 	2x (0.5 2.5 mm²)	
 for AWG conductors / for auxiliary contacts 	2x (20 12)	

Certificates/approvals:		
Verification of suitability	CE / UL / CSA / CCC	
Varification of suitability / ATEX	No	

General Product Approval

For use in hazardous locations

Test Certificates

ROSTEST



 $\frac{\mathsf{DEKRA}\;\mathsf{EXAM},}{\mathsf{DMT}}$

Manufacturer

Shipping Approval

other







Manufacturer other

UL/CSA ratings		
Operating current (FLA) / for three-phase squirrel cage motors		
• at 480 V / rated value	Α	0.8
• at 600 V / rated value	Α	0.8
Contact rating designation / for auxiliary contacts / according to UL		A600 / Q600

Safety:		
B10 value / with high demand rate		
according to SN 31920		1,000,000
Failure rate (FIT value) / with low demand rate		
according to SN 31920	FIT	250
Proportion of dangerous failures		
• with low demand rate / according to SN 31920	%	40
• with high demand rate / according to SN 31920	%	75
T1 value / for proof test interval or service life		
according to IEC 61508	а	10
Protection against electrical shock		finger-safe

Further information:

Information- and Downloadcenter (Catalogs, Brochures, ...)

http://www.siemens.com/industrial-controls/catalogs

Industry Mall (Online ordering system)

 $\underline{\text{http://www.siemens.com/industrial-controls/mall}}$

CAx-Online-Generator

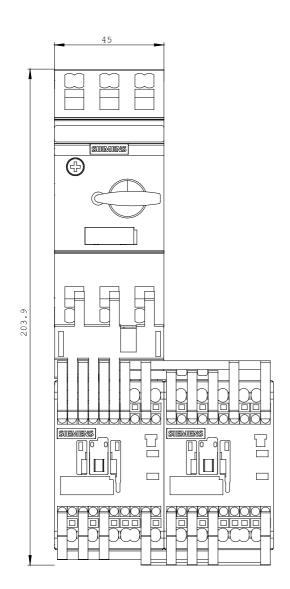
http://www.siemens.com/cax

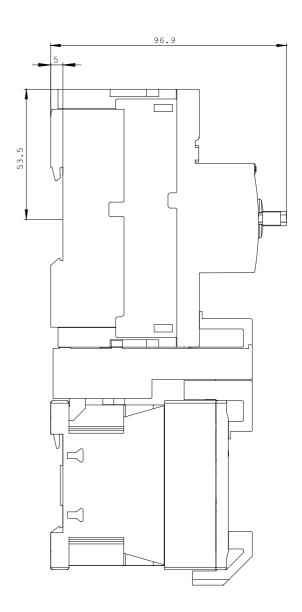
Service&Support (Manuals, Certificates, Characteristics, FAQs,...)

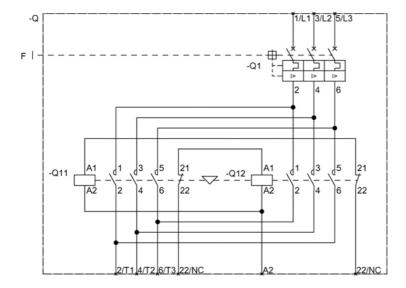
http://support.automation.siemens.com/WW/view/en/3RA2210-0HE15-2BB4/all

Image database (product images, 2D dimension drawings, 3D models, device circuit diagrams, ...)

 $\underline{\text{http://www.automation.siemens.com/bilddb/cax_en.aspx?mlfb=3RA2210-0HE15-2BB4}$







last change: Oct 24, 2011