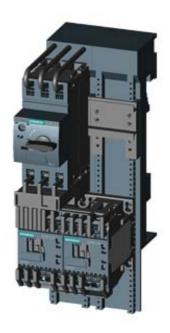
# **SIEMENS**

## Product data sheet 3RA2210-0FH15-2AP0



LOAD FEEDER FUSELESS REVERSING DUTY, AC 400V, SZ S00, 0.35...0.5A, AC 230V SPRING-LOADED CONNECTION FOR BUSBAR SYSTEMS 60MM TYPE OF COORDINATION 2, IQ = 150KA (ALSO FULFILLS TYPE OF COORDINATION 1) 1NC (CONTACTOR)

General technical data:			
Product brand name		SIRIUS	
product designation		non-fused load feeders 3RA2	
Design of the product		reversing starter	
Size of the load feeder		S00	
Protection class IP / on the front		IP20	
Degree of pollution		3	
Insulation voltage / rated value	V	690	
Installation altitude / at a height over sea level / maximum	m	2,000	
Ambient temperature			
during transport	°C	-55 80	
during storage	°C	-55 80	
during operating	°C	-20 60	
Impulse voltage resistance / rated value	kV	6	
Active power loss / per conductor / typical	W	2	
Item designation			
<ul> <li>according to DIN 40719 extendable after IEC 204-2 / according to IEC 750</li> </ul>		Q	
according to DIN EN 61346-2		Q	
Type of assignement		2	

$\label{lem:mechanical operating cycles} \ \ \text{as operating time / of the contactor}$		
• typical		10,000,000
Manufacturer article number		
• of the circuit-breakers included in the scope of supply		3RV2011-0FA20
• of the contactor included in the scope of supply		3RT2015-2AP02
<ul> <li>of the RS applied assembly kit</li> </ul>		<u>8US1250-5AT10</u>
• of the link module included in the scope of supply		3RA2911-2AA00
• of the busbar adapter included in the scope of supply		<u>8US1251-5DT11</u>
Design of the switching contact		mechanical
Type of the motor protection		bimetal
Adjustable response current		
of the current-dependent overload release	Α	0.35 0.5
Communication:		
Product function / bus-communication		No
Protocol / will be supported		
AS interface protocol		No
PROFIBUS DP protocol		No
PROFINET protocol		No
Product extension / function module for communication		No
Main circuit:		
Number of poles / for main current circuit		3
Number of NC contacts / for main contacts		0
Number of NO contacts / for main contacts		3
Operating voltage / at AC-3 / rated value / maximum	V	690
Operating current		
• at AC-1 / at 400 V / rated value	Α	0.5
• at AC-2 / at 400 V / rated value	Α	0.4
• at AC-3 / at 400 V / rated value	Α	0.4
• at AC-4 / at 400 V / rated value	Α	0.4
Service power		
• at AC-2 / at 400 V / rated value	W	120
• at AC-3		
• at 400 V / rated value	W	120
• at 500 V / rated value	W	180
• at 690 V / rated value	W	250
• at AC-4 / at 400 V / rated value	W	120
Off-load operating frequency	1/h	10,000

• at AC-1 / according to IEC 60947-6-2 / maximum	1/h	1,000	
• at AC-2 / according to IEC 60947-6-2 / maximum	1/h	750	
• at AC-3 / according to IEC 60947-6-2 / maximum	1/h	750	
• at AC-4 / according to IEC 60947-6-2 / maximum	1/h	250	
Control circuit:			
Type of voltage / of the controlled supply voltage		AC	
Control supply voltage frequency			
• 1 / rated value	Hz	50	
Control supply voltage / 1			
• at 50 Hz / for AC / rated value	V	230	
• at 60 Hz / for AC / rated value	V	230	
Apparent holding power / of the solenoid / for AC	V-A	4.2	
Inductive power factor / with the pull-in power of the coil		0.25	
Auxiliary circuit:			
Product extension / auxiliary switch		Yes	
Number of NC contacts / for auxiliary contacts		1	
Number of NO contacts / for auxiliary contacts		0	
Number of change-over switches / for auxiliary contacts		0	
Inputs/ Outputs:			
Number of digital inputs		0	
Short-circuit:			
Product function / short circuit protection		Yes	
Design of the short-circuit protection		circuit-breakers	
Breaking capacity limit short-circuit current (Icu)			

Short-circuit:			
	Yes		
	circuit-breakers		
Α	100,000		
Α	100,000		
Α	100,000		
	Α		

Installation/mounting/dimensions:			
Built in orientation		vertical	
Type of mounting		for snapping onto 60 mm busbar systems	
Width	mm	90	
Height	mm	260	
Depth	mm	154.9	
Center line spacing	mm	60	
Distance, to be maintained, to the ranks assembly			
• forwards	mm	0	
• backwards	mm	0	

• upwards	mm	20
• downwards	mm	30
• sidewards	mm	0
Distance, to be maintained, to earthed part		
• forwards	mm	0
• backwards	mm	0
• upwards	mm	20
• downwards	mm	10
• sidewards	mm	9
Distance, to be maintained, conductive elements		
• forwards	mm	0
• backwards	mm	0
• upwards	mm	20
• downwards	mm	10
• sidewards	mm	9

Connections:	
Design of the electrical connection	
for main current circuit	spring-loaded terminals
<ul> <li>for auxiliary and control current circuit</li> </ul>	spring-loaded terminals
Type of the connectable conductor cross-section	
for main contacts	
• solid	2x (0.5 4 mm²)
• stranded	2x (0.5 4 mm2)
• finely stranded	
<ul> <li>with conductor end processing</li> </ul>	2x (0.5 2.5 mm²)
<ul> <li>without conductor final cutting</li> </ul>	2x (0.5 2.5 mm²)
• for AWG conductors / for main contacts	2x (20 12)
for auxiliary contacts	
• solid	2x (0.5 4 mm²)
• finely stranded	
<ul> <li>with conductor end processing</li> </ul>	2x (0.5 2.5 mm²)
<ul> <li>without conductor final cutting</li> </ul>	2x (0.5 2.5 mm²)
• for AWG conductors / for auxiliary contacts	2x (20 12)

Certificates/approvals:	
Verification of suitability	CE/UL/CSA/CCC
Varification of suitability / ATEX	No

#### **General Product Approval**

For use in hazardous locations

**Test Certificates** 

**ROSTEST** 



 $\frac{\mathsf{DEKRA}\;\mathsf{EXAM},}{\mathsf{DMT}}$ 

Manufacturer

## **Shipping Approval**

other







Manufacturer other

UL/CSA ratings		
Operating current (FLA) / for three-phase squirrel cage motors		
• at 480 V / rated value	Α	0.5
• at 600 V / rated value	Α	0.5
Contact rating designation / for auxiliary contacts / according to UL		A600 / Q600

Safety:			
B10 value / with high demand rate			
according to SN 31920		1,000,000	
Failure rate (FIT value) / with low demand rate			
according to SN 31920	FIT	250	
Proportion of dangerous failures			
<ul> <li>with low demand rate / according to SN 31920</li> </ul>	%	40	
<ul> <li>with high demand rate / according to SN 31920</li> </ul>	%	75	
T1 value / for proof test interval or service life			
according to IEC 61508	а	10	
Protection against electrical shock		finger-safe	

# Further information:

Information- and Downloadcenter (Catalogs, Brochures, ...)

http://www.siemens.com/industrial-controls/catalogs

Industry Mall (Online ordering system)

http://www.siemens.com/industrial-controls/mall

**CAx-Online-Generator** 

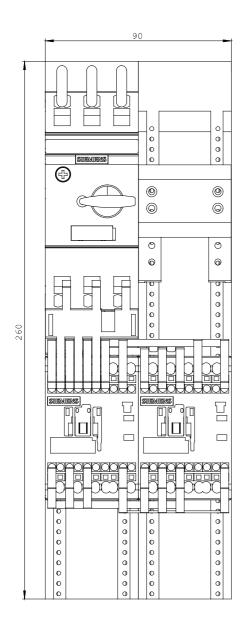
http://www.siemens.com/cax

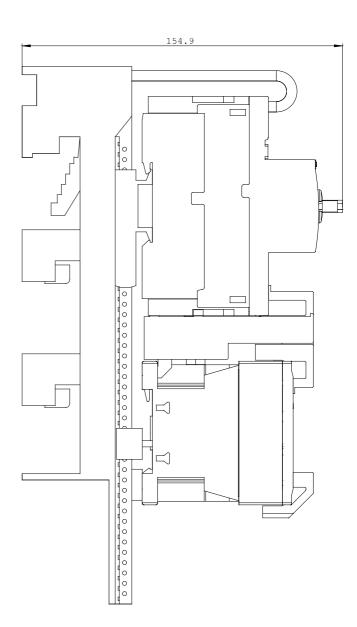
Service&Support (Manuals, Certificates, Characteristics, FAQs,...)

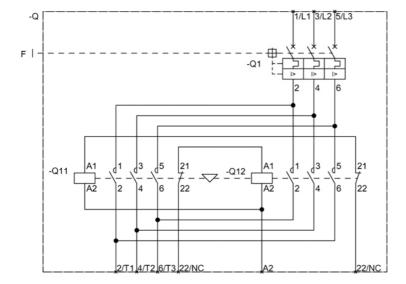
http://support.automation.siemens.com/WW/view/en/3RA2210-0FH15-2AP0/all

Image database (product images, 2D dimension drawings, 3D models, device circuit diagrams, ...)

 $\underline{\text{http://www.automation.siemens.com/bilddb/cax\_en.aspx?mlfb=3RA2210-0FH15-2AP0}$ 







last change: Oct 24, 2011