Product data sheet



LOAD FEEDER FUSELESS REVERSING DUTY, AC 400V, SZ S00, 11...16A, DC 24V SCREW CONNECTION FOR RAIL-MOUNTING, TYPE OF COORDINATION 1, IQ = 150KA 1NC (CONTACTOR)

General technical data:		
Product brand name		SIRIUS
product designation		non-fused load feeders 3RA2
Design of the product		reversing starter
Size of the load feeder		S00
Protection class IP / on the front		IP20
Degree of pollution		3
Insulation voltage / rated value	V	690
Installation altitude / at a height over sea level / maximum	m	2,000
Ambient temperature		
during transport	°C	-55 80
during storage	°C	-55 80
during operating	°C	-20 60
Impulse voltage resistance / rated value	kV	6
Active power loss / per conductor / typical	W	4.3
Item designation		
 according to DIN 40719 extendable after IEC 204-2 / according to IEC 750 		Q
according to DIN EN 61346-2		Q
Type of assignement		1

Mechanical operating cycles as operating time / of the contactor		
• typical		10,000,000
Manufacturer article number		
• of the circuit-breakers included in the scope of supply		<u>3RV2011-4AA10</u>
 of the contactor included in the scope of supply 		<u>3RT2018-1BB42</u>
• of the link module included in the scope of supply		3RA1921-1DA00
Design of the switching contact		mechanical
Type of the motor protection		bimetal
Adjustable response current		
of the current-dependent overload release	А	11 16
Communication:		
Product function / bus-communication		No
Protocol / will be supported		
AS interface protocol		No
PROFIBUS DP protocol		No
PROFINET protocol		No
Product extension / function module for communication		No
Main circuit:		
Number of poles / for main current circuit		3
Number of NC contacts / for main contacts		0
Number of NO contacts / for main contacts		3
Operating voltage / at AC-3 / rated value / maximum	V	690
Operating current		
• at AC-1 / at 400 V / rated value	Α	16
• at AC-2 / at 400 V / rated value	Α	15.5
• at AC-3 / at 400 V / rated value	Α	15.5
• at AC-4 / at 400 V / rated value	Α	15.5
Service power		
• at AC-2 / at 400 V / rated value	W	7,500

• at AC-3

• at 400 V / rated value

• at 500 V / rated value

• at 690 V / rated value

Off-load operating frequency

Frequency of operation

• at AC-4 / at 400 V / rated value

• at AC-1 / according to IEC 60947-6-2 / maximum

• at AC-2 / according to IEC 60947-6-2 / maximum

7,500

7,500

11,000

7,500

10,000

1,000

750

W

W

W

W

1/h

1/h

1/h

at AC-3 / according to IEC 60947-6-2 / maximum	1/h	750
at AC-4 / according to IEC 60947-6-2 / maximum	1/h	250
Control circuit:		
Type of voltage / of the controlled supply voltage		DC
Control supply voltage frequency		
• 1 / rated value	Hz	0
Control supply voltage / 1		
• for DC / rated value	V	24
Holding power / of the solenoid / for DC	W	4
Auxiliary circuit:		
Product extension / auxiliary switch		Yes
Number of NC contacts / for auxiliary contacts		1
Number of NO contacts / for auxiliary contacts		0
Number of change-over switches / for auxiliary contacts		0
Inputs/ Outputs:		
Number of digital inputs		0
Short-circuit:		
Product function / short circuit protection		Yes
Design of the short-circuit protection		circuit-breakers
Breaking capacity limit short-circuit current (lcu)		
• at 400 V / rated value	Α	30,000
• at 500 V / rated value	Α	5,000
• at 690 V / rated value	Α	4,000
Installation/mounting/dimensions:		
Built in orientation		vertical
Type of mounting		screw and snap-on mounting onto 35 mm standard mounting rail
Width	mm	90
Height	mm	170
Depth	mm	97.1
Distance, to be maintained, to the ranks assembly		
• forwards	mm	0
• backwards	mm	0
	m m	20
• upwards	mm	
upwardsdownwards	mm	30

• forwards	mm	0
• backwards	mm	0
• upwards	mm	20
• downwards	mm	10
• sidewards	mm	9
Distance, to be maintained, conductive elements		
• forwards	mm	0
• backwards	mm	0
• upwards	mm	20
• downwards	mm	10
• sidewards	mm	9

Connections:		
Design of the electrical connection		
• for main current circuit	screw-type terminals	
• for auxiliary and control current circuit	screw-type terminals	
Type of the connectable conductor cross-section		
• for main contacts		
• solid	2x (0.75 2.5 mm²), 2x 4 mm²	
• stranded	2x (0.75 2.5 mm2), 2x 4 mm2	
• finely stranded		
 with conductor end processing 	2x (0.75 2.5 mm²)	
• for AWG conductors / for main contacts	2x (18 14), 2x 12	
for auxiliary contacts		
• solid	2x (0.5 1.5 mm²), 2x (0.75 2.5 mm²), 2x 4 mm²	
• finely stranded		
 with conductor end processing 	2x (0.5 1.5 mm²), 2x (0.75 2.5 mm²)	
• for AWG conductors / for auxiliary contacts	2x (20 16), 2x (18 14), 2x 12	

Certificates/approvals:		
Verification of suitability	CE / UL / CSA / CCC	
Varification of suitability / ATEX	No	

General Product Approval

For use in hazardous locations

Test Certificates

ROSTEST



 $\frac{\mathsf{DEKRA}\;\mathsf{EXAM,}}{\mathsf{DMT}}$

Manufacturer

Shipping Approval

other







Manufacturer

other

UL/CSA ratings		
yielded mechanical performance (hp)		
 for single-phase squirrel cage motors 		
• at 110/120 V / rated value	hp	1
• at 230 V / rated value	hp	2
 for three-phase squirrel cage motors 		
• at 220/230 V / rated value	hp	5
• at 460/480 V / rated value	hp	10
• at 575/600 V / rated value	hp	10
Operating current (FLA) / for three-phase squirrel cage motors		
• at 480 V / rated value	Α	14
• at 600 V / rated value	Α	11
Contact rating designation / for auxiliary contacts / according to UL		A600 / Q600

Safety:		
B10 value / with high demand rate		
• according to SN 31920		1,000,000
Failure rate (FIT value) / with low demand rate		
• according to SN 31920	FIT	250
Proportion of dangerous failures		
 with low demand rate / according to SN 31920 	%	40
 with high demand rate / according to SN 31920 	%	75
T1 value / for proof test interval or service life		
according to IEC 61508	а	10
Protection against electrical shock		finger-safe

Further information:

Information- and Download center (Catalogs, Brochures,...)

http://www.siemens.com/industrial-controls/catalogs

Industry Mall (Online ordering system)

http://www.siemens.com/industrial-controls/mall

CAx-Online-Generator

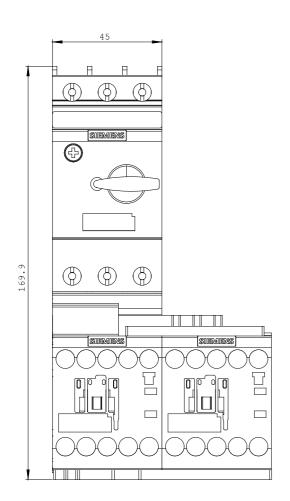
http://www.siemens.com/cax

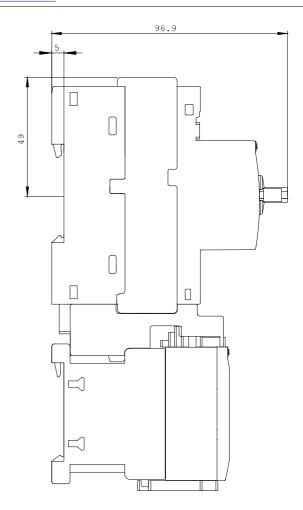
Service&Support (Manuals, Certificates, Characteristics, FAQs,...)

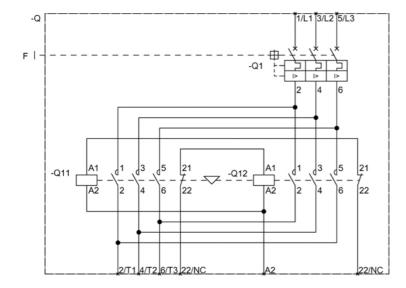
http://support.automation.siemens.com/WW/view/en/3RA2210-4AA18-2BB4/all

Image database (product images, 2D dimension drawings, 3D models, device circuit diagrams, ...)

http://www.automation.siemens.com/bilddb/cax_en.aspx?mlfb=3RA2210-4AA18-2BB4







last change: Oct 24, 2011