## **Product data sheet**



LOAD FEEDER FUSELESS REVERSING DUTY, AC 400V, SZ S00, 9. . .12.5A, DC 24V SCREW CONNECTION FOR RAIL-MOUNTING, TYPE OF COORDINATION 1, IQ = 150KA 1NC (CONTACTOR)

General technical data:		
Product brand name		SIRIUS
product designation		non-fused load feeders 3RA2
Design of the product		reversing starter
Size of the load feeder		S00
Protection class IP / on the front		IP20
Degree of pollution		3
Insulation voltage / rated value	V	690
Installation altitude / at a height over sea level / maximum	m	2,000
Ambient temperature		
during transport	°C	-55 80
during storage	°C	-55 80
during operating	°C	-20 60
Impulse voltage resistance / rated value	kV	6
Active power loss / per conductor / typical	W	3.5
Item designation		
<ul> <li>according to DIN 40719 extendable after IEC 204-2 / according to IEC 750</li> </ul>		Q
according to DIN EN 61346-2		Q
Type of assignement		1

Mechanical operating cycles as operating time / of the contactor		
• typical		10,000,000
Manufacturer article number		
• of the circuit-breakers included in the scope of supply		3RV2011-1KA10
• of the contactor included in the scope of supply		3RT2017-1BB42
• of the link module included in the scope of supply		3RA1921-1DA00
Design of the switching contact		mechanical
Type of the motor protection		bimetal
Adjustable response current		
• of the current-dependent overload release	Α	9 12.5
Communication:		
Product function / bus-communication		No
Protocol / will be supported		
AS interface protocol		No
PROFIBUS DP protocol		No
PROFINET protocol		No
Product extension / function module for communication		No
Main circuit:		
Number of poles / for main current circuit		3
Number of NC contacts / for main contacts		0
Number of NO contacts / for main contacts		3
Operating voltage / at AC-3 / rated value / maximum	V	690
Operating current		
• at AC-1 / at 400 V / rated value	Α	12
• at AC-2 / at 400 V / rated value	Α	11.5
• at AC-3 / at 400 V / rated value	Α	11.5
• at AC-4 / at 400 V / rated value	Α	11.5
Service power		
• at AC-2 / at 400 V / rated value	W	5,500
• at AC-3		
at 400 V / rated value	W	5,500
• at 500 V / rated value	W	5,500
• at 690 V / rated value	W	7,500

Off-load operating frequency

• at AC-1 / according to IEC 60947-6-2 / maximum

• at AC-2 / according to IEC 60947-6-2 / maximum

Frequency of operation

1/h

1/h

1/h

10,000

1,000

750

1/h	750
1/h	250
	DC
Hz	0
V	24
W	4
	Yes
	1
	0
	0
	0
	Yes
	circuit-breakers
Α	100,000
Α	42,000
Α	4,000
	vertical
	screw and snap-on mounting onto 35 mm standard mounting rail
mm	90
mm	170
mm	97.1
mm	0
mm	0
mm	20
mm	30
	1/h  Hz  V  W  A  A  A  A  mm  mm  mm  mm

• forwards	mm	0
• backwards	mm	0
• upwards	mm	20
• downwards	mm	10
• sidewards	mm	9
Distance, to be maintained, conductive elements		
• forwards	mm	0
• backwards	mm	0
• upwards	mm	20
• downwards	mm	10
• sidewards	mm	9

Connections:	
Design of the electrical connection	
• for main current circuit	screw-type terminals
for auxiliary and control current circuit	screw-type terminals
Type of the connectable conductor cross-section	
for main contacts	
• solid	2x (0.75 2.5 mm²), 2x 4 mm²
• stranded	2x (0.75 2.5 mm2), 2x 4 mm2
• finely stranded	
<ul> <li>with conductor end processing</li> </ul>	2x (0.75 2.5 mm²)
• for AWG conductors / for main contacts	2x (18 14), 2x 12
for auxiliary contacts	
• solid	2x (0.5 1.5 mm²), 2x (0.75 2.5 mm²), 2x 4 mm²
• finely stranded	
<ul> <li>with conductor end processing</li> </ul>	2x (0.5 1.5 mm²), 2x (0.75 2.5 mm²)
• for AWG conductors / for auxiliary contacts	2x (20 16), 2x (18 14), 2x 12

Certificates/approvals:	
Verification of suitability	CE/UL/CSA/CCC
Varification of suitability / ATEX	No

# **General Product Approval**

For use in hazardous locations

### **Test Certificates**

**ROSTEST** 



 $\frac{\mathsf{DEKRA}\;\mathsf{EXAM,}}{\mathsf{DMT}}$ 

Manufacturer

## **Shipping Approval**

other







Manufacturer other

UL/CSA ratings		
yielded mechanical performance (hp)		
• for single-phase squirrel cage motors		
• at 110/120 V / rated value	hp	0.5
• at 230 V / rated value	hp	2
• for three-phase squirrel cage motors		
• at 200/208 V / rated value	hp	3
• at 220/230 V / rated value	hp	3
• at 460/480 V / rated value	hp	7.5
• at 575/600 V / rated value	hp	10
Operating current (FLA) / for three-phase squirrel cage motors		
• at 480 V / rated value	Α	11
• at 600 V / rated value	Α	11
Contact rating designation / for auxiliary contacts / according to		A600 / Q600

Safety:		
B10 value / with high demand rate		
• according to SN 31920		1,000,000
Failure rate (FIT value) / with low demand rate		
• according to SN 31920	FIT	250
Proportion of dangerous failures		
<ul> <li>with low demand rate / according to SN 31920</li> </ul>	%	40
<ul> <li>with high demand rate / according to SN 31920</li> </ul>	%	75
T1 value / for proof test interval or service life		
according to IEC 61508	а	10
Protection against electrical shock		finger-safe

# Further information:

Information- and Downloadcenter (Catalogs, Brochures,...)

http://www.siemens.com/industrial-controls/catalogs

### Industry Mall (Online ordering system)

http://www.siemens.com/industrial-controls/mall

### **CAx-Online-Generator**

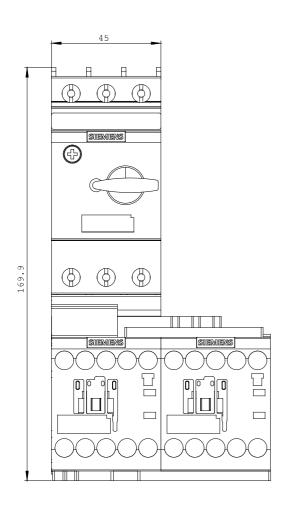
http://www.siemens.com/cax

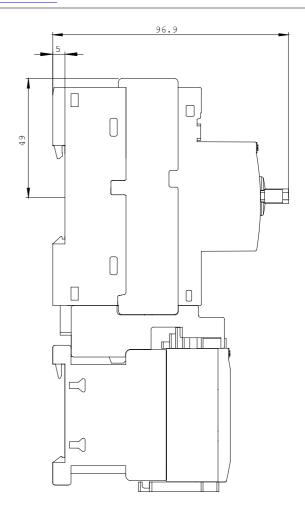
### Service&Support (Manuals, Certificates, Characteristics, FAQs,...)

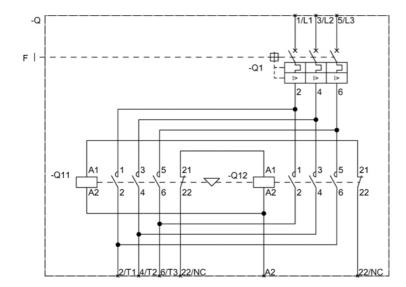
http://support.automation.siemens.com/WW/view/en/3RA2210-1KA17-2BB4/all

### Image database (product images, 2D dimension drawings, 3D models, device circuit diagrams, ...)

http://www.automation.siemens.com/bilddb/cax\_en.aspx?mlfb=3RA2210-1KA17-2BB4







last change: Oct 24, 2011