
SIEMENS

Product data sheet

3RA2210-1DA15-2BB4



LOAD FEEDER FUSELESS REVERSING DUTY, AC 400V, SZ S00, 2.2. . .3.2A, DC 24V SCREW CONNECTION FOR RAIL-MOUNTING, TYPE OF COORDINATION 2, IQ = 150KA (ALSO FULFILLS TYPE OF COORDINATION 1) 1NC (CONTACTOR)

General technical data:		
Product brand name		SIRIUS
product designation		non-fused load feeders 3RA2
Design of the product		reversing starter
Size of the load feeder		S00
Protection class IP / on the front		IP20
Degree of pollution		3
Insulation voltage / rated value	V	690
Installation altitude / at a height over sea level / maximum	m	2,000
Ambient temperature		
during transport	°C	-55 80
during storage	°C	-55 80
during operating	°C	-20 60
Impulse voltage resistance / rated value	kV	6
Active power loss / per conductor / typical	W	2.3
Item designation		
 according to DIN 40719 extendable after IEC 204-2 / according to IEC 750 		Q
according to DIN EN 61346-2		Q
Type of assignement		2

r	
	10,000,000
	<u>3RV2011-1DA10</u>
	<u>3RT2015-1BB42</u>
	3RA1921-1DA00
	mechanical
	bimetal
А	2.2 3.2
	No
	No
	No
	No
	No
	r A

Main circuit:		
Number of poles / for main current circuit		3
Number of NC contacts / for main contacts		0
Number of NO contacts / for main contacts		3
Operating voltage / at AC-3 / rated value / maximum	V	690
Operating current		
• at AC-1 / at 400 V / rated value	А	3.2
• at AC-2 / at 400 V / rated value	А	2.7
• at AC-3 / at 400 V / rated value	А	2.7
• at AC-4 / at 400 V / rated value	А	2.7
Service power		
• at AC-2 / at 400 V / rated value	W	1,100
• at AC-3		
• at 400 V / rated value	W	1,100
• at 500 V / rated value	W	1,500
• at 690 V / rated value	W	2,200
• at AC-4 / at 400 V / rated value	W	1,100
Off-load operating frequency	1/h	10,000
Frequency of operation		
• at AC-1 / according to IEC 60947-6-2 / maximum	1/h	1,000
• at AC-2 / according to IEC 60947-6-2 / maximum	1/h	750

 at AC-3 / according to IEC 60947-6-2 / maximum 	1/h	750
• at AC-4 / according to IEC 60947-6-2 / maximum	1/h	250
Control circuit:		
Type of voltage / of the controlled supply voltage		DC
Control supply voltage frequency	-	
• 1 / rated value	Hz	0
Control supply voltage / 1		
• for DC / rated value	V	24
Holding power / of the solenoid / for DC	W	4
Auxiliary circuit:		
Product extension / auxiliary switch		Yes
Number of NC contacts / for auxiliary contacts		1
Number of NO contacts / for auxiliary contacts	-	0
Number of change-over switches / for auxiliary contacts	-	0
Inputs/ Outputs:		
Number of digital inputs		0
Short-circuit:		
Product function / short circuit protection		Yes
Design of the short-circuit protection	-	circuit-breakers
Breaking capacity limit short-circuit current (lcu)		
• at 400 V / rated value	А	100,000
• at 500 V / rated value	А	100,000
• at 690 V / rated value	А	10,000
Installation/mounting/dimensions:		
Built in orientation		vertical
Type of mounting		screw and snap-on mounting onto 35 mm standard mounting rail
Width	mm	90
Height	mm	170
Depth	mm	97.1
Distance, to be maintained, to the ranks assembly		
• forwards	mm	0
backwards	mm	0
• upwards	mm	20
downwards	mm	30
sidewards	mm	0
Distance, to be maintained, to earthed part		

mm	0
mm	0
mm	20
mm	10
mm	9
mm	0
mm	0
mm	20
mm	10
mm	9
	mm mm mm mm mm mm

Design of the electrical connection	
for main current circuit	screw-type terminals
 for auxiliary and control current circuit 	screw-type terminals
Type of the connectable conductor cross-section	
for main contacts	
• solid	2x (0.75 2.5 mm²), 2x 4 mm²
• stranded	2x (0.75 2.5 mm2), 2x 4 mm2
finely stranded	
 with conductor end processing 	2x (0.75 2.5 mm²)
 for AWG conductors / for main contacts 	2x (18 14), 2x 12
for auxiliary contacts	
• solid	2x (0.5 1.5 mm²), 2x (0.75 2.5 mm²), 2x 4 mm²
finely stranded	
 with conductor end processing 	2x (0.5 1.5 mm²), 2x (0.75 2.5 mm²)
 for AWG conductors / for auxiliary contacts 	2x (20 16), 2x (18 14), 2x 12
Certificates/approvals:	
Verification of suitability	CE / UL / CSA / CCC
Varification of suitability / ATEX	No

General Product Approval	For use in hazardous locations	Test Certificates	
	DEKRA EXAM, DMT	Manufacturer	
Shipping Approval		other	
ABS PRS	RINA	Manufacture	<u>r</u> <u>other</u>
UL/CSA ratings			
yielded mechanical performance (hp)			
 for single-phase squirrel cage motors 			
• at 110/120 V / rated value		hp	0.1
• at 230 V / rated value		hp	0.25
 for three-phase squirrel cage motors 			
• at 200/208 V / rated value		hp	0.5
• at 220/230 V / rated value		hp	0.75
• at 460/480 V / rated value		hp	1.5
• at 575/600 V / rated value		hp	2
Operating current (FLA) / for three-phase sq	uirrel cage motors		
• at 480 V / rated value		А	3.2
• at 600 V / rated value		А	3.2
Contact rating designation / for auxiliary cor UL	ntacts / according to		A600 / Q600
Safety:			
B10 value / with high demand rate			
according to SN 31920			1,000,000
Failure rate (FIT value) / with low demand rate	te		
according to SN 31920		FIT	250
Proportion of dangerous failures			
with low demand rate / according to SN 319	920	%	40
with high demand rate / according to SN 31	920	%	75
T1 value / for proof test interval or service lit	fe		
according to IEC 61508		а	10
Protection against electrical shock			finger-safe

Further information

Information- and Downloadcenter (Catalogs, Brochures,...) http://www.siemens.com/industrial-controls/catalogs

Industry Mall (Online ordering system)

http://www.siemens.com/industrial-controls/mall

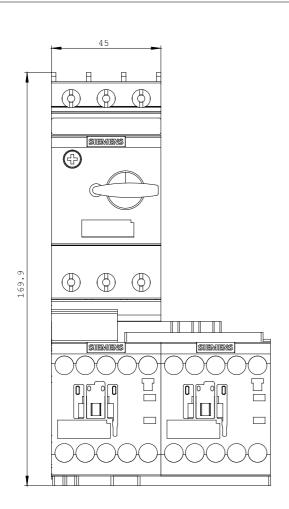
CAx-Online-Generator

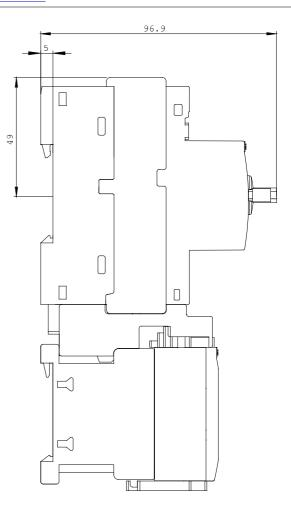
http://www.siemens.com/cax

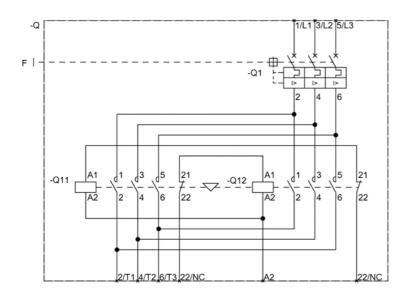
Service&Support (Manuals, Certificates, Characteristics, FAQs,...)

http://support.automation.siemens.com/WW/view/en/3RA2210-1DA15-2BB4/all

Image database (product images, 2D dimension drawings, 3D models, device circuit diagrams, ...) http://www.automation.siemens.com/bilddb/cax_en.aspx?mlfb=3RA2210-1DA15-2BB4







last change:

Oct 24, 2011