SIEMENS

Product data sheet

3RA2210-1BA15-2AP0



LOAD FEEDER FUSELESS REVERSING DUTY, AC 400V, SZ S00, 1.4. . .2A, AC 230V SCREW CONNECTION FOR RAIL-MOUNTING, TYPE OF COORDINATION 2, IQ = 150KA (ALSO FULFILLS TYPE OF COORDINATION 1) 1NC (CONTACTOR)

General technical data:		
Product brand name		SIRIUS
product designation		non-fused load feeders 3RA2
Design of the product		reversing starter
Size of the load feeder		S00
Protection class IP / on the front		IP20
Degree of pollution		3
Insulation voltage / rated value	V	690
Installation altitude / at a height over sea level / maximum	m	2,000
Ambient temperature		
during transport	°C	-55 80
during storage	°C	-55 80
during operating	°C	-20 60
Impulse voltage resistance / rated value	kV	6
Active power loss / per conductor / typical	W	2.3
Item designation		
 according to DIN 40719 extendable after IEC 204-2 / according to IEC 750 		Q
according to DIN EN 61346-2		Q
Type of assignement		2

Mechanical operating cycles as operating time / of the contactor		
• typical		10,000,000
Manufacturer article number		
 of the circuit-breakers included in the scope of supply 		<u>3RV2011-1BA10</u>
 of the contactor included in the scope of supply 		<u>3RT2015-1AP02</u>
• of the link module included in the scope of supply		3RA1921-1DA00
Design of the switching contact		mechanical
Type of the motor protection		bimetal
Adjustable response current		
 of the current-dependent overload release 	А	1.4 2
Communication:		
Product function / bus-communication		No
Protocol / will be supported		
AS interface protocol		No
PROFIBUS DP protocol		No
PROFINET protocol		No
Product extension / function module for communication		No

Main circuit:		
Number of poles / for main current circuit		3
Number of NC contacts / for main contacts		0
Number of NO contacts / for main contacts		3
Operating voltage / at AC-3 / rated value / maximum	V	690
Operating current		
• at AC-1 / at 400 V / rated value	А	2
• at AC-2 / at 400 V / rated value	А	1.9
• at AC-3 / at 400 V / rated value	А	1.9
• at AC-4 / at 400 V / rated value	А	1.9
Service power		
• at AC-2 / at 400 V / rated value	W	750
• at AC-3		
• at 400 V / rated value	W	750
• at 500 V / rated value	W	750
• at 690 V / rated value	W	1,100
• at AC-4 / at 400 V / rated value	W	750
Off-load operating frequency	1/h	10,000
Frequency of operation		
• at AC-1 / according to IEC 60947-6-2 / maximum	1/h	1,000
• at AC-2 / according to IEC 60947-6-2 / maximum	1/h	750

 at AC-3 / according to IEC 60947-6-2 / maximum 	1/h	750
at AC-4 / according to IEC 60947-6-2 / maximum	1/h	250
Control circuit:		
Type of voltage / of the controlled supply voltage		AC
Control supply voltage frequency		
• 1 / rated value	Hz	50
Control supply voltage / 1		
• at 50 Hz / for AC / rated value	V	230
• at 60 Hz / for AC / rated value	V	230
Apparent holding power / of the solenoid / for AC	V·A	4.2
Inductive power factor / with the pull-in power of the coil		0.25
Auxiliary circuit:		
Product extension / auxiliary switch		Yes
Number of NC contacts / for auxiliary contacts		1
Number of NO contacts / for auxiliary contacts		0
Number of change-over switches / for auxiliary contacts		0
Inputs/ Outputs:		
Number of digital inputs		0
Short-circuit:		
Product function / short circuit protection		Yes
Design of the short-circuit protection		circuit-breakers
Breaking capacity limit short-circuit current (lcu)		
• at 400 V / rated value	А	100,000
• at 500 V / rated value	А	100,000
• at 690 V / rated value		
	A	10,000
Installation/mounting/dimensions:	A	10,000
Installation/mounting/dimensions: Built in orientation	A	10,000 vertical
	A	
Built in orientation	A	vertical screw and snap-on mounting onto 35 mm standard
Built in orientation Type of mounting		vertical screw and snap-on mounting onto 35 mm standard mounting rail
Built in orientation Type of mounting Width	mm	vertical screw and snap-on mounting onto 35 mm standard mounting rail 90
Built in orientation Type of mounting Width Height	mm	vertical screw and snap-on mounting onto 35 mm standard mounting rail 90 170
Built in orientation Type of mounting Width Height Depth	mm	vertical screw and snap-on mounting onto 35 mm standard mounting rail 90 170
Built in orientation Type of mounting Width Height Depth Distance, to be maintained, to the ranks assembly	mm mm	vertical screw and snap-on mounting onto 35 mm standard mounting rail 90 170 97.1
Built in orientation Type of mounting Width Height Depth Distance, to be maintained, to the ranks assembly • forwards	mm mm mm	vertical screw and snap-on mounting onto 35 mm standard mounting rail 90 170 97.1 0

• sidewards	mm	0
Distance, to be maintained, to earthed part		
• forwards	mm	0
backwards	mm	0
• upwards	mm	20
downwards	mm	10
• sidewards	mm	9
Distance, to be maintained, conductive elements		
• forwards	mm	0
backwards	mm	0
• upwards	mm	20
downwards	mm	10
• sidewards	mm	9
Connections:		
Design of the electrical connection		

-	
for main current circuit	screw-type terminals
 for auxiliary and control current circuit 	screw-type terminals
Type of the connectable conductor cross-section	
• for main contacts	
• solid	2x (0.75 2.5 mm²), 2x 4 mm²
• stranded	2x (0.75 2.5 mm2), 2x 4 mm2
finely stranded	
 with conductor end processing 	2x (0.75 2.5 mm²)
for AWG conductors / for main contacts	2x (18 14), 2x 12
 for auxiliary contacts 	
• solid	2x (0.5 1.5 mm²), 2x (0.75 2.5 mm²), 2x 4 mm²
finely stranded	
 with conductor end processing 	2x (0.5 1.5 mm²), 2x (0.75 2.5 mm²)
 for AWG conductors / for auxiliary contacts 	2x (20 16), 2x (18 14), 2x 12
Certificates/approvals:	
Verification of suitability	CE / UL / CSA / CCC
Varification of suitability / ATEX	No

General Product Approval	For use in hazardous locations	Test Certificates	
ROSTEST	DEKRA EXAM, DMT	Manufacture	ŗ
Shipping Approval		other	
ABS PRS	RINA	Manufacture	<u>r other</u>
UL/CSA ratings			
yielded mechanical performance (hp)			
 for single-phase squirrel cage motors 			
• at 230 V / rated value		hp	0.125
 for three-phase squirrel cage motors 			
• at 460/480 V / rated value	• at 460/480 V / rated value		0.75
• at 575/600 V / rated value		hp	1
Operating current (FLA) / for three-phase se	quirrel cage motors		
• at 480 V / rated value		А	2
• at 600 V / rated value		А	2
Contact rating designation / for auxiliary co UL	ontacts / according to		A600 / Q600
Safety:			
B10 value / with high demand rate			
according to SN 31920			1,000,000
Failure rate (FIT value) / with low demand ra	ate		
according to SN 31920		FIT	250
Proportion of dangerous failures			
with low demand rate / according to SN 31920		%	40
• with high demand rate / according to SN 31920		%	75
T1 value / for proof test interval or service life			
according to IEC 61508		а	10
Protection against electrical shock			finger-safe
Further information:			
Information- and Downloadcenter (Catalogs, Brochures,)			

Information- and Downloadcenter (Catalogs, Brochures,...) http://www.siemens.com/industrial-controls/catalogs

Industry Mall (Online ordering system)

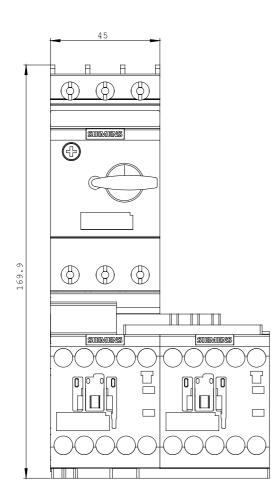
http://www.siemens.com/industrial-controls/mall

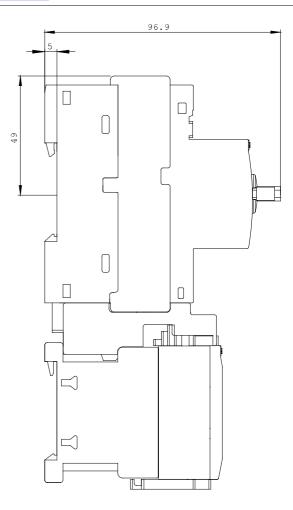
CAx-Online-Generator

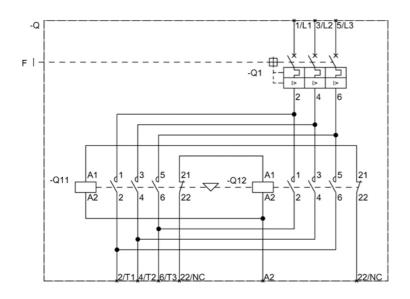
http://www.siemens.com/cax

Service&Support (Manuals, Certificates, Characteristics, FAQs,...) http://support.automation.siemens.com/WW/view/en/3RA2210-1BA15-2AP0/all

Image database (product images, 2D dimension drawings, 3D models, device circuit diagrams, ...) http://www.automation.siemens.com/bilddb/cax_en.aspx?mlfb=3RA2210-1BA15-2AP0







last change:

Oct 24, 2011