SIEMENS

Product data sheet

3RA2210-0ED15-2BB4



LOAD FEEDER FUSELESS REVERSING DUTY, AC 400V, SZ S00, 0.28. . .0.4A, DC 24V SCREW CONNECTION FOR BUSBAR SYSTEMS 60MM TYPE OF COORDINATION 2, IQ = 150KA (ALSO FULFILLS TYPE OF COORDINATION 1) 1NC (CONTACTOR)

General technical data:		
Product brand name		SIRIUS
product designation		non-fused load feeders 3RA2
Design of the product		reversing starter
Size of the load feeder		S00
Protection class IP / on the front		IP20
Degree of pollution		3
Insulation voltage / rated value	V	690
Installation altitude / at a height over sea level / maximum	m	2,000
Ambient temperature		
during transport	°C	-55 80
during storage	°C	-55 80
during operating	°C	-20 60
Impulse voltage resistance / rated value	kV	6
Active power loss / per conductor / typical	W	2
Item designation		
 according to DIN 40719 extendable after IEC 204-2 / according to IEC 750 		Q
according to DIN EN 61346-2		Q
Type of assignement		2

Mechanical operating cycles as operating time / of the contactor		
		40.000.000
• typical	-	10,000,000
Manufacturer article number		
 of the circuit-breakers included in the scope of supply 		3RV2011-0EA10
 of the contactor included in the scope of supply 		<u>3RT2015-1BB42</u>
 of the RS applied assembly kit 		8US1250-5AS10
 of the link module included in the scope of supply 		3RA1921-1DA00
 of the busbar adapter included in the scope of supply 		8US1251-5DS10
Design of the switching contact		mechanical
Type of the motor protection		bimetal
Adjustable response current		
• of the current-dependent overload release	А	0.28 0.4
Communication:		
Product function / bus-communication		No
Protocol / will be supported		
AS interface protocol		No
PROFIBUS DP protocol		No
PROFINET protocol		No
Product extension / function module for communication		No
Main circuit:		
Main circuit: Number of poles / for main current circuit		3

Number of poles / for main current circuit		3
Number of NC contacts / for main contacts	-	0
Number of NO contacts / for main contacts		3
Operating voltage / at AC-3 / rated value / maximum	V	690
Operating current		
• at AC-1 / at 400 V / rated value	А	0.4
• at AC-2 / at 400 V / rated value	А	0.3
• at AC-3 / at 400 V / rated value	А	0.3
• at AC-4 / at 400 V / rated value	А	0.3
Service power		
• at AC-2 / at 400 V / rated value	W	90
• at AC-3		
• at 400 V / rated value	W	90
• at 500 V / rated value	W	120
• at 690 V / rated value	W	120
• at AC-4 / at 400 V / rated value	W	90
Off-load operating frequency	1/h	10,000
Frequency of operation		

• at AC-1 / according to IEC 60947-6-2 / maximum	1/h	1,000
at AC-2 / according to IEC 60947-6-2 / maximum	1/h	750
at AC-3 / according to IEC 60947-6-2 / maximum	1/h	750
at AC-4 / according to IEC 60947-6-2 / maximum	1/h	250

Control circuit:		
Type of voltage / of the controlled supply voltage		DC
Control supply voltage frequency		
• 1 / rated value	Hz	0
Control supply voltage / 1		
for DC / rated value	V	24
Holding power / of the solenoid / for DC	W	4

Auxiliary circuit:		
Product extension / auxiliary switch		Yes
Number of NC contacts / for auxiliary contacts		1
Number of NO contacts / for auxiliary contacts		0
Number of change-over switches / for auxiliary contacts		0

Inputs/ Outputs:	
Number of digital inputs	0

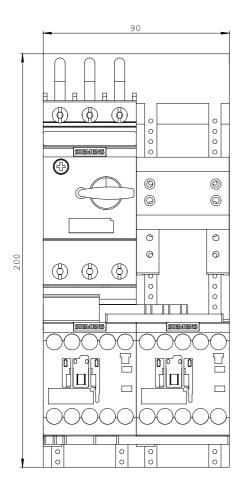
Short-circuit:		
Product function / short circuit protection		Yes
Design of the short-circuit protection		circuit-breakers
Breaking capacity limit short-circuit current (lcu)		
• at 400 V / rated value	А	100,000
• at 500 V / rated value	А	100,000
• at 690 V / rated value	А	100,000

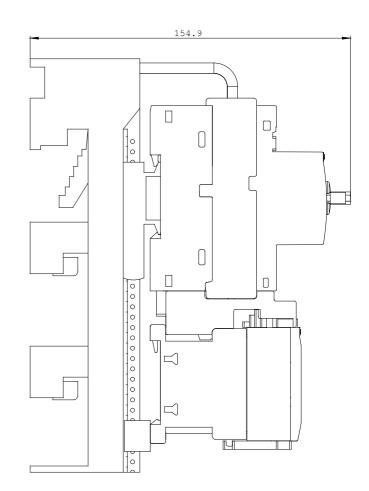
Installation/mounting/dimensions:		
Built in orientation		vertical
Type of mounting		for snapping onto 60 mm busbar systems
Width	mm	90
Height	mm	200
Depth	mm	155.1
Center line spacing	mm	60
Distance, to be maintained, to the ranks assembly		
forwards	mm	0
backwards	mm	0
• upwards	mm	20
downwards	mm	30

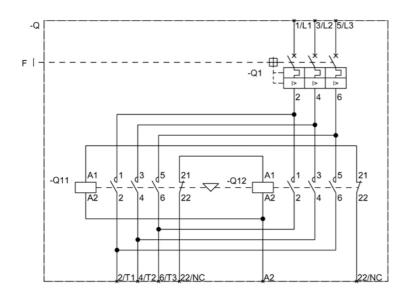
• sidewards	mm	0
Distance, to be maintained, to earthed part		
forwards	mm	0
backwards	mm	0
• upwards	mm	20
downwards	mm	10
• sidewards	mm	9
Distance, to be maintained, conductive elements		
forwards	mm	0
backwards	mm	0
• upwards	mm	20
downwards	mm	10
• sidewards	mm	9

Design of the electrical connection · for main current circuit screw-type terminals • for auxiliary and control current circuit screw-type terminals Type of the connectable conductor cross-section · for main contacts solid 2x (0.5 ... 1.5 mm²), 2x (0.75 ... 2.5 mm²), 2x (1 ... 4 mm²) stranded 2x (0.5 ... 1.5 mm2), 2x (0.75 ... 2.5 mm2), 2x (1 ... 4 mm2) • finely stranded • with conductor end processing 2x (0.5 ... 1.5 mm²), 2x (0.75 ... 2.5 mm²) • for AWG conductors / for main contacts 2x (20 ... 16), 2x (18 ... 14), 2x 12 · for auxiliary contacts solid 2x (0.5 ... 1.5 mm²), 2x (0.75 ... 2.5 mm²), 2x 4 mm² • finely stranded • with conductor end processing 2x (0.5 ... 1.5 mm²), 2x (0.75 ... 2.5 mm²) · for AWG conductors / for auxiliary contacts 2x (20 ... 16), 2x (18 ... 14), 2x 12 Certificates/approvals: CE / UL / CSA / CCC Verification of suitability Varification of suitability / ATEX No

General Product Approval	For use in hazardous locations	Test Certific	cates
ROSTEST UL	DEKRA EXAM, DMT	Manufacture	ŗ
Shipping Approval		other	
ABS PRS	RINA	Manufacture	<u>r</u> other
UL/CSA ratings			
Operating current (FLA) / for three-phase so	uirrel cage motors		
• at 480 V / rated value		А	0.4
• at 600 V / rated value		А	0.4
Contact rating designation / for auxiliary co UL	ntacts / according to		A600 / Q600
Safety:			
B10 value / with high demand rate			
according to SN 31920			1,000,000
Failure rate (FIT value) / with low demand ra	ite		
according to SN 31920		FIT	250
Proportion of dangerous failures			
 with low demand rate / according to SN 31 	920	%	40
• with high demand rate / according to SN 3	1920	%	75
T1 value / for proof test interval or service li	fe		
according to IEC 61508		а	10
Protection against electrical shock			finger-safe
Further information:			
Information- and Downloadcenter (Catalogs, Brochures,) http://www.siemens.com/industrial-controls/catalogs			
Industry Mall (Online ordering system) http://www.siemens.com/industrial-controls/mall			
CAx-Online-Generator http://www.siemens.com/cax			
Service&Support (Manuals, Certificates, Characteristics, FAQs,) http://support.automation.siemens.com/WW/view/en/3RA2210-0ED15-2BB4/all			
Image database (product images, 2D dimension drawings, 3D models, device circuit diagrams,) http://www.automation.siemens.com/bilddb/cax_en.aspx?mlfb=3RA2210-0ED15-2BB4			







last change:

Oct 24, 2011