
SIEMENS

Product data sheet

3RA2210-0DA15-2BB4



LOAD FEEDER FUSELESS REVERSING DUTY, AC 400V, SZ S00, 0.22...0.32A, DC 24V SCREW CONNECTION FOR RAIL-MOUNTING, TYPE OF COORDINATION 2, IQ = 150KA (ALSO FULFILLS TYPE OF COORDINATION 1) 1NC (CONTACTOR)

General technical data:		
Product brand name		SIRIUS
product designation		non-fused load feeders 3RA2
Design of the product		reversing starter
Size of the load feeder		S00
Protection class IP / on the front		IP20
Degree of pollution		3
Insulation voltage / rated value	V	690
Installation altitude / at a height over sea level / maximum	m	2,000
Ambient temperature		
during transport	°C	-55 80
during storage	°C	-55 80
during operating	°C	-20 60
Impulse voltage resistance / rated value	kV	6
Active power loss / per conductor / typical	W	2
Item designation		
 according to DIN 40719 extendable after IEC 204-2 / according to IEC 750 		Q
according to DIN EN 61346-2		Q
Type of assignement		2

Mechanical operating cycles as operating time / of the contactor		
• typical		10,000,000
Manufacturer article number		
• of the circuit-breakers included in the scope of supply		3RV2011-0DA10
 of the contactor included in the scope of supply 		<u>3RT2015-1BB42</u>
 of the link module included in the scope of supply 		3RA1921-1DA00
Design of the switching contact		mechanical
Type of the motor protection		bimetal
Adjustable response current		
of the current-dependent overload release	А	0.22 0.32
Communication:		
Product function / bus-communication		No
Protocol / will be supported	_	
AS interface protocol		No
PROFIBUS DP protocol		No
PROFINET protocol		No
Product extension / function module for communication		No
Main circuit:		

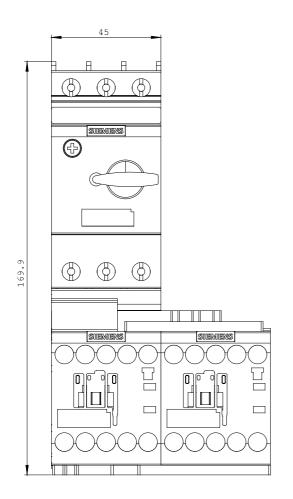
Main circuit:		
Number of poles / for main current circuit		3
Number of NC contacts / for main contacts		0
Number of NO contacts / for main contacts		3
Operating voltage / at AC-3 / rated value / maximum	V	690
Operating current	_	
• at AC-1 / at 400 V / rated value	А	0.32
• at AC-2 / at 400 V / rated value	А	0.3
• at AC-3 / at 400 V / rated value	А	0.3
• at AC-4 / at 400 V / rated value	А	0.3
Service power	_	
• at AC-2 / at 400 V / rated value	W	90
• at AC-3		
• at 400 V / rated value	W	90
• at 500 V / rated value	W	120
• at 690 V / rated value	W	120
• at AC-4 / at 400 V / rated value	W	90
Off-load operating frequency	1/h	10,000
Frequency of operation		
• at AC-1 / according to IEC 60947-6-2 / maximum	1/h	1,000
• at AC-2 / according to IEC 60947-6-2 / maximum	1/h	750

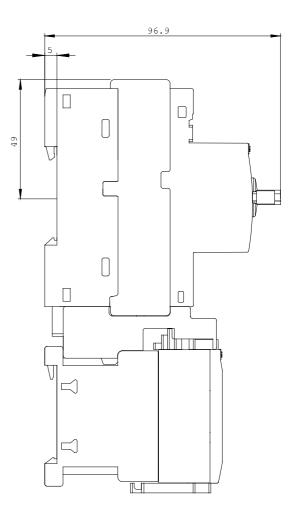
 at AC-3 / according to IEC 60947-6-2 / maximum 	1/h	750
at AC-4 / according to IEC 60947-6-2 / maximum	1/h	250
Control circuit:		
Type of voltage / of the controlled supply voltage		DC
Control supply voltage frequency		
• 1 / rated value	Hz	0
Control supply voltage / 1		
• for DC / rated value	V	24
Holding power / of the solenoid / for DC	W	4
Auxiliary circuit:		
Product extension / auxiliary switch		Yes
Number of NC contacts / for auxiliary contacts		1
Number of NO contacts / for auxiliary contacts		0
Number of change-over switches / for auxiliary contacts		0
Inputs/ Outputs:		
Number of digital inputs		0
Short-circuit:		
Product function / short circuit protection		Yes
Design of the short-circuit protection		circuit-breakers
Breaking capacity limit short-circuit current (lcu)		
• at 400 V / rated value	А	100,000
• at 500 V / rated value	А	100,000
• at 690 V / rated value	А	100,000
Installation/mounting/dimensions:		
Built in orientation		vertical
Type of mounting		screw and snap-on mounting onto 35 mm standard mounting rail
Width	mm	90
Height	mm	170
Depth	mm	97.1
Distance, to be maintained, to the ranks assembly		
• forwards	mm	0
backwards	mm	0
• upwards	mm	20
downwards	mm	30
• sidewards	mm	0
Distance, to be maintained, to earthed part		

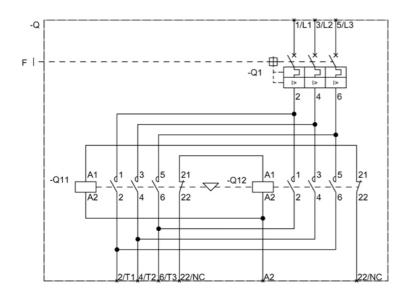
mm	0
mm	0
mm	20
mm	10
mm	9
mm	0
mm	0
mm	20
mm	10
mm	9
	mm mm mm mm mm mm

Design of the electrical connection		
for main current circuit		screw-type terminals
 for auxiliary and control current circuit 		screw-type terminals
Type of the connectable conductor cross-section		
• for main contacts		
• solid		2x (0.75 2.5 mm²), 2x 4 mm²
stranded		2x (0.75 2.5 mm2), 2x 4 mm2
finely stranded		
 with conductor end processing 		2x (0.75 2.5 mm²)
 for AWG conductors / for main contacts 		2x (18 14), 2x 12
for auxiliary contacts		
• solid		2x (0.5 1.5 mm²), 2x (0.75 2.5 mm²), 2x 4 mm²
finely stranded		
 with conductor end processing 		2x (0.5 1.5 mm²), 2x (0.75 2.5 mm²)
 for AWG conductors / for auxiliary contacts 		2x (20 16), 2x (18 14), 2x 12
Certificates/approvals:		
Verification of suitability		CE/UL/CSA/CCC
Varification of suitability / ATEX		No

General Product Approval	For use in hazardous locations	Test Certificates	
	DEKRA EXAM, DMT	Manufacture	ī
Shipping Approval		other	
ABS PRS	RINA	Manufacture	<u>r</u> <u>other</u>
UL/CSA ratings			
Operating current (FLA) / for three-phase sq	uirrel cage motors		
• at 480 V / rated value		А	0.32
• at 600 V / rated value		А	0.32
Contact rating designation / for auxiliary con UL	ntacts / according to		A600 / Q600
Safety:			
B10 value / with high demand rate			
according to SN 31920			1,000,000
Failure rate (FIT value) / with low demand ra	te		
according to SN 31920		FIT	250
Proportion of dangerous failures			
with low demand rate / according to SN 31	920	%	40
 with high demand rate / according to SN 3⁴ 	1920	%	75
T1 value / for proof test interval or service li	fe		
according to IEC 61508		а	10
Protection against electrical shock			finger-safe
Further information:			
Information- and Downloadcenter (Catalogs, Brochures,) http://www.siemens.com/industrial-controls/catalogs			
Industry Mall (Online ordering system) http://www.siemens.com/industrial-controls/mall			
CAx-Online-Generator http://www.siemens.com/cax			
Service&Support (Manuals, Certificates, Characteristics, FAQs,) http://support.automation.siemens.com/WW/view/en/3RA2210-0DA15-2BB4/all			
Image database (product images, 2D dimension drawings, 3D models, device circuit diagrams,) http://www.automation.siemens.com/bilddb/cax_en.aspx?mlfb=3RA2210-0DA15-2BB4			







last change: