SIEMENS

Product data sheet

3RB3016-2PB0



OVERLOAD RELAY 1...4 A FOR MOTOR PROTECTION SIZE S00,

CLASS 20 CONTACTOR ASS. MAIN CIRCUIT: SCREW CONN. AUX.CIRCUIT: SCREW CONN. MANUAL-AUTOM.-RESET

General technical data:		
Product brand name		SIRIUS
product designation		solid-state overload relay
Protection class IP / on the front		IP20
Insulation voltage / with degree of pollution 3 / rated value	V	690
Installation altitude / at a height over sea level / maximum	m	2,000
Ambient temperature		
during storage	°C	-40 80
during transport	°C	-40 80
during operating	°C	-25 60
Relative humidity		
during operating phase	/ %	95
EMC immunity to interference		
according to IEC 60947-1		corresponds to degree of severity 3
EMC emitted interference		
according to IEC 60947-1		CISPR 11, environment B (residential area)
Conductor-bound parasitic coupling BURST		
according to IEC 61000-4-4		2 kV (power ports), 1 kV (signal ports) corresponds to degree of severity 3 $$
Conductor-bound parasitic coupling conductor-earth SURGE		

according to IEC 61000-4-5		2 kV (line to earth) corresponds to degree of severity 3	
Conductor-bound parasitic coupling conductor-conductor SURGE			
according to IEC 61000-4-5		1 kV (line to line) corresponds to degree of severity 3	
Electrostatic discharge	-		
according to IEC 61000-4-2		6 kV contact discharge / 8 kV air discharge	
Field-bound parasitic coupling			
according to IEC 61000-4-3		10 V/m	
Resistance against shock	-	15g / 11 ms	
Impulse voltage resistance / rated value	kV	6	
Active power loss / total / typical	W	0.05	
Item designation	-		
 according to DIN 40719 extendable after IEC 204-2 / according to IEC 750 		F	
according to DIN EN 61346-2		F	
Size of overload relay		\$00	
Size of the contactor / can be combined / company-specific		\$00	
type of protection		PTB 09 ATEX 3001 Ex II (2) GD	
Type of assignement		2	
Trip class	-	CLASS 20	
Main circuit:			
Number of poles / for main current circuit		3	
Operating voltage / at AC-3 / rated value			
• maximum	V	690	
Operating current / at AC-3 / at 400 V			
• rated value	А	4	
Adjustable response current	-		
• of the current-dependent overload release	А	1 4	
Service power / for three-phase servomotors / at 400 V / at 50 Hz	-		
• for AC three-phase	kW	0.55 1.5	
Operating current / of the fuse link			
rated value	А	20	
Auxiliary circuit:			
Contact reliability / of the auxiliary contacts		acceptability for PLC control (17 V, 5 mA)	
Number of NC contacts / for auxiliary contacts		1	
Number of NO contacts / for auxiliary contacts		1	
Number of change-over switches / for auxiliary contacts		0	
Operating current / of the auxiliary contacts			
• at AC-15			

• at 24 V	А	4
• at 110 V	А	4
• at 120 V	А	4
• at 125 V	А	4
• at 230 V	А	3
• at DC-13		
• at 24 V	А	2
• at 60 V	А	1
• at 110 V	А	0.3
• at 125 V	А	0.3
• at 220 V	А	1

Short-circuit:

Design of the fuse link / for short-circuit protection of the	fuse gL/gG: 6 A
auxiliary switch / required	

Installation/mounting/dimensions:		
Built in orientation		any
Type of mounting		direct mounting
Width	mm	45
Height	mm	64.7
Depth	mm	72.5
Distance, to be maintained, to the ranks assembly		
forwards	mm	0
backwards	mm	0
• upwards	mm	0
downwards	mm	0
• sidewards	mm	0
Distance, to be maintained, to earthed part		
• forwards	mm	0
backwards	mm	0
• upwards	mm	0
downwards	mm	0
• sidewards	mm	6
Distance, to be maintained, conductive elements		
forwards	mm	0
backwards	mm	0
• upwards	mm	0
downwards	mm	0
• sidewards	mm	6

Connections:			
Design of the electrical connection			
for main current circuit		screw-type terminals	
 for auxiliary and control current circuit 		screw-type terminals	
Product function / removable terminal for auxiliary and control circuit		Yes	
Type of the connectable conductor cross-section			
for main contacts			
• solid		1x (0.5 4 mm²), 2x (0.5 1.5 mm²), mm²)	2x (0.75 4
• stranded		1x (0.5 1.5 mm²), 2x (0.5 1.5 mm²), 1x (0.75 4 mm²), 2x (0.75 4 mm²)	
finely stranded			
 with conductor end processing 		1x (0.5 2.5 mm²), 2x (0.5 2.5 mm²))
for AWG conductors / for main contacts		1x (20 12), 2x (20 12)	
for auxiliary contacts			
• solid		1x (0.5 4 mm²), 2x (0.5 1.5 mm²), mm²)	2x (0.75 2.5
finely stranded			
with conductor end processing		1x (0.5 1.5 mm²), 2x (0.5 1.5 mm²), 1x (0.5 2.5 mm²)	
 for AWG conductors / for auxiliary contacts 		1x (20 14), 2x (20 14)	
Certificates/approvals:			
Verification of suitability		UL/CSA	
• ATEX		Yes	
General Product Approval		For use in Test C hazardous locations	Certificates
CQC CSA ROSTEST		PTB Manuf	acturer
Shipping Approval		other	
ABS GL LRS	RMRS	Manufacturer	
UL/CSA ratings:			
Contact rating designation / for auxiliary contacts / according to UL		B600 / R300	
Reliability figures:			
Protection against electrical shock		finger-safe	
		J	

Information- and Downloadcenter (Catalogs, Brochures,...)

http://www.siemens.com/industrial-controls/catalogs

Industry Mall (Online ordering system)

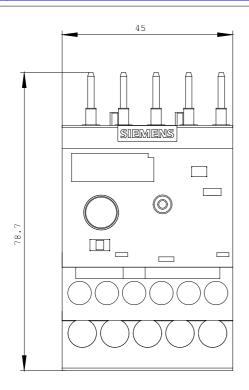
http://www.siemens.com/industrial-controls/mall

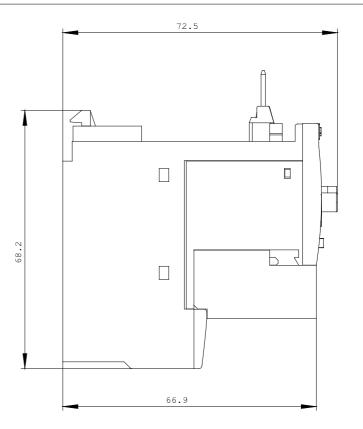
Cax online generator:

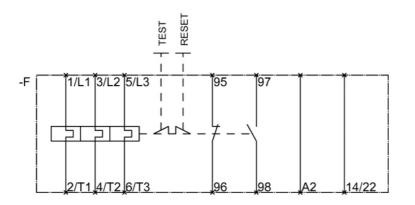
http://www.siemens.com/cax

Service&Support (Manuals, Certificates, Characteristics, FAQs,...) http://support.automation.siemens.com/WW/view/en/3RB3016-2PB0/all

Image database (product images, 2D dimension drawings, 3D models, device circuit diagrams, ...) http://www.automation.siemens.com/bilddb/cax_en.aspx?mlfb=3RB3016-2PB0







last change:

Oct 24, 2011