SIEMENS

Product data sheet 3RU2126-4CB1



OVERLOAD RELAY 17...22 A FOR MOTOR PROTECTION SZ S0,

CLASS 10,

STAND-ALONE INSTALLATION MAIN CIRCUIT: SCREW TERMINAL AUX. CIRCUIT: SCREW TERMINAL MANUAL-AUTOMATIC-RESET

General technical data:		
Product brand name		SIRIUS
product designation		3RU2 thermal overload relay
Protection class IP / on the front		IP20
Insulation voltage / with degree of pollution 3		
• rated value	V	690
Installation altitude / at a height over sea level / maximum	m	2,000
Ambient temperature		
during transport	°C	-55 80
during storage	°C	-55 80
during operating	°C	-40 70
Relative humidity		
during operating phase	/ %	90
Resistance against shock		8g / 10 ms
Impulse voltage resistance / rated value	kV	6
Active power loss / total / typical	W	6.2
Item designation		
 according to DIN 40719 extendable after IEC 204-2 / according to IEC 750 		F
according to DIN EN 61346-2		F

Trip class	CLASS 10
Type of assignement	2
Size of overload relay	S0
Size of the contactor / can be combined	
• company-specific	S0

Main circuit:		
Number of poles / for main current circuit		3
Operating voltage / at AC-3 / rated value		
• maximum	V	690
Operating current / at AC-3 / at 400 V		
rated value	Α	22
Service power / at AC-3		
• at 400 V / rated value	kW	11
at 500 V / rated value	kW	11
at 690 V / rated value	kW	18.5
Adjustable response current		
of the current-dependent overload release	Α	17 22
Operating current / of the fuse link / rated value	Α	63

Auxiliary circuit:		
Contact reliability / of the auxiliary contacts		< 1 error per 100 million operating cycles
Number of NC contacts / for auxiliary contacts		1
Number of NO contacts / for auxiliary contacts		1
Number of change-over switches / for auxiliary contacts		0
Operating current / of the auxiliary contacts		
• at AC-15		
• at 24 V	Α	3
• at 110 V	Α	3
• at 120 V	Α	3
• at 125 V	Α	3
• at 230 V	Α	2
• at 400 V	Α	1
• at DC-13		
• at 24 V	Α	1
• at 110 V	Α	0.22
• at 125 V	Α	0.22
• at 220 V	Α	0.11

Short-circuit:

Design of the fuse link / for short-circuit protection of the	
auxiliary switch / required	

fuse gG: 10 A

Built in orientation		vertical
Type of mounting		stand-alone installation
Width	mm	45
Height	mm	87
Depth	mm	73
Distance, to be maintained, to the ranks assembly		
• forwards	mm	0
• backwards	mm	0
• upwards	mm	6
• downwards	mm	6
• sidewards	mm	6
Distance, to be maintained, to earthed part		
• forwards	mm	0
• backwards	mm	0
• upwards	mm	6
• downwards	mm	6
• sidewards	mm	6
Distance, to be maintained, conductive elements		
• forwards	mm	0
• backwards	mm	0
• upwards	mm	6
• downwards	mm	6
• sidewards	mm	6
Connections:		
Design of the electrical connection		
for main current circuit		screw-type terminals
for auxiliary and control current circuit		screw-type terminals
Product function / removable terminal for auxiliary and control circuit		No
Type of the connectable conductor cross-section		
• for main contacts		
• solid		2x (1 2.5 mm2), 2x (2.5 10 mm2)
• stranded		2x (1.0 2.5 mm2), 2x (2.5 10 mm2)
• finely stranded		

• with conductor end processing

• for AWG conductors / for main contacts

2x (1 ... 2.5 mm2), 2x (2.5 ... 6 mm2), 1x 10 mm2

2x (16 ... 12), 2x (14 ... 8)

• for auxiliary contacts

• solid

• finely stranded

• with conductor end processing

• for AWG conductors / for auxiliary contacts

2x (0.5 ... 1.5 mm2), 2x (0.75 ... 2.5 mm2)

2x (0.5 ... 1.5 mm2), 2x (0.75 ... 2.5 mm2)

2x (20 ... 16), 2x (18 ... 14)

CE / UL / CSA

Certificates/approvals:

Verification of suitability

• ATEX No

General Product Approval For use in hazardous

locations

Test Certificates

cqc



ROSTEST



DEKRA EXAM, DMT

Manufacturer

Shipping Approval







GL







Shipping Approval

other



Manufacturer

Reliability figures:		
Mean time to failure (MTTF) / with high demand rate	а	2,280
Proportion of dangerous failures		
 with low demand rate / according to SN 31920 	%	50
with high demand rate / according to SN 31920	%	50
Failure rate (FIT value) / with low demand rate		
according to SN 31920	FIT	50
T1 value / for proof test interval or service life		
according to IEC 61508	а	20
Protection against electrical shock		finger-safe

Further information:

Information- and Downloadcenter (Catalogs, Brochures,...)

http://www.siemens.com/industrial-controls/catalogs

Industry Mall (Online ordering system)

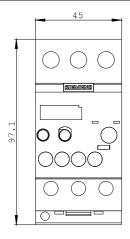
http://www.siemens.com/industrial-controls/mall

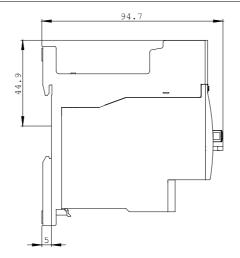
Cax online generator:

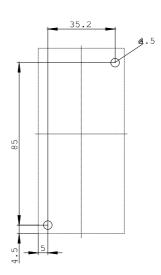
http://www.siemens.com/cax

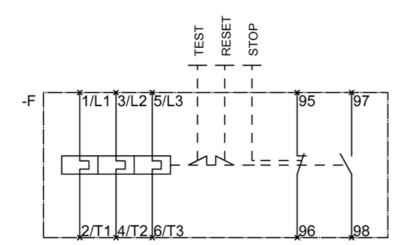
 $Image\ database\ (product\ images,\ 2D\ dimension\ drawings,\ 3D\ models,\ device\ circuit\ diagrams,\ ...)$

http://www.automation.siemens.com/bilddb/cax_en.aspx?mlfb=3RU2126-4CB1









last change: Oct 17, 2011