## **SIEMENS**

Product data sheet 3RU2116-0CC1



OVERLOAD RELAY 0.18...0.25 A FOR MOTOR PROTECTION SZ S00, CLASS 10, STAND-ALONE INSTALLATION MAIN CIRCUIT: SPRING TERMINAL AUX. CIRCUIT: SPRING TERMINAL MANUAL-AUTOMATIC-RESET

General technical data:			
Product brand name		SIRIUS	
product designation		3RU2 thermal overload relay	
Protection class IP / on the front		IP20	
Insulation voltage / with degree of pollution 3			
• rated value	V	690	
Installation altitude / at a height over sea level / maximum	m	2,000	
Ambient temperature			
during transport	°C	-55 80	
during storage	°C	-55 80	
during operating	°C	-40 70	
Relative humidity			
during operating phase	/ %	90	
Resistance against shock		8g / 10 ms	
Impulse voltage resistance / rated value	kV	6	
Active power loss / total / typical	W	4.1	
Item designation			
<ul> <li>according to DIN 40719 extendable after IEC 204-2 / according to IEC 750</li> </ul>		F	
according to DIN EN 61346-2		F	

Trip class	CLASS 10
Type of assignement	2
Size of overload relay	S00
Size of the contactor / can be combined	
• company-specific	S00

Main circuit:			
Number of poles / for main current circuit		3	
Operating voltage / at AC-3 / rated value			
• maximum	V	690	
Operating current / at AC-3 / at 400 V			
rated value	Α	0.25	
Service power / at AC-3			
• at 400 V / rated value	kW	0.06	
at 500 V / rated value	kW	0.09	
at 690 V / rated value	kW	0.12	
Adjustable response current			
of the current-dependent overload release	Α	0.18 0.25	
Operating current / of the fuse link / rated value	Α	1	

Auxiliary circuit:				
Contact reliability / of the auxiliary contacts	act reliability / of the auxiliary contacts			
Number of NC contacts / for auxiliary contacts		1		
Number of NO contacts / for auxiliary contacts		1		
Number of change-over switches / for auxiliary contacts		0		
Operating current / of the auxiliary contacts				
• at AC-15				
• at 24 V	Α	3		
• at 110 V	Α	3		
• at 120 V	Α	3		
• at 125 V	Α	3		
• at 230 V	Α	2		
• at 400 V	Α	1		
• at DC-13				
• at 24 V	Α	1		
• at 110 V	Α	0.22		
• at 125 V	Α	0.22		
• at 220 V	Α	0.11		

## Short-circuit:

Design of the fuse link / for short-circuit protection of the	
auxiliary switch / required	

fuse gG: 10 A

Built in orientation		vertical		
Type of mounting		stand-alone installation		
Width	mm	45		
Height	mm	87		
Depth	mm	73		
Distance, to be maintained, to the ranks assembly				
• forwards	mm	0		
• backwards	mm	0		
• upwards	mm	6		
• downwards	mm	6		
• sidewards	mm	6		
Distance, to be maintained, to earthed part				
• forwards	mm	0		
• backwards	mm	0		
• upwards	mm	6		
• downwards	mm	6		
• sidewards	mm	6		
Distance, to be maintained, conductive elements				
• forwards	mm	0		
• backwards	mm	0		
• upwards	mm	6		
• downwards	mm	6		
• sidewards	mm	6		
Connections:				
Design of the electrical connection				
for main current circuit		spring-loaded terminals		
for auxiliary and control current circuit		spring-loaded terminals		
Product function / removable terminal for auxiliary and control circuit		No		
Type of the connectable conductor cross-section				
• for main contacts				
• solid		2x (0.5 4 mm2)		
• stranded		2x (0.5 4 mm2)		

• finely stranded

• with conductor end processing

• without conductor final cutting

2 x (0.5 ... 2.5 mm2)

2x (0.5 ... 2.5 mm2)

• for AWG conductors / for main contacts	1x (20 12)
• for auxiliary contacts	
• solid	2x (0.5 2.5 mm2)
• finely stranded	
• with conductor end processing	2x (0.5 1.5 mm2)
• without conductor final cutting	2 x (0.5 1.5 mm2)
• for AWG conductors / for auxiliary contacts	2x (20 14)

To AVG conductor	15 / IOI auxillaly Co	Dillacis		ZX (ZU .	14)	
Certificates/approvals:						
Verification of suitabil	lity			CE / UL	_ / CSA	
• ATEX				No		
General Product App	proval				For use in hazardous locations	Test Certificates
coc	(SA)	ROSTEST			DEKRA EXAM, DMT	Manufacturer
Shipping Approval						
ABS	DNV DNV	G L @	Lloyd's Register LRS		PRS	RINA
Shipping Approval	other					

RMRS

Manufacturer

Reliability figures:				
а	2,280			
%	50			
%	50			
FIT	50			
а	20			
	finger-safe			
	% % FIT			

## Further information:

Information- and Downloadcenter (Catalogs, Brochures,...)

http://www.siemens.com/industrial-controls/catalogs

Industry Mall (Online ordering system)

http://www.siemens.com/industrial-controls/mall

## Cax online generator:

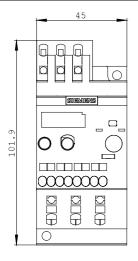
http://www.siemens.com/cax

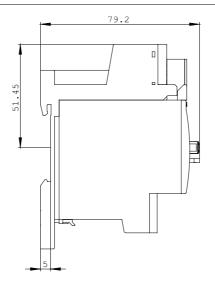
Service&Support (Manuals, Certificates, Characteristics, FAQs,...)

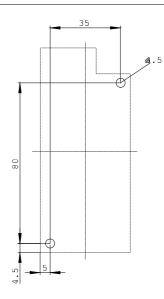
http://support.automation.siemens.com/WW/view/en/3RU2116-0CC1/all

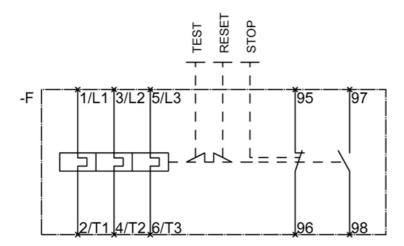
Image database (product images, 2D dimension drawings, 3D models, device circuit diagrams, ...)

http://www.automation.siemens.com/bilddb/cax\_en.aspx?mlfb=3RU2116-0CC1









last change: Oct 17, 2011