
Product data sheet



REV. COMB., AC3, 5.5KW/ 400V AC24V, 50/60HZ, 3-POLE, SZ S00 SCREW TERMINAL ELECTR. AND MECH. INTERLOCK

General technical data:		
Product brand name		SIRIUS
product designation		reversing contactor assembly 3RA23
Product function		reversing contactor
Size of the contactor		S00
Protection class IP / on the front		IP20
Degree of pollution		3
Insulation voltage / with degree of pollution 3 / rated value	V	690
Installation altitude / at a height over sea level / maximum	m	2,000
Ambient temperature		
during transport	°C	-55 80
during storage	°C	-55 80
during operating	°C	-25 60
Resistance against shock		9.8g / 5 ms and 5.9g / 10 ms
Impulse voltage resistance / rated value	kV	6
Active power loss / per conductor / typical	W	1.2
Item designation		
 according to DIN 40719 extendable after IEC 204-2 / according to IEC 750 		К
according to DIN EN 61346-2		Q

Manufacturer article number		
• 1 / of the contactor included in the scope of supply		3RT2017-1AB02
• 2 / of the contactor included in the scope of supply		3RT2017-1AB02
of the RS applied assembly kit		3RA2913-2AA1
Mechanical operating cycles as operating time		
of the main contacts / typical		10,000,000
of the auxiliary contacts / typical		10,000,000
of the contactor / typical		10,000,000
• of the contactor with added auxiliary switch block / typical		10,000,000
Communication:		
Product function		
• bus-communication		No
control circuit interface with IO link		No
Protocol / will be supported / AS interface protocol		No
Main circuit:		
Number of poles / for main current circuit		3
Number of NC contacts / for main contacts		0
Number of NO contacts / for main contacts		3
Operating voltage / at AC-3 / rated value / maximum	V	690
Operating current		
• at AC-1 / at 400 V		
• at 40 °C ambient temperature / rated value	Α	18
• at 60 °C ambient temperature / rated value	Α	16
• at AC-2 / at 400 V / rated value	Α	7
• at AC-3 / at 400 V / rated value	Α	12
• at AC-4 / at 400 V / rated value	Α	6.5
• with 1 current path / at DC-1		
• at 24 V / rated value	Α	20
• at 110 V / rated value	Α	2.1
• with 2 current paths in series / at DC-1		
• at 24 V / rated value	Α	20
• at 110 V / rated value	Α	12
• with 3 current paths in series / at DC-1		
• at 24 V / rated value	Α	20
• at 110 V / rated value	А	20
• with 1 current path / at DC-3 / at DC-5		
• at 24 V / rated value	Α	20
• at 110 V / rated value	Α	0.15

A A A kW	20 0.35 20 20 5.5
A A A	0.352020
A A	20 20
А	20
А	20
kW	5.5
kW	5.5
kW	5.5
kW	5.5
kW	5.5
kW	2
1/h	15
1/h	1,000
1/h	750
1/h	750
1/h	250
	kW kW 1/h 1/h 1/h

Control circuit:		
Design of activation		conventional
Type of voltage / of the controlled supply voltage		AC
Control supply voltage frequency		
• 1 / rated value	Hz	50
• 2 / rated value	Hz	60
Control supply voltage / 1		
• at 50 Hz / for AC / rated value	V	24
at 60 Hz / for AC / rated value	V	24
Operating range factor control supply voltage rated value / of the solenoid		
• at 50 Hz / for AC		0.8 1.1
• at 60 Hz / for AC		0.85 1.1
Apparent pull-in power / of the solenoid / for AC	V-A	37
Apparent holding power / of the solenoid / for AC	V-A	5.7
Inductive power factor		
with the pull-in power of the coil		0.8
with the pull-in power of the coil		0.28

Auxiliary circuit:	
Product extension / auxiliary switch	Yes

Contact reliability / of the auxiliary contacts		< 1 error per 100 million operating cycles
Number of NC contacts / for auxiliary contacts		
• per direction of rotation		0
• instantaneous switching		0
lagging switching		0
Number of NO contacts / for auxiliary contacts		
• per direction of rotation		0
• instantaneous switching		0
• leading switching		0
Operating current / of the auxiliary contacts		
• at AC-12 / maximum	Α	10
• at AC-15		
• at 230 V	Α	6
• at 400 V	Α	3
• at DC-12		
• at 48 V	Α	6
• at 60 V	Α	6
• at 110 V	Α	3
• at 220 V	Α	1
• at DC-13		
• at 24 V	Α	10
• at 48 V	Α	2
• at 60 V	Α	2
• at 110 V	Α	1
• at 220 V	Α	0.3

\circ		
Shor		
OHUL	UEVIIV	e Ullu

Design of the fuse link	
• for short-circuit protection of the main circuit	
with type of assignment 1 / required	gL/gG LV HRC 3NA, DIAZED 5SB, NEOZED 5SE: 35 A
at type of coordination 2 / required	gL/gG LV HRC 3NA, DIAZED 5SB, NEOZED 5SE: 20 A
• for short-circuit protection of the auxiliary switch / required	fuse gL/gG: 10 A

Installation/mounting/dimensions:		
Built in orientation		any
Type of mounting		screw and snap-on mounting onto 35 mm standard mounting rail
Width	mm	90
Height	mm	68
Depth	mm	73

Distance, to be maintained, to the ranks assembly		
• forwards	mm	6
• backwards	mm	0
• upwards	mm	6
• downwards	mm	6
• sidewards	mm	6
Distance, to be maintained, to earthed part		
• forwards	mm	6
• backwards	mm	0
• upwards	mm	6
downwards	mm	6
• sidewards	mm	6
Distance, to be maintained, conductive elements		
• forwards	mm	6
• backwards	mm	0
• upwards	mm	6
downwards	mm	6
• sidewards	mm	6

Connections:	
Design of the electrical connection	
for main current circuit	screw-type terminals
 for auxiliary and control current circuit 	screw-type terminals
Type of the connectable conductor cross-section	
• for main contacts	
• solid	2 x (0.5 1.5 mm²), 2 x (0.75 2.5 mm²), 2 x (0.5 4 mm²)
• stranded	2x (0.5 1.5 mm²), 2x (0.75 2.5 mm²), 2x (0.5 4 mm²)
• finely stranded	
 with conductor end processing 	2x (0.5 1.5 mm²), 2x (0.75 2.5 mm²)
• for AWG conductors / for main contacts	2x (20 16), 2x (18 14)
for auxiliary contacts	
• solid	2x (0.5 1.5 mm²), 2x (0.75 2.5 mm²)
• finely stranded	
 with conductor end processing 	2x (0.5 1.5 mm²), 2x (0.75 2.5 mm²)
• for AWG conductors / for auxiliary contacts	2x (20 16), 2x (18 14)

Certificates/approvals:		
Verification of suitability	CE / UL / CSA / CCC	

General Product Approval

Test Certificates



ROSTEST



Manufacturer

Shipping Approval













Shipping Approval

other



other

UL/CSA ratings		
yielded mechanical performance (hp)		
• for single-phase squirrel cage motors		
• at 110/120 V / rated value	hp	0.5
• at 230 V / rated value	hp	2
• for three-phase squirrel cage motors		
• at 200/208 V / rated value	hp	1.5
• at 220/230 V / rated value	hp	3
• at 460/480 V / rated value	hp	7.5
• at 575/600 V / rated value	hp	10
Operating current (FLA) / for three-phase squirrel cage motors		
• at 480 V / rated value	Α	11
• at 600 V / rated value	Α	11
Contact rating designation / for auxiliary contacts / according to UL		A600 / Q600

Safety:		
B10 value / with high demand rate		
according to SN 31920		1,000,000
Failure rate (FIT value) / with low demand rate		
according to SN 31920	FIT	100
Proportion of dangerous failures		
• with low demand rate / according to SN 31920	%	40
• with high demand rate / according to SN 31920	%	75
T1 value / for proof test interval or service life		
according to IEC 61508	а	20
Protection against electrical shock		finger-safe

Further information:

Information- and Downloadcenter (Catalogs, Brochures,...)

http://www.siemens.com/industrial-controls/catalogs

Industry Mall (Online ordering system)

http://www.siemens.com/industrial-controls/mall

CAx-Online-Generator

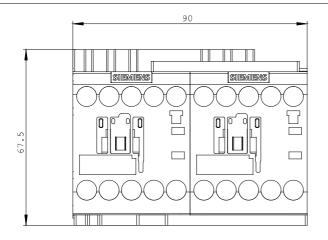
http://www.siemens.com/cax

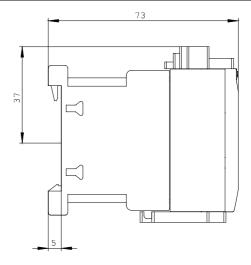
Service&Support (Manuals, Certificates, Characteristics, FAQs,...)

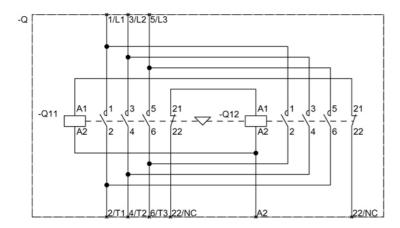
http://support.automation.siemens.com/WW/view/en/3RA2317-8XB30-1AB0/all

Image database (product images, 2D dimension drawings, 3D models, device circuit diagrams, ...)

http://www.automation.siemens.com/bilddb/cax_en.aspx?mlfb=3RA2317-8XB30-1AB0







last change: Oct 24, 2011