SIEMENS

Product data sheet 3NP1153-1DA12

Number of poles



3

FUSE-SWITCH-DISCONNECTOR 3-POLE, NH2, 400A MOUNTING PLATE CONSTRUCTION COVER LEVEL 70 MM FLAT CONNECTOR FUSE MONITORING ELECTRONIC, EFM 10

Similar to image

General technical details:			
product brand name	SENTRON		
Product designation	Fuse switch disconnector		
Fuse system	LV HRC fuse		
Installation size of fuse-link	NH1. NH2		
Installation size of disconnecting link	2 and 1		
Type from device	Auf- und Einbau		
Design of the product	3-pole		
Design of the operating mechanism	handle unit		
Type of the driving mechanism / motor drive	No		
Design of the safety monitoring	elektronisch EFM10		
Number of NC contacts / for auxiliary contacts	0		
Number of NO contacts / for auxiliary contacts	0		
Number of changeover contacts / for auxiliary contacts	0		
Design of the load switch / Strip form	No		
Product equipment / interlock	Yes		
Product feature / sealable	Yes		
Product component			

phase failure monitoring		No
undervoltage release mechanism		No
undervoltage release with leading contact		No
trip indicator		Yes
Acceptability for application		
switch disconnector		Yes
emergency stop switch		No
main switch		No
safety cut-out switch		Yes
maintenance/repair switch		Yes
Product function		
fuse monitoring		Yes
overvoltage protection monitoring		No
Product extension		
auxiliary switch		Yes
• optional		
phase failure monitoring		Yes
voltage trigger		No
overvoltage protection monitoring		Yes
 locking capability 		Yes
motor drive		No
Continuous current		
rated value	Α	400
• at 35 °C / rated value	Α	400
• at 40 °C / rated value	Α	400
• at 45 °C / rated value	Α	392
• at 50 °C / rated value	Α	372
• at 55 °C / rated value	Α	356
Operating current		
• at AC-21 B		
• at 400 V / rated value	Α	400
• at 500 V / rated value	Α	400
• at 690 V / rated value	Α	400
• at AC-22 B		
• at 400 V / rated value	Α	400
• at 500 V / rated value	Α	400
• at 690 V / rated value	Α	400
• at AC-23 B		
• at 400 V / rated value	Α	400
• at 500 V / rated value	Α	315

• at 690 V / rated value	Α	125
with capacitive load		
• at 400 V / maximum	Α	72
• at 500 V / maximum	Α	55
Let-through current		
with speedy activation / maximum permissible	kA	40
with closed switch / maximum permissible	kA	40
Conditional short-circuit current (Iq)		
rated value	kA	80
• at 500 V / with AC / with speedy activation / rated value	kA	80
• at 690 V / with AC / with speedy activation / rated value	kA	50
with closed switch		
• at 500 V / with AC / rated value	kA	100
• at 690 V / with AC / rated value	kA	100
Tension d'emploi		
• for AC / rated value	V	230 690
Power factor		
• at AC-21 B		0.95
• at AC-22 B		0.65
• at AC-23 B		0.35
with capacitive load		-0.25
Active power loss / maximum	W	34
Insulation voltage / rated value	V	690
Impulse voltage resistance / rated value	kV	8
I2t value / with closed switch / maximum permissible	kA ² ·s	2,150
Item designation		
according to DIN EN 61346-2		Q
according to DIN EN 81346-2		Q

Connection elements and terminals:				
Design of the electrical connection / for main current circuit flat connector				
Conductor cross section that can be connected / for main contacts				
single- or multi-stranded	mm²	25 240		
• stranded	mm²	25 240		
Tightening torque				
with screw-type terminals	N·m	10 12		
Arrangement of electrical connectors / for main current circuit		sonstige		

Degree of protection and safety class:	
IP degree of protection	

• open	IP20
• on the front	IP40
with closed switch	
without cover or cable lug cover	IP30
• with cover or cable lug cover	IP40
Degree of pollution	3
Mechanical operating cycles as operating time / typical	1,000

Ambient conditions:			
Ambient temperature			
during operating	°C	-25 +55	
during storage	°C	-50 + 80	

Installation/mounting/dimensions:			
Mounting type		floor mounting	
rail mounting		No	
front mounting		No	
front mounting with central attachment		No	
front mounting with 4-hole attachment		No	
floor mounting		Yes	
mounting position		waagerecht oder senkrecht	
Width	mm	209.4	
Height	mm	306	
Depth	mm	161.6	
Net weight	kg	4.35	

Certificates/approvals:

General Product A	Approval			Declaration of Conformity	Test Certificates
(W)	P	(UL)	A1 °	C€	Type Test Certificates/Test Report

UR

EG-Konf.

Shipping Approval



ccc



GOST





Further information:

Information- and Downloadcenter (Catalogs, Brochures,...)

http://www.siemens.com/lowvoltage/catalogs

Industry Mall (Online ordering system)

https://eb.automation.siemens.com/mall/en/WW/Catalog/Product/3NP1153-1DA12

Service&Support (Manuals, Certificates, Characteristics, FAQs,...)

http://support.automation.siemens.com/WW/view/en/3NP1153-1DA12/all

 $Image\ database\ (product\ images,\ 2D\ dimension\ drawings,\ 3D\ models,\ device\ circuit\ diagrams,\ ...)$

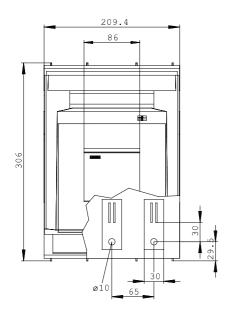
http://www.automation.siemens.com/bilddb/cax_en.aspx?mlfb=3NP1153-1DA12

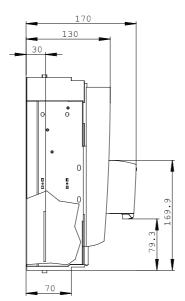
CAx-Online-Generator

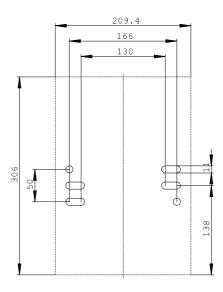
http://www.siemens.com/cax

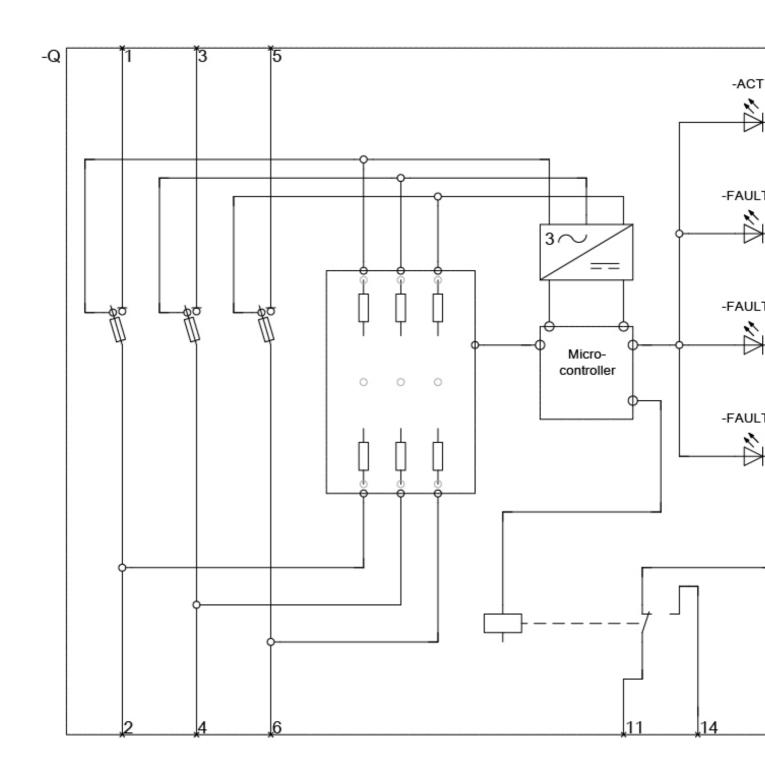
Tender specifications

Datanorm GAEB81 GAEB83 RTF TXT









last change: Mar 17, 2014