SIEMENS

Product data sheet 3NP1143-1BC23

Number of poles



3

FUSE-SWITCH-DISCONNECTOR 3-POLE, NH1, 250A 60MM BUSBAR SYSTEM COVER LEVEL 32/70 MM BOX TERMINAL FUSE MONITORING ELECTRONIC, EFM 20

Similar to image

General technical details:	
product brand name	SENTRON
Product designation	Fuse switch disconnector
Fuse system	LV HRC fuse
Installation size of fuse-link	NH0, NH1
Installation size of disconnecting link	1 and 0
Type from device	Zum Aufschnappen auf Sammelschienensystem Siemens 8US 60 mm
Design of the product	3-pole
Busbar design	Sammelschienendicke 5 oder 10 mm
Design of the operating mechanism	handle unit
Type of the driving mechanism / motor drive	No
Design of the safety monitoring	elektronisch EFM20
Number of NC contacts / for auxiliary contacts	0
Number of NO contacts / for auxiliary contacts	0
Number of changeover contacts / for auxiliary contacts	0
Design of the load switch / Strip form	No
Product equipment / interlock	Yes

Product feature / sealable		Yes
Product component		
phase failure monitoring		Yes
undervoltage release mechanism		No
undervoltage release with leading contact		No
trip indicator		Yes
Acceptability for application		
switch disconnector		Yes
emergency stop switch		No
main switch		No
safety cut-out switch		Yes
maintenance/repair switch		Yes
Product function		
fuse monitoring		Yes
overvoltage protection monitoring		Yes
Product extension		
auxiliary switch		Yes
• optional		
voltage trigger		No
locking capability		Yes
motor drive		No
Continuous current		
rated value	Α	250
• at 35 °C / rated value	Α	250
• at 40 °C / rated value	Α	245
• at 45 °C / rated value	Α	240
• at 50 °C / rated value	Α	233
• at 55 °C / rated value	Α	233
Operating current		
• at AC-21 B		
at 400 V / rated value	Α	250
at 500 V / rated value	Α	250
• at 690 V / rated value	Α	250
• at AC-22 B		
• at 400 V / rated value	Α	250
at 500 V / rated value	Α	250
at 690 V / rated value	Α	250
• at AC-23 B		
• at 400 V / rated value	Α	250
• at 500 V / rated value	Α	200

• at 690 V / rated value	Α	100
with capacitive load		
• at 400 V / maximum	Α	72
• at 500 V / maximum	Α	55
Let-through current		
• with speedy activation / maximum permissible	kA	25
• with closed switch / maximum permissible	kA	32
Conditional short-circuit current (Iq)		
rated value	kA	80
• at 500 V / with AC / with speedy activation / rated value	kA	80
• at 690 V / with AC / with speedy activation / rated value	kA	50
with closed switch		
• at 500 V / with AC / rated value	kA	120
• at 690 V / with AC / rated value	kA	100
Tension d'emploi		
• for AC / rated value	V	230 690
Power factor		
• at AC-21 B		0.95
• at AC-22 B		0.65
• at AC-23 B		0.45
with capacitive load		-0.25
Active power loss / maximum	W	23
Insulation voltage / rated value	V	690
Impulse voltage resistance / rated value	kV	8
I2t value / with closed switch / maximum permissible	kA ² ·s	780
Item designation		
according to DIN EN 61346-2		Q
according to DIN EN 81346-2		Q
Connection elements and terminals:		
Design of the electrical connection / for main current circuit		box terminals
Conductor cross section that can be connected / for main contacts		
		=0 .0=

Connection elements and terminals:		
Design of the electrical connection / for main current circuit		box terminals
Conductor cross section that can be connected / for main contacts		
single- or multi-stranded	mm²	70 185
• stranded	mm²	70 185
Type of connectable conductor cross-sections / of laminated conductors		
• maximum		10 x 20 mm
Tightening torque		
with screw-type terminals	N·m	10 10
Arrangement of electrical connectors / for main current circuit		sonstige

Degree of protection and safety class:	
IP degree of protection	
• open	IP20
on the front	IP40
with closed switch	
without cover or cable lug cover	IP30
with cover or cable lug cover	IP40
Degree of pollution	3
Mechanical operating cycles as operating time / typical	1,600

Ambient conditions:		
Ambient temperature		
during operating	°C	-25 +55
during storage	°C	-50 +80

Installation/mounting/dimensions:		
Mounting type		busbar mounting
• rail mounting		Yes
front mounting		No
front mounting with central attachment		No
front mounting with 4-hole attachment		No
floor mounting		No
mounting position		waagerecht oder senkrecht
Width	mm	183.7
Height	mm	306
Depth	mm	172.3
Largeur		
• du jeu de barres	mm	12 30
Center line spacing	mm	60
Net weight	kg	2.99

Certificates/approvals: General Product Approval Declaration of Conformity Test Certificates Type Test Certificates/Test Report Shipping Approval

GL

LRS

Further information:

Information- and Downloadcenter (Catalogs, Brochures,...)

http://www.siemens.com/lowvoltage/catalogs

Industry Mall (Online ordering system)

https://eb.automation.siemens.com/mall/en/WW/Catalog/Product/3NP1143-1BC23

Service&Support (Manuals, Certificates, Characteristics, FAQs,...)

http://support.automation.siemens.com/WW/view/en/3NP1143-1BC23/all

Image database (product images, 2D dimension drawings, 3D models, device circuit diagrams, ...)

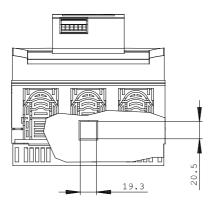
http://www.automation.siemens.com/bilddb/cax_en.aspx?mlfb=3NP1143-1BC23

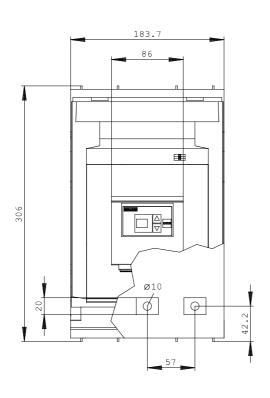
CAx-Online-Generator

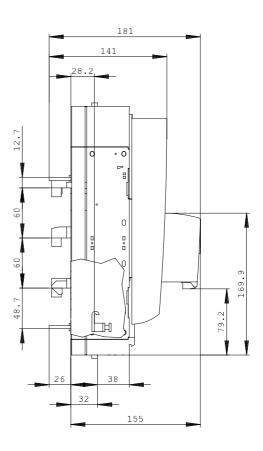
http://www.siemens.com/cax

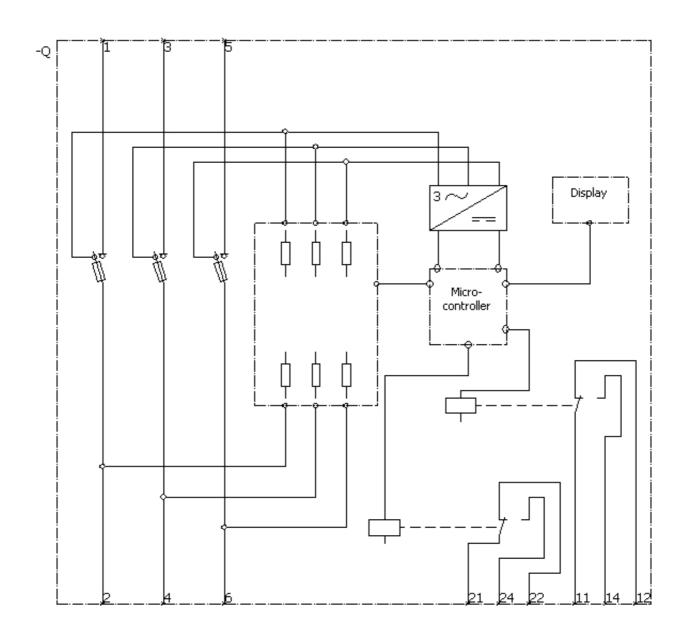
Tender specifications

Datanorm GAEB81 GAEB83 RTF TXT









last change: Mar 31, 2014