SIEMENS

Product data sheet 3NP1123-1BB22

Number of poles



3

FUSE-SWITCH-DISCONNECTOR 3-POLE, NH000, 160A 40MM BUSBAR SYSTEM COVER LEVEL 32/70 MM BOX TERMINAL FUSE MONITORING ELECTRONIC, EFM 10

Similar to image

General technical details:			
product brand name	SENTRON		
Product designation	Fuse switch disconnector		
Fuse system	LV HRC fuse		
Installation size of fuse-link	NH000		
Installation size of disconnecting link	000		
Type from device	Zum Aufschnappen auf Sammelschienensystem Siemens 8US 40 mm		
Design of the product	3-pole		
Busbar design	Sammelschienendicke 5 oder 10 mm		
Design of the operating mechanism	handle unit		
Type of the driving mechanism / motor drive	No		
Design of the safety monitoring	elektronisch EFM10		
Number of NC contacts / for auxiliary contacts	0		
Number of NO contacts / for auxiliary contacts	0		
Number of changeover contacts / for auxiliary contacts	0		
Design of the load switch / Strip form	No		
Product equipment / interlock	Yes		

Product feature / sealable		Yes
Product component		
phase failure monitoring		No
undervoltage release mechanism		No
undervoltage release with leading contact		No
trip indicator		Yes
Acceptability for application		
switch disconnector		Yes
emergency stop switch		No
main switch		No
safety cut-out switch		Yes
maintenance/repair switch		Yes
Product function		
fuse monitoring		Yes
overvoltage protection monitoring		No
Product extension		
auxiliary switch		Yes
• optional		
phase failure monitoring		Yes
voltage trigger		No
overvoltage protection monitoring		Yes
locking capability		Yes
motor drive		No
Continuous current		
rated value	Α	100
• at 35 °C / rated value	Α	160
• at 40 °C / rated value	Α	150
• at 45 °C / rated value	Α	140
• at 50 °C / rated value	Α	130
• at 55 °C / rated value	Α	120
Operating current		
• at AC-21 B		
• at 400 V / rated value	Α	160
• at 500 V / rated value	Α	160
• at 690 V / rated value	Α	160
• at AC-22 B		
• at 400 V / rated value	Α	160
• at 500 V / rated value	Α	125
• at 690 V / rated value	Α	50
• at AC-23 B		

at 400 V / rated value	Α	160
at 500 V / rated value	Α	40
at 690 V / rated value	Α	25
with capacitive load		
• at 400 V / maximum	Α	72
• at 500 V / maximum	Α	55
Let-through current		
• with speedy activation / maximum permissible	kA	10
• with closed switch / maximum permissible	kA	15
Conditional short-circuit current (Iq)		
• rated value	kA	80
• at 500 V / with AC / with speedy activation / rated value	kA	80
• at 690 V / with AC / with speedy activation / rated value	kA	80
with closed switch		
• at 500 V / with AC / rated value	kA	120
• at 690 V / with AC / rated value	kA	120
Tension d'emploi		
• for AC / rated value	V	230 690
Power factor		
• at AC-21 B		0.95
• at AC-22 B		0.65
• at AC-23 B		0.45
with capacitive load		-0.25
Active power loss / maximum	W	9
Insulation voltage / rated value	V	690
Impulse voltage resistance / rated value	kV	8
I2t value / with closed switch / maximum permissible	kA²·s	56
Item designation		
according to DIN EN 61346-2		Q
according to DIN EN 81346-2		Q

Connection elements and terminals:				
Design of the electrical connection / for main current circuit		box terminals		
Conductor cross section that can be connected / for main contacts				
single- or multi-stranded	mm²	1.5 50		
• stranded	mm²	1.5 50		
stranded wire / with conductor end processing	mm²	1.5 35		
Type of connectable conductor cross-sections / of laminated conductors				
• maximum		8 x 8 mm		

Tightening torque			
with screw-type terminals	N·m	10 12	
Arrangement of electrical connectors / for main current circuit		sonstige	
Degree of protection and safety class:			
IP degree of protection			
• open		IP20	
• on the front		IP40	
with closed switch			
 without cover or cable lug cover 		IP30	
 with cover or cable lug cover 		IP40	
Degree of pollution		3	
Mechanical operating cycles as operating time / typical		2,000	
Ambient conditions:			
Ambient temperature			
during operating	°C	-25 +55	
during storage	°C	-50 + 80	
Installation/mounting/dimensions:			
Mounting type		busbar mounting	
• rail mounting		Yes	
• front mounting		No	
 front mounting with central attachment 		No	
• front mounting with 4-hole attachment		No	
floor mounting		No	
mounting position		waagerecht oder senkrecht	
Width	mm	88.8	
Height	mm	211.4	
Depth	mm	169.2	
Largeur			
• du jeu de barres	mm	12 15	
Center line spacing	mm	40	
Net weight	kg	0.94	
Certificates/approvals:			

General Product Approval

Declaration of Conformity













CB
Test Certificates

Shipping Approval

Type Test
Certificates/Test
Report







LRS

Further information:

Information- and Downloadcenter (Catalogs, Brochures,...)

http://www.siemens.com/lowvoltage/catalogs

Industry Mall (Online ordering system)

https://eb.automation.siemens.com/mall/en/WW/Catalog/Product/3NP1123-1BB22

Service&Support (Manuals, Certificates, Characteristics, FAQs,...)

http://support.automation.siemens.com/WW/view/en/3NP1123-1BB22/all

Image database (product images, 2D dimension drawings, 3D models, device circuit diagrams, ...)

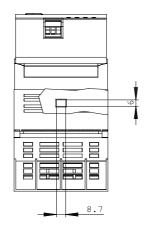
http://www.automation.siemens.com/bilddb/cax_en.aspx?mlfb=3NP1123-1BB22

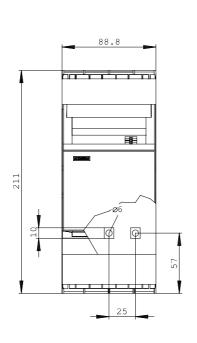
CAx-Online-Generator

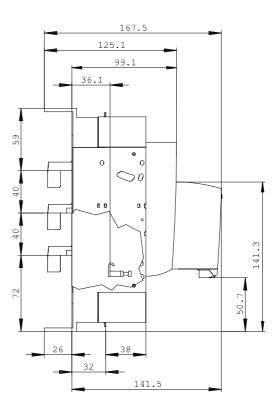
http://www.siemens.com/cax

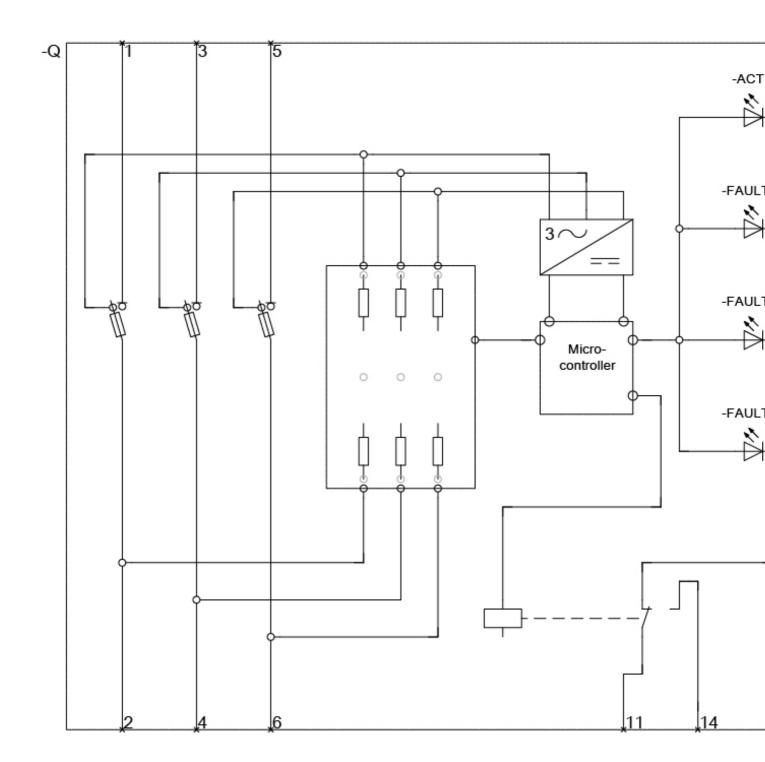
Tender specifications

Datanorm GAEB81 GAEB83 RTF TXT









last change: Mar 31, 2014