SIEMENS

Product data sheet

3RV2811-0DD10



CIRCUIT-BREAKER SZ S00, FOR TRANSFORMER PROTECTION, WITH APPROBATION CIRCUIT-BREAKER UL 489. CSA C22.2 NO.5-02. A-RELEASE 0.32 A, N-RELEASE 6.5 A, SCREW CONNECTION, STANDARD SW. CAPACITY

| General technical data: | | | |
|--|----|----------------------|--|
| Product brand name | | SIRIUS | |
| product designation | | 3RV2 circuit breaker | |
| Size of the circuit-breaker | | S00 | |
| Protection class IP / on the front | | IP20 | |
| Degree of pollution | | 3 | |
| Installation altitude / at a height over sea level / maximum | m | 2,000 | |
| Ambient temperature | | | |
| during storage | °C | -50 80 | |
| during operating | °C | -20 60 | |
| during transport | °C | -50 80 | |
| Resistance against shock | | 25g / 11 ms | |
| Impulse voltage resistance / rated value | kV | 6 | |
| Insulation voltage / rated value | V | 690 | |
| Active power loss / total / typical | W | 5 | |
| Item designation | | | |
| according to DIN 40719 extendable after IEC 204-2 / according to IEC 750 | | F | |
| according to DIN EN 61346-2 | | F | |
| Mechanical operating cycles as operating time | | | |

| of the main contacts / typical | | 100,000 |
|--|-----|-----------------|
| of the auxiliary contacts / typical | | 100,000 |
| Type of the driving mechanism / motor drive | | No |
| Design of the operating mechanism | | selector switch |
| Product function | | |
| overload protection | | Yes |
| phase disturbance recognition | | No |
| Product component | | |
| auxiliary switch | | No |
| undervoltage release mechanism | | No |
| • trip indicator | | No |
| Product extension / optional / motor drive | | No |
| Main circuit: | | |
| Number of poles / for main current circuit | | 3 |
| Operating voltage / at AC-3 / rated value / maximum | V | 690 |
| Operating current / at AC-3 / at 400 V / rated value | А | 0.3 |
| Service power / at AC-3 | | |
| • at 400 V / rated value | W | 90 |
| • at 500 V / rated value | W | 120 |
| • at 690 V / rated value | W | 120 |
| Frequency of operation / at AC-3 / according to IEC 60947-6-2 / maximum | 1/h | 15 |
| Arrangement of electrical connectors / for main current circuit | | Top and bottom |
| Adjustable response current | | |
| of the current-dependent overload release | А | 0.32 0.32 |
| Service power / at AC-3 / at 230 V / rated value | W | 40 |
| Continuous current / rated value | А | 0.32 |
| Auxiliary circuit: | | |
| Product extension / auxiliary switch | | Yes |
| Number of NC contacts / for auxiliary contacts / instantaneous switching | _ | 0 |
| Number of NO contacts / for auxiliary contacts / instantaneous switching | | 0 |
| Number of change-over switches / for auxiliary contacts | | 0 |
| Inputs/ Outputs: | | |
| Number of digital inputs | | 0 |
| Short-circuit: | | |
| Breaking capacity limit short-circuit current (lcu) | | |
| | | |

| at 400 V / rated value at 500 V / rated value at 690 V / rated value Breaking capacity limit short-circuit current (Icu) / at 480 AC | A A A | 100,000 100,000 | | |
|--|-------------|--|--|--|
| • at 690 V / rated value Breaking capacity limit short-circuit current (Icu) / at 480 AC | | | | |
| Breaking capacity limit short-circuit current (Icu) / at 480 AC | А | | | |
| | | 100,000 | | |
| Y/277 V / according to UL 489 / rated value | A | 65,000 | | |
| Design of the overcurrent release and short-circuit release | | thermomagnetic | | |
| Installation/mounting/dimensions: | | | | |
| Built in orientation | | any | | |
| Type of mounting | | screw and snap-on mounting onto 35 mm standard mounting rail according to DIN EN 60715 | | |
| Width | mm | 45 | | |
| Height | mm | 144 | | |
| Depth | mm | 91 | | |
| Distance, to be maintained, to the ranks assembly | | | | |
| forwards | mm | 0 | | |
| backwards | mm | 0 | | |
| • upwards | mm | 50 | | |
| downwards | mm | 50 | | |
| • sidewards | mm | 0 | | |
| Distance, to be maintained, to earthed part | | | | |
| • forwards | mm | 0 | | |
| backwards | mm | 0 | | |
| • upwards | mm | 50 | | |
| • sidewards | mm | 30 | | |
| downwards | mm | 50 | | |
| Distance, to be maintained, conductive elements | | | | |
| • forwards | mm | 0 | | |
| backwards | mm | nm 0 | | |
| • upwards | mm | 50 | | |
| downwards | mm | 50 | | |
| • sidewards | mm | 30 | | |
| Connections: | | | | |
| Product function | | | | |
| removable terminal for main circuit | | No | | |
| removable terminal for auxiliary and control circuit | | No | | |
| Design of the electrical connection | | | | |
| for main current circuit | | screw-type terminals | | |
| Type of the connectable conductor cross-section | | | | |
| for main contacts | | | | |

| • solid | | | | 2x (1 10 mm2) | |
|-------------------------------------|----------------------------|---------------------|-----|----------------|------|
| stranded | | | | 1.5 25 mm² | |
| finely strand | led | | | | |
| with conc | luctor end processing | | | 2x (1 16 mm2) | |
| for AWG condu | uctors / for main contacts | 3 | | 2x (14 10) | |
| Certificates/app | rovals: | | | | |
| Verification of sui | tability | | | CE / UL / CSA | |
| für Staubexplos | sionsschutz für Zone 21 | /22 | | no | |
| for gas explosi | on protection for zone 1/ | 2 | | no | |
| General Product | Approval | | | Test Certifica | tes |
| coc | (SA) | <u>ROSTEST</u> | | Manufacturer | |
| Shipping Approv | /al | | | | |
| ABS | GL | Llovd's Register | PRS | RINA | RMRS |
| other | | | | | |
| <u>Manufacturer</u> | other | | | | |

| Safety: | | | |
|--|-----|-------------|--|
| B10 value / with high demand rate | | | |
| according to SN 31920 | | 50,000 | |
| T1 value / for proof test interval or service life | | | |
| according to IEC 61508 | а | 10 | |
| Failure rate (FIT value) / with low demand rate | | | |
| according to SN 31920 | FIT | 50 | |
| Proportion of dangerous failures | | | |
| with low demand rate / according to SN 31920 | % | 40 | |
| with high demand rate / according to SN 31920 | % | 40 | |
| Protection against electrical shock | | finger-safe | |

VDE

Further information:

Information- and Downloadcenter (Catalogs, Brochures,...) http://www.siemens.com/industrial-controls/catalogs

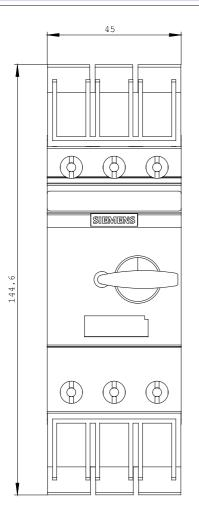
Industry Mall (Online ordering system)

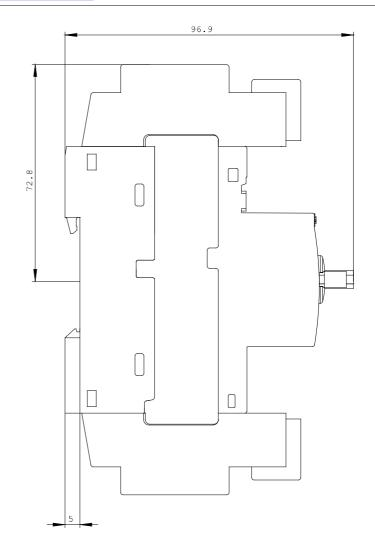
http://www.siemens.com/industrial-controls/mall

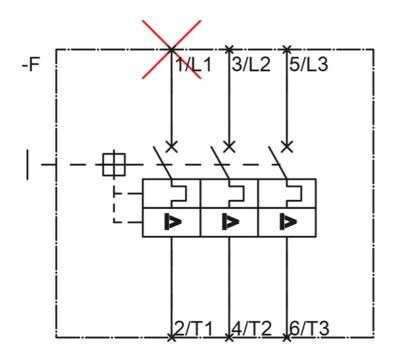
CAx-Online-Generator http://www.siemens.com/cax

Service&Support (Manuals, Certificates, Characteristics, FAQs,...) http://support.automation.siemens.com/WW/view/en/3RV2811-0DD10/all

Image database (product images, 2D dimension drawings, 3D models, device circuit diagrams, ...) http://www.automation.siemens.com/bilddb/cax_en.aspx?mlfb=3RV2811-0DD10







last change:

Oct 17, 2011