SIEMENS

Product data sheet

3RV2811-0CD10



CIRCUIT-BREAKER SZ S00, FOR TRANSFORMER PROTECTION, WITH APPROBATION CIRCUIT-BREAKER UL 489. CSA C22.2 NO.5-02. A-RELEASE 0.25 A, N-RELEASE 5.2 A, SCREW CONNECTION, STANDARD SW. CAPACITY

General technical data:		
Product brand name		SIRIUS
product designation		3RV2 circuit breaker
Size of the circuit-breaker		S00
Protection class IP / on the front		IP20
Degree of pollution		3
Installation altitude / at a height over sea level / maximum	m	2,000
Ambient temperature		
during storage	°C	-50 80
during operating	°C	-20 60
during transport	°C	-50 80
Resistance against shock		25g / 11 ms
Impulse voltage resistance / rated value	kV	6
Insulation voltage / rated value	V	690
Active power loss / total / typical	W	4.8
Item designation		
 according to DIN 40719 extendable after IEC 204-2 / according to IEC 750 		F
according to DIN EN 61346-2		F
Mechanical operating cycles as operating time		

of the main contacts / typical		100,000
of the auxiliary contacts / typical		100,000
Type of the driving mechanism / motor drive	_	No
Design of the operating mechanism	_	selector switch
Product function		
overload protection		Yes
phase disturbance recognition		No
Product component		
auxiliary switch		No
undervoltage release mechanism		No
• trip indicator		No
Product extension / optional / motor drive		No
Main circuit:		
Number of poles / for main current circuit		3
Operating voltage / at AC-3 / rated value / maximum	V	690
Operating current / at AC-3 / at 400 V / rated value	А	0.2
Service power / at AC-3	_	
• at 400 V / rated value	W	60
• at 500 V / rated value	W	90
• at 690 V / rated value	W	120
Frequency of operation / at AC-3 / according to IEC 60947-6-2 / maximum	- 1/h	15
Arrangement of electrical connectors / for main current circuit	_	Top and bottom
Adjustable response current	_	
 of the current-dependent overload release 	А	0.25 0.25
Service power / at AC-3 / at 230 V / rated value	W	40
Continuous current / rated value	А	0.25
Auxiliary circuit:		
Product extension / auxiliary switch		Yes
Number of NC contacts / for auxiliary contacts / instantaneous switching		0
Number of NO contacts / for auxiliary contacts / instantaneous switching	_	0
Number of change-over switches / for auxiliary contacts		0
Inputs/ Outputs:		
Number of digital inputs		0
Short-circuit:		
Breaking capacity limit short-circuit current (lcu)		
Broaking capacity mint Short-circuit current (icu)		

 at 400 V / rated value at 500 V / rated value at 690 V / rated value Breaking capacity limit short-circuit current (Icu) / at 480 AC	A A A	100,000 100,000		
• at 690 V / rated value Breaking capacity limit short-circuit current (Icu) / at 480 AC				
Breaking capacity limit short-circuit current (Icu) / at 480 AC	А			
		100,000		
Y/277 V / according to UL 489 / rated value	A	65,000		
Design of the overcurrent release and short-circuit release		thermomagnetic		
Installation/mounting/dimensions:				
Built in orientation		any		
Type of mounting		screw and snap-on mounting onto 35 mm standard mounting rail according to DIN EN 60715		
Width	mm	45		
Height	mm	144		
Depth	mm	91		
Distance, to be maintained, to the ranks assembly				
forwards	mm	0		
backwards	mm	0		
• upwards	mm	50		
downwards	mm	50		
• sidewards	mm	0		
Distance, to be maintained, to earthed part				
• forwards	mm	0		
backwards	mm	0		
• upwards	mm	50		
• sidewards	mm	30		
downwards	mm	50		
Distance, to be maintained, conductive elements				
• forwards	mm	0		
backwards	mm	um 0		
• upwards	mm	50		
downwards	mm	50		
• sidewards	mm	30		
Connections:				
Product function				
 removable terminal for main circuit 		No		
 removable terminal for auxiliary and control circuit 		No		
Design of the electrical connection				
for main current circuit		screw-type terminals		
Type of the connectable conductor cross-section				
for main contacts				

• solid				2x (1 10 mm2)	
 stranded 				1.5 25 mm²	
 finely strand 	led				
with conc	luctor end processing			2x (1 16 mm2)	
 for AWG condu 	uctors / for main contacts	3		2x (14 10)	
Certificates/app	rovals:				
Verification of sui	tability			CE / UL / CSA	
für Staubexplos	sionsschutz für Zone 21	/22		no	
 for gas explosi 	on protection for zone 1/	2		no	
General Product	Approval			Test Certifica	tes
coc	(SA)	<u>ROSTEST</u>		Manufacturer	
Shipping Approv	/al				
ABS	GL	Llovd's Register	PRS	RINA	RMRS
other					
<u>Manufacturer</u>	other				

Safety:			
B10 value / with high demand rate			
according to SN 31920		50,000	
T1 value / for proof test interval or service life			
according to IEC 61508	а	10	
Failure rate (FIT value) / with low demand rate			
according to SN 31920	FIT	50	
Proportion of dangerous failures			
with low demand rate / according to SN 31920	%	40	
with high demand rate / according to SN 31920	%	40	
Protection against electrical shock		finger-safe	

VDE

Further information:

Information- and Downloadcenter (Catalogs, Brochures,...) http://www.siemens.com/industrial-controls/catalogs

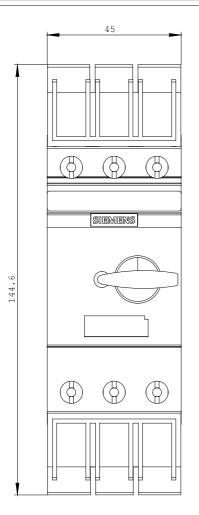
Industry Mall (Online ordering system)

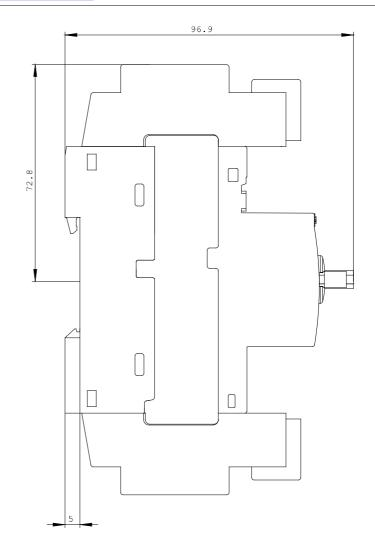
http://www.siemens.com/industrial-controls/mall

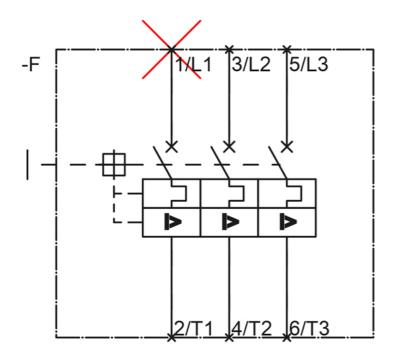
CAx-Online-Generator http://www.siemens.com/cax

Service&Support (Manuals, Certificates, Characteristics, FAQs,...) http://support.automation.siemens.com/WW/view/en/3RV2811-0CD10/all

Image database (product images, 2D dimension drawings, 3D models, device circuit diagrams, ...) http://www.automation.siemens.com/bilddb/cax_en.aspx?mlfb=3RV2811-0CD10







last change:

Oct 17, 2011