SIEMENS

Product data sheet

3RV2021-4FA10



CIRCUIT-BREAKER SZ S0, FOR MOTOR PROTECTION, CLASS 10, A-RELEASE 34...40A, N-RELEASE 480A, SCREW TERMINAL, STANDARD SWITCHING CAPACITY,

General technical data:				
Product brand name		SIRIUS		
product designation	-	3RV2 circuit breaker		
Size of the circuit-breaker		SO		
Trip class		CLASS 10		
Protection class IP / on the front		IP20		
Degree of pollution		3		
Installation altitude / at a height over sea level / maximum	m	2,000		
Ambient temperature				
during storage	°C	-50 80		
during operating	°C	-20 40		
during transport	°C	-50 80		
Resistance against shock		25g / 11 ms		
Impulse voltage resistance / rated value	kV	6		
Insulation voltage / rated value	V	690		
Active power loss / total / typical	W	16.9		
Item designation				
 according to DIN 40719 extendable after IEC 204-2 / according to IEC 750 		F		
according to DIN EN 61346-2		F		

Mechanical operating cycles as operating time		
of the main contacts / typical		100,000
 of the auxiliary contacts / typical 		100,000
Type of the driving mechanism / motor drive	-	No
Design of the operating mechanism		selector switch
Product function		
overload protection		Yes
phase disturbance recognition		Yes
Product component		
auxiliary switch		No
 undervoltage release mechanism 		No
• trip indicator		No
Product extension / optional / motor drive		No
Main circuit:		
Number of poles / for main current circuit		3
Operating voltage / at AC-3 / rated value / maximum	V	690
Operating current / at AC-3 / at 400 V / rated value	А	35
Service power / at AC-3	-	
• at 400 V / rated value	W	18,500
• at 500 V / rated value	W	22,000
• at 690 V / rated value	W	39,000
Frequency of operation / at AC-3 / according to IEC 60947-6-2 / maximum	1/h	15
Arrangement of electrical connectors / for main current circuit		Top and bottom
Adjustable response current		
 of the non-delayed short-circuit release 	А	480 480
• of the current-dependent overload release	А	34 40
Service power / at AC-3 / at 230 V / rated value	W	11,000
Continuous current / rated value	А	40
Auxiliary circuit:		
Product extension / auxiliary switch		Yes
Number of NC contacts / for auxiliary contacts / instantaneous switching		0
Number of NO contacts / for auxiliary contacts / instantaneous switching		0
Number of change-over switches / for auxiliary contacts		0
Inputs/ Outputs:		
Number of digital inputs		0

Short-circuit:		
Breaking capacity limit short-circuit current (lcu)		
• at 400 V / rated value	А	20,000
• at 500 V / rated value	А	6,000
• at 690 V / rated value	А	3,000
Design of the overcurrent release and short-circuit release		thermomagnetic
Installation/mounting/dimensions:		
Built in orientation		any
Type of mounting		screw and snap-on mounting onto 35 mm standard mounting rail according to DIN EN 60715
Width	mm	45
Height	mm	97
Depth	mm	91
Distance, to be maintained, to the ranks assembly		
• forwards	mm	0
backwards	mm	0
• upwards	mm	70
downwards	mm	70
• sidewards	mm	0
Distance, to be maintained, to earthed part		
• forwards	mm	0
backwards	mm	0
• upwards	mm	70
• sidewards	mm	30
downwards	mm	70
Distance, to be maintained, conductive elements		
forwards	mm	0
backwards	mm	0
• upwards	mm	70
downwards	mm	70
• sidewards	mm	30
Connections:		
Product function		
removable terminal for main circuit		No
removable terminal for auxiliary and control circuit		No
Design of the electrical connection		
for main current circuit		screw-type terminals
Time of the composibility and using another		
Type of the connectable conductor cross-section		

• solid				2x (1	2.5 mm²), 2x (2.5	. 10 mm²)
 stranded 				2x (1	2.5 mm²), 2x (2.5	. 10 mm²)
 finely strande 	ed					
• with cond	uctor end processing			2x (1	2.5 mm²), 2x (2.5	. 6 mm²), 1x 10 mm²
• for AWG condu	ctors / for main contacts			2x (16 .	12), 2x (14 8)	
Certificates/appr	ovals:					
Verification of suit			_	CE / UL	/ CSA	
• für Staubexplos	ionsschutz für Zone 21/	22		no		
 for gas explosic 	on protection for zone 1/2	2		no		
General Product	Approval				For use in hazard	lous locations
CQC	CSA	ROSTEST			DEKRA EXAM, DMT	
Test Certificates						
Manufacturer	other					
Shipping Approv	al					
ABS	GL	Llovd's Register Lrs	PRS		RINA	RMRS
other						
other	UDE VDE					
UL/CSA ratings						
yielded mechanica	Il performance (hp)					
 for single-phase 	e squirrel cage motors					

• at 110/120 V / rated value	hp	3
• at 230 V / rated value	hp	7.5
 for three-phase squirrel cage motors 		
• at 200/208 V / rated value	hp	10
• at 220/230 V / rated value	hp	10
• at 460/480 V / rated value	hp	30
Operating current (FLA) / for three-phase squirrel cage motors		
• at 480 V / rated value	А	40
Safety:		
B10 value / with high demand rate		
according to SN 31920		50,000

T1 value / for proof test interval or service life

according to IEC 61508	а	10
Failure rate (FIT value) / with low demand rate		
according to SN 31920	FIT	50
Proportion of dangerous failures		
with low demand rate / according to SN 31920	%	40
with high demand rate / according to SN 31920	%	40
Protection against electrical shock		finger-safe

Further information:

Information- and Downloadcenter (Catalogs, Brochures,...) http://www.siemens.com/industrial-controls/catalogs

Industry Mall (Online ordering system)

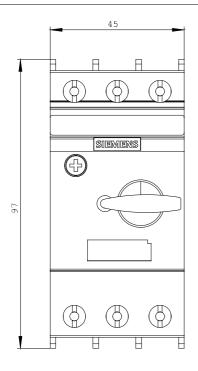
http://www.siemens.com/industrial-controls/mall

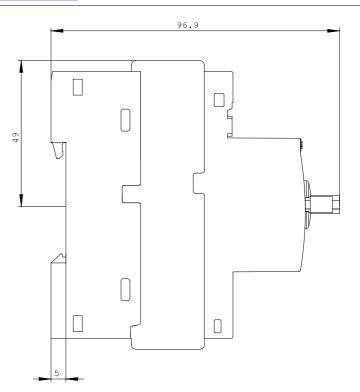
CAx-Online-Generator

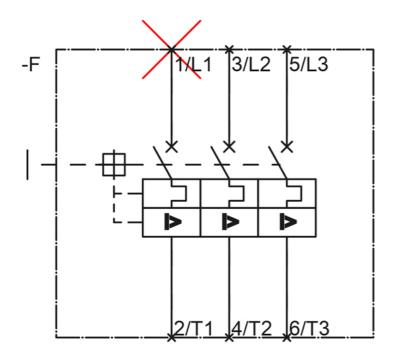
http://www.siemens.com/cax

Service&Support (Manuals, Certificates, Characteristics, FAQs,...) http://support.automation.siemens.com/WW/view/en/3RV2021-4FA10/all

Image database (product images, 2D dimension drawings, 3D models, device circuit diagrams, ...) http://www.automation.siemens.com/bilddb/cax_en.aspx?mlfb=3RV2021-4FA10







last change:

Oct 24, 2011