SIEMENS

Product data sheet 3RW4444-2BC44



SIRIUS SOFT STARTER, VALUES WITH 400 V, 40 DEG., STANDARD: 250A, 132KW, INSIDE-DELTA CIRCUIT 3: 433A, 250KW, 200-460 V AC, 230 V AC, CAGE CLAMP TERMINALS

General details:		
Product brand name		SIRIUS
Product equipment		
integrated bridging contact system		Yes
• thyristors		Yes
Product function		
intrinsic device protection		Yes
motor overload protection		Yes
 evaluation of thermal resistor motor protection 		Yes
reset external		Yes
adjustable current limitation		Yes
inside-delta circuit		Yes
Product component / outlet for enine brake		Yes
Item designation		
• according to DIN EN 61346-2		Q
 according to DIN 40719 extendable after IEC 204-2 / according to IEC 750 		G

Operating current

Power Electronics: product designation

soft starters for high feature applications

• at 40 °C / rated value	Α	250
• at 50 °C / rated value	Α	215
• at 60 °C / rated value	Α	185
• for three-phase servomotors / at 3-phase root switching		
• at 40 °C / rated value	Α	433
• at 50 °C / rated value	Α	372
• at 60 °C / rated value	Α	320
Emitted mechanical power / for three-phase servomotors		
• at 230 V / at standard switching / at 40 °C		
• rated value	W	75,000
\bullet at 400 V / at standard switching / at 40 °C		
rated value	W	132,000
 at 230 V / at 3-phase root switching / at 40 °C 		
• rated value	W	132,000
• at 400 V / at 3-phase root switching / at 40 °C		
• rated value	W	250,000
yielded mechanical performance (hp) / for three-phase squirrel cage motors / at 200/208 V / at standard circuit / at 50 $^{\circ}$ C / rated v	hp	60
alue		
Operating frequency		
• rated value	Hz	50 60
Relative negative tolerance / of the operating frequency	%	-10
Relative positive tolerance / of the operating frequency	%	10
Operating voltage / with standard circuit / rated value	V	200 460
Relative negative tolerance / of the operating voltage / with standard circuit	%	-15
Relative positive tolerance / of the operating voltage / with standard circuit	%	10
Operating voltage / at 3-phase root switching / rated value	V	200 460
Relative negative tolerance / of the operating voltage / with inside-delta circuit	%	-15
Relative positive tolerance / of the operating voltage / with inside-delta circuit	%	10
Minimum load in % of I_M	%	8
Adjustable rated current / of the motor / for motor overload protection / minimum	А	50
Continuous operating current in % of I_e / at 40°C	%	115
Active power loss / at operating current / at 40°C / during operating phase / typical	W	110

Control electronics:	
Type of voltage / of the controlled supply voltage	AC

Control supply voltage frequency / 1 / rated value	Hz	50
Control supply voltage frequency / 2 / rated value	Hz	60
Relative negative tolerance / of the control supply voltage frequency	%	-10
Relative positive tolerance / of the control supply voltage frequency	%	10
Control supply voltage / 1		
• at 50 Hz / for AC	V	230
• at 60 Hz / for AC	V	230
Relative negative tolerance / of the control supply voltage / at 60 Hz / for AC	%	-15
Relative positive tolerance / of the control supply voltage / at 60 Hz / for AC	%	10
Type of display / for fault signal		Display

Mechanical design:		
Width	mm	210
Height	mm	230
Depth	mm	298
Type of mounting		screw fixing
Built in orientation		bei senkrechter Montageebene +/-90° drehbar, bei senkrechter Montageebene +/- 22,5° nach vorne und hinten kippbar
Distance, to be maintained, to the ranks assembly		
• upwards	mm	100
• sidewards	mm	5
• downwards	mm	75
Altitude of installation site / at a height over sea level	m	5,000
Cable length / maximum	m	500
Number of poles / for main current circuit		3

Electrical connections:	
Design of the electrical connection	
for main current circuit	busbar connection
for auxiliary and control current circuit	spring-loaded terminals
Number of NC contacts / for auxiliary contacts	0
Number of NO contacts / for auxiliary contacts	3
Number of change-over switches / for auxiliary contacts	1
Type of the connectable conductor cross section / for main contacts / for box terminal / when using the front clamping point	
finel y stranded / with conductor end processing	70 240 mm2

 finel y stranded / without conductor end processing 	70 240 mm2
• stran ded	95 300 mm2
Type of the connectable conductor cross-section / for main contacts / for box terminal / when using the back clamping point	
 finely stranded / with conductor end processing 	120 185 mm2
withou t conductor final cutting / without conductor end processing	120 185 mm2
• strand ed	120 240 mm2
Type of the connectable conductor cross-section / for main contacts / for box terminal / when using both clamping points	
finely stranded / with conductor end processing	min. 2x 50 mm2, max. 2x 185 mm2
 without conductor end processing 	min. 2x 50 mm2, max. 2x 185 mm2
• stranded	max. 2x 70 mm2, max. 2x 240 mm2
Type of the connectable conductor cross-section / for AWG conductors / for main contacts / for box terminal	
when using the back cl amping point	250 500 kcmil
 when using the front c lamping point 	3/0 600 kcmil
when using both clampi ng points	min. 2x 2/0, max. 2x 500 kcmil
Type of the connectable conductor cross-section / for DIN cable lug / for main contacts	
• finely stranded	50 240 mm2
• stranded	70 240 mm2
Type of the connectable conductor cross-section	
for AWG conductors / for main contacts	2/0 500 kcmil
Type of the connectable conductor cross-section	
for auxiliary contacts	
• solid	2x (0.25 1.5 mm2)
 finely stranded / with conductor end processing 	2x (0.25 1.5 mm2)
• for AWG conductors / for auxiliary contacts	2x (24 16)

Ambient conditions:		
Ambient temperature		
during operating	/ °C	60
during storage	°C	-25 80
Derating temperature	°C	40

Protection class IP IP00

Certificates/approvals:

General Product Approval

ROSTEST

Test Certificates

CQC



Manufacturer

Shipping Approval







PRS

Manufacturer

other

UL/CSA ratings

yielded mechanical performance (hp) / for three-phase squirrel cage motors

• at 220/230 V / at standard circuit

• at 50 °C / rated v

• at 460/480 V / at standard circuit

• at 50 °C / rated v alue

• at 200/208 V / at inside-delta circuit / at 50 °C / rat ed value

• at 220/230 V / at inside-delta circuit / at 50 °C / rat ed value

• at 460/480 V / at inside-delta circuit / at 50 °C / rat ed value

hp 75

150 hp

125 hp

hp 150

hp 300

Further information:

Information- and Downloadcenter (Catalogs, Brochures,...)

http://www.siemens.com/industrial-controls/catalogs

Industry Mall (Online ordering system)

http://www.siemens.com/industrial-controls/mall

CAx-Online-Generator

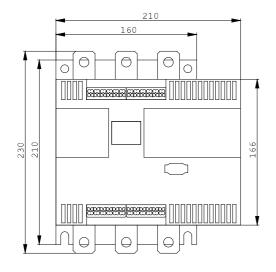
http://www.siemens.com/cax

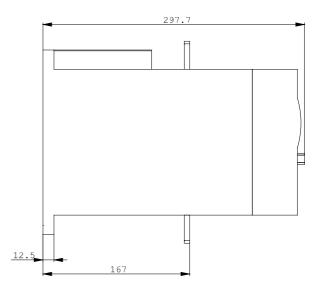
Service&Support (Manuals, Certificates, Characteristics, FAQs,...)

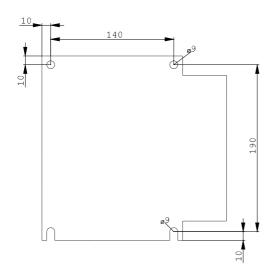
http://support.automation.siemens.com/WW/view/en/3RW4444-2BC44/all

Image database (product images, 2D dimension drawings, 3D models, device circuit diagrams, ...)

http://www.automation.siemens.com/bilddb/cax_en.aspx?mlfb=3RW4444-2BC44







last change: Aug 22, 2011