SIEMENS

Product data sheet



SAFETY POSITION SWITCHES WITH SOLENOID INTERLOCKING LOCK. FORCE 1300N,5 APPR. DIR. PLASTIC ENCLOSURE,3X(M20X1.5) SPRING-LOCKED, AUXILIARY RELEASE ON FRONT MAGNET VOLTAGE 24V DC,

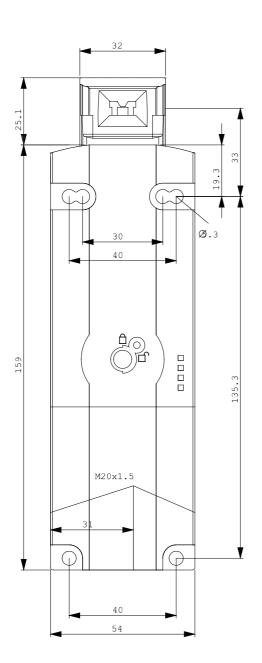
MONITOR. OF ACTUATOR 2NC/1NO, MONITOR. OF MAGNET 2NC/1NO LEDS YELLOW/GREEN DELIVERY WITHOUT ACTUATOR. PLEASE ORDER SEPARATELY.


General technical details:

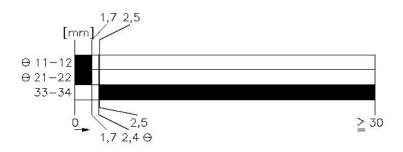
General technical details.		
Supply voltage		
• of the magnet coil	V	24
Type of voltage / of the supply voltage		
of the optional LED display		DC
Relative ON period		
• of the magnet coil	%	100
Recorded real power		
• of the magnet coil	W	3.5
Insulation voltage		
rated value	V	250
Degree of pollution		class 3
Thermal current	А	6
Operating current		
• at AC-15		
• at 24 V / rated value	А	6
• at 125 V / rated value	А	3
• at 230 V / rated value	А	1.5
• at DC-13		
• at 24 V / rated value	А	3

• at 125 V / rated value	А	0.55		
• at 230 V / rated value	А	0.27		
Continuous current				
of the slow DIAZED fuse link	А	6		
of the quick DIAZED fuse link	А	10		
of the C characteristic circuit breaker	А	0.5		
Mechanical operating cycles as operating time / typical		1,000,000		
Electrical operating cycles as operating time				
• with contactor 3RH11, 3RT1016, 3RT1017, 3RT1024, 3RT1025, 3RT1026 / typical		1,000,000		
Electrical operating cycles in one hour				
• with contactor 3RH11, 3RT1016, 3RT1017, 3RT1024, 3RT1025, 3RT1026		6,000		
Repeat accuracy	mm	0.05		
Design of the contact element		slow-action contacts		
Number of NC contacts				
 for the position surveillance of the locking element 		2		
Number of NC contacts				
for the position surveillance of the activation element		2		
Number of NO contacts				
 for the position surveillance of the locking element 		1		
Number of NO contacts				
for the position surveillance of the activation element		1		
Design of the switching function		positive opening		
Resistance against vibration		0.35 mm / 5g		
Resistance against shock		30g / 11 ms		
Ambient temperature				
during operating	°C	-25 +60		
during storage	°C	-40 +80		
Width of the sensor	mm	54		
material				
of the housing		plastic		
Material / of the housing / of the switch head		plastic		
Design of the operating mechanism		5 directions of approach		
Actuating speed	m/s	0.4 1.5		
Minimum actuating force	N	30		
Protection class IP		IP66/IP67		
Built in orientation		any		
Cable gland version		3 x (M20 x 1.5)		
Design of the electrical connection		screw-type terminals		

			_			
Item designation						
according to DIN to IEC 750	40719 extendable aft	er IEC 204-2 / according		S		
 according to DIN 	EN 61346-2			В		
Certificates/appro	vals:					
General Product A	pproval					Functional Safety / Safety of Machinery
COC	CSA	ROSTEST				<u>TÜV</u>
Test Certificates	other					
Manufacturer	Manufacturer					
Further informatio	n:					
Information- and Do						
Industry Mall (Online http://www.siemens.co		/mall				
CAx-Online-Generate						
		Characteristics, FAQs, //view/en/3SE5322-1SD21	-			
•		nension drawings, 3D mo /cax_en.aspx?mlfb=3SE53		ircuit diag	grams,)	







last change:

Nov 28, 2011