# **SIEMENS**

Product data sheet 3RV1011-1GA15



CIRCUIT-BREAKER SIZE S00, FOR MOTOR PROTECTION, CLASS 10, A-REL. 4.5...6.3A, N-REL. 82A SCREW TERMINAL, STANDARD SWITCHING CAPACITY, W. TRANSV. AUX. SWITCH 1NO+1NC

General technical data:		
Product brand name		SIRIUS
product designation		circuit breaker
Size of the circuit-breaker		S00
Trip class		CLASS 10
Degree of pollution		3
Installation altitude / at a height over sea level / maximum	m	2,000
Protection class IP / on the front		IP20
Ambient temperature		
during storage	°C	-50 +80
during operating	°C	-20 +70
during transport	°C	8050
Resistance against shock		25g / 11 ms
Insulation voltage / rated value	V	690
Impulse voltage resistance / rated value	V	6,000
Active power loss / total / typical	W	6
Item designation		
<ul> <li>according to DIN 40719 extendable after IEC 204-2 / according to IEC 750</li> </ul>		Q
according to DIN EN 61346-2		Q

Mechanical operating cycles as operating time / of the main contacts / typical		100,000
Design of the auxiliary switch		transverse
Type of the driving mechanism / motor drive		No
Design of the operating mechanism		rocker
Product function		
overload protection		Yes
phase disturbance recognition		Yes
Product component		
auxiliary switch		Yes
undervoltage release mechanism		No
trip indicator		Yes
Product extension / optional / motor drive		No
Main circuit:		
Number of poles / for main current circuit		3
type of voltage		AC/DC
Operating voltage / at AC-3 / rated value / maximum	V	690
Operating current / at AC-3 / at 400 V / rated value	А	6.3
Service power / at AC-3		
at 400 V / rated value	kW	2.2
Frequency of operation / at AC-3 / according to IEC 60947-6-2 / maximum	1/h	15
Arrangement of electrical connectors / for main current circuit		front side
Adjustable response current		
of the non-delayed short-circuit release	Α	82 82
Adjustable response current		
of the current-dependent overload release	Α	4.5 6.3
Continuous current / rated value	А	6.3
Product extension / auxiliary switch		Yes
Auxiliary circuit:		
Number of NC contacts / for auxiliary contacts / instantaneous switching		1
Number of NO contacts / for auxiliary contacts / instantaneous switching		1
Number of change-over switches / for auxiliary contacts		0
Operating current / of the auxiliary contacts		
• at AC-15		
• at 24 V	Α	2
• at 230 V	Α	0.5

• at DC-13

• at 24 V	Α	1
• at 60 V	Α	0.15

Inputs/ Outputs:	
Number of digital inputs	0

Short-circuit:		
Breaking capacity limit short-circuit current (Icu)		
• at 400 V / rated value	kA	100
• at 500 V / rated value	kA	3
• at 690 V / rated value	kA	2
Design of the electrical connection / for auxiliary and control current circuit		screw-type terminals
Design of the overcurrent release and short-circuit release		thermomagnetic

Installation/mounting/dimensions:		
Built in orientation		any
Type of mounting		screw and snap-on mounting onto 35 mm standard mounting rail according to DIN EN 50022
Width	mm	45
Height	mm	90
Depth	mm	81
Distance, to be maintained, to the ranks assembly		
• backwards	mm	0
• sidewards	mm	0
Product function / removable terminal for auxiliary and control circuit		No

Connections:	
Design of the electrical connection	
for main current circuit	screw-type terminals
Type of the connectable conductor cross-section	
for main contacts	
• solid	2x (0.5 1.5 mm²), 2x (0.75 2.5 mm²)
• stranded	2x (0.5 1.5 mm²), 2x (0.75 2.5 mm²)
• finely stranded	
<ul> <li>with conductor end processing</li> </ul>	2x (0.5 1.5 mm²), 2x (0.75 2.5 mm²)
• for AWG conductors / for main contacts	2x (18 14)
for auxiliary contacts	
• solid	2x (0.5 1.5 mm²), 2x (0.75 2.5 mm²)
• finely stranded / with conductor end processing	2x (0.5 1.5 mm²), 2x (0.75 2.5 mm²)
• for AWG conductors / for auxiliary contacts	2x (18 14)

mm²	0.5 2.5
mm²	0.5 2.5
mm²	0.5 2.5
	18 14
mm²	0.5 2.5
mm²	0.5 2.5
	18 14
	mm² mm²

# Certificates/approvals:

**General Product Approval** 

For use in hazardous locations





**KETI** 

**ROSTEST** 



DEKRA EXAM, **DMT** 

**Test Certificates** 

Manufacturer

### **Shipping Approval**













**Shipping Approval** 



other

Manufacturer

other

Safety:

Protection against electrical shock finger-safe

# Further information:

Information- and Downloadcenter (Catalogs, Brochures,...)

http://www.siemens.com/industrial-controls/catalogs

Industry Mall (Online ordering system)

http://www.siemens.com/industrial-controls/mall

#### **CAx-Online-Generator**

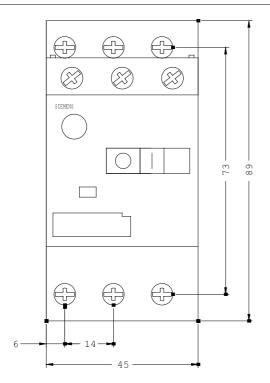
http://www.siemens.com/cax

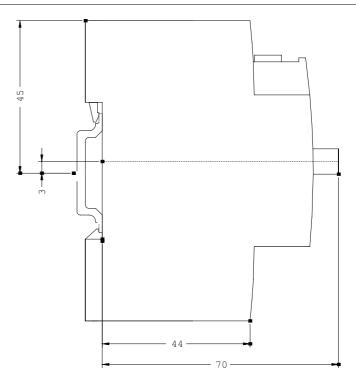
#### Service&Support (Manuals, Certificates, Characteristics, FAQs,...)

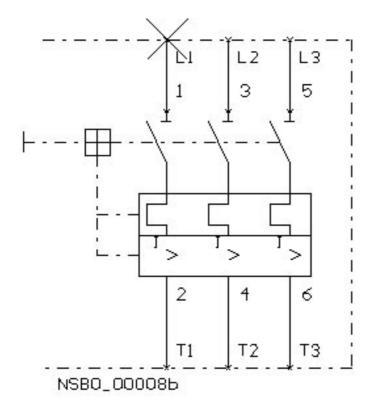
http://support.automation.siemens.com/WW/view/en/3RV1011-1GA15/all

## Image database (product images, 2D dimension drawings, 3D models, device circuit diagrams, ...)

http://www.automation.siemens.com/bilddb/cax\_en.aspx?mlfb=3RV1011-1GA15







last change: Dec 24, 2011