SIEMENS

Product data sheet 3RV1011-1CA15



CIRCUIT-BREAKER SIZE S00, FOR MOTOR PROTECTION, CLASS 10, A-REL. 1.8...2.5A, N-REL. 33A SCREW TERMINAL, STANDARD SWITCHING CAPACITY, W. TRANSV. AUX. SWITCH 1NO+1NC

General technical data:		
Product brand name		SIRIUS
product designation		circuit breaker
Size of the circuit-breaker		S00
Trip class		CLASS 10
Degree of pollution		3
Installation altitude / at a height over sea level / maximum	m	2,000
Protection class IP / on the front		IP20
Ambient temperature		
during storage	°C	-50 +80
during operating	°C	-20 +70
during transport	°C	8050
Resistance against shock		25g / 11 ms
Insulation voltage / rated value	V	690
Impulse voltage resistance / rated value	V	6,000
Active power loss / total / typical	W	6
Item designation		
 according to DIN 40719 extendable after IEC 204-2 / according to IEC 750 		Q
according to DIN EN 61346-2		Q

Mechanical operating cycles as operating time / of the main contacts / typical		100,000
Design of the auxiliary switch		transverse
Type of the driving mechanism / motor drive		No
Design of the operating mechanism		rocker
Product function		
overload protection		Yes
phase disturbance recognition		Yes
Product component		
auxiliary switch		Yes
undervoltage release mechanism		No
• trip indicator		Yes
Product extension / optional / motor drive		No
Main circuit:		
Number of poles / for main current circuit		3
type of voltage	_	AC/DC
Operating voltage / at AC-3 / rated value / maximum	V	690
Operating current / at AC-3 / at 400 V / rated value	Α	2.5
Service power / at AC-3	_	
• at 400 V / rated value	kW	0.75
Frequency of operation / at AC-3 / according to IEC 60947-6-2 / maximum	1/h	15
Arrangement of electrical connectors / for main current circuit		front side
Adjustable response current		
of the non-delayed short-circuit release	А	33 33
Adjustable response current		
of the current-dependent overload release	А	1.8 2.5
Continuous current / rated value	A	2.5
Product extension / auxiliary switch		Yes
Auxiliary circuit:		
Number of NC contacts / for auxiliary contacts / instantaneous switching		1
Number of NO contacts / for auxiliary contacts / instantaneous switching		1
Number of change-over switches / for auxiliary contacts		0
Operating current / of the auxiliary contacts		
• at AC-15		
• at 24 V	А	2
• at 230 V	Α	0.5
• at DC-13		

• at 24 V	Α	1
• at 60 V	Α	0.15

Inputs/ Outputs:	
Number of digital inputs	0

Short-circuit:		
Breaking capacity limit short-circuit current (lcu)		
• at 400 V / rated value	kA	100
• at 500 V / rated value	kA	10
• at 690 V / rated value	kA	2
Design of the electrical connection / for auxiliary and control current circuit		screw-type terminals
Design of the overcurrent release and short-circuit release		thermomagnetic

Installation/mounting/dimensions:		
Built in orientation		any
Type of mounting		screw and snap-on mounting onto 35 mm standard mounting rail according to DIN EN 50022
Width	mm	45
Height	mm	90
Depth	mm	81
Distance, to be maintained, to the ranks assembly		
• backwards	mm	0
• sidewards	mm	0
Product function / removable terminal for auxiliary and control circuit		No

Connections:	
Design of the electrical connection	
for main current circuit	screw-type terminals
Type of the connectable conductor cross-section	
• for main contacts	
• solid	2x (0.5 1.5 mm²), 2x (0.75 2.5 mm²)
• stranded	2x (0.5 1.5 mm²), 2x (0.75 2.5 mm²)
• finely stranded	
 with conductor end processing 	2x (0.5 1.5 mm²), 2x (0.75 2.5 mm²)
• for AWG conductors / for main contacts	2x (18 14)
for auxiliary contacts	
• solid	2x (0.5 1.5 mm²), 2x (0.75 2.5 mm²)
• finely stranded / with conductor end processing	2x (0.5 1.5 mm²), 2x (0.75 2.5 mm²)
• for AWG conductors / for auxiliary contacts	2x (18 14)

mm²	0.5 2.5
mm²	0.5 2.5
mm²	0.5 2.5
	18 14
mm²	0.5 2.5
mm²	0.5 2.5
	18 14
	mm² mm²

Certificates/approvals:

General Product Approval

For use in hazardous locations





KETI

ROSTEST



DEKRA EXAM, **DMT**

Test Certificates

Manufacturer

Shipping Approval













Shipping Approval



other Manufacturer

other

Safety:

Protection against electrical shock finger-safe

Further information:

Information- and Downloadcenter (Catalogs, Brochures,...)

http://www.siemens.com/industrial-controls/catalogs

Industry Mall (Online ordering system)

http://www.siemens.com/industrial-controls/mall

CAx-Online-Generator

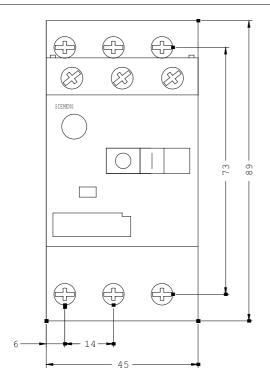
http://www.siemens.com/cax

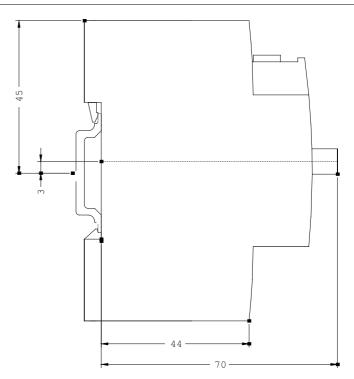
Service&Support (Manuals, Certificates, Characteristics, FAQs,...)

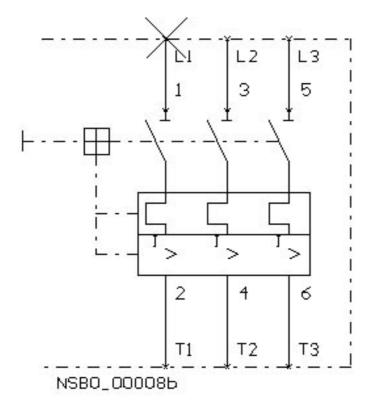
http://support.automation.siemens.com/WW/view/en/3RV1011-1CA15/all

Image database (product images, 2D dimension drawings, 3D models, device circuit diagrams, ...)

http://www.automation.siemens.com/bilddb/cax_en.aspx?mlfb=3RV1011-1CA15







last change: Dec 24, 2011