# **SIEMENS**

Product data sheet 3RV1011-0KA15



CIRCUIT-BREAKER, SIZE S00, FOR MOTOR PROTECTION, CLASS 10, A REL.0.9...1.25A, N REL.16A, 1NO + 1NC TRANSVERSE, SCREW CONN., STANDARD BREAKING CAPAC.

General technical data:		
Product brand name		SIRIUS
product designation		circuit breaker
Size of the circuit-breaker		S00
Trip class		CLASS 10
Degree of pollution		3
Installation altitude / at a height over sea level / maximum	m	2,000
Protection class IP / on the front		IP20
Ambient temperature		
during storage	°C	-50 +80
during operating	°C	-20 +70
during transport	°C	8050
Resistance against shock		25g / 11 ms
Insulation voltage / rated value	V	690
Impulse voltage resistance / rated value	V	6,000
Active power loss / total / typical	W	5
Item designation		
<ul> <li>according to DIN 40719 extendable after IEC 204-2 / according to IEC 750</li> </ul>		Q
<ul> <li>according to DIN EN 61346-2</li> </ul>		Q

Mechanical operating cycles as operating time / of the main contacts / typical		100,000
Design of the auxiliary switch		transverse
Type of the driving mechanism / motor drive		No
Design of the operating mechanism		rocker
Product function		
overload protection		Yes
phase disturbance recognition		Yes
Product component		
auxiliary switch		Yes
undervoltage release mechanism		No
• trip indicator		Yes
Product extension / optional / motor drive		No
Main circuit:		
Number of poles / for main current circuit		3
type of voltage		AC/DC
Operating voltage / at AC-3 / rated value / maximum	V	690
Operating current / at AC-3 / at 400 V / rated value	Α	1.25
Service power / at AC-3		
at 400 V / rated value	kW	0.37
Frequency of operation / at AC-3 / according to IEC 60947-6-2 / maximum	1/h	15
Arrangement of electrical connectors / for main current circuit		front side
Adjustable response current		
of the non-delayed short-circuit release	Α	16 16
Adjustable response current		
of the current-dependent overload release	Α	0.9 1.25
Continuous current / rated value	Α	1.25
Product extension / auxiliary switch		Yes
Auxiliary circuit:		
Number of NC contacts / for auxiliary contacts / instantaneous switching		1
Number of NO contacts / for auxiliary contacts / instantaneous switching		1
Number of change-over switches / for auxiliary contacts		0
Operating current / of the auxiliary contacts		
• at AC-15		
• at 24 V	Α	2

• at DC-13

• at 24 V	Α	1
• at 60 V	Α	0.15

Inputs/ Outputs:	
Number of digital inputs	0

Short-circuit:		
Breaking capacity limit short-circuit current (lcu)		
• at 400 V / rated value	kA	100
• at 500 V / rated value	kA	100
• at 690 V / rated value	kA	2
Design of the electrical connection / for auxiliary and control current circuit		screw-type terminals
Design of the overcurrent release and short-circuit release		thermomagnetic

Installation/mounting/dimensions:			
Built in orientation		any	
Type of mounting		screw and snap-on mounting onto 35 mm standard mounting rail according to DIN EN 50022	
Width	mm	45	
Height	mm	90	
Depth	mm	81	
Distance, to be maintained, to the ranks assembly			
• backwards	mm	0	
• sidewards	mm	0	
Product function / removable terminal for auxiliary and control circuit		No	

Connections:		
Design of the electrical connection		
for main current circuit	screw-type terminals	
Type of the connectable conductor cross-section		
• for main contacts		
• solid	2x (0.5 1.5 mm²), 2x (0.75 2.5 mm²)	
• stranded	2x (0.5 1.5 mm²), 2x (0.75 2.5 mm²)	
• finely stranded		
<ul> <li>with conductor end processing</li> </ul>	2x (0.5 1.5 mm²), 2x (0.75 2.5 mm²)	
• for AWG conductors / for main contacts	2x (18 14)	
for auxiliary contacts		
• solid	2x (0.5 1.5 mm²), 2x (0.75 2.5 mm²)	
• finely stranded / with conductor end processing	2x (0.5 1.5 mm²), 2x (0.75 2.5 mm²)	
• for AWG conductors / for auxiliary contacts	2x (18 14)	

mm²	0.5 2.5
mm²	0.5 2.5
mm²	0.5 2.5
	18 14
mm²	0.5 2.5
mm²	0.5 2.5
	18 14
	mm² mm²

## Certificates/approvals:

**General Product Approval** 

For use in hazardous locations





KETI

**ROSTEST** 



 $\frac{\mathsf{DEKRA}\;\mathsf{EXAM},}{\mathsf{DMT}}$ 

**Test Certificates** 

Manufacturer

#### **Shipping Approval**













**Shipping Approval** 



other

Manufacturer

other

Safety:

Protection against electrical shock finger-safe

### Further information:

Information- and Downloadcenter (Catalogs, Brochures,...)

http://www.siemens.com/industrial-controls/catalogs

Industry Mall (Online ordering system)

http://www.siemens.com/industrial-controls/mall

#### **CAx-Online-Generator**

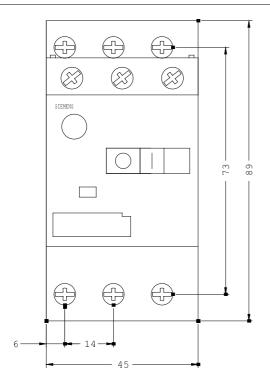
http://www.siemens.com/cax

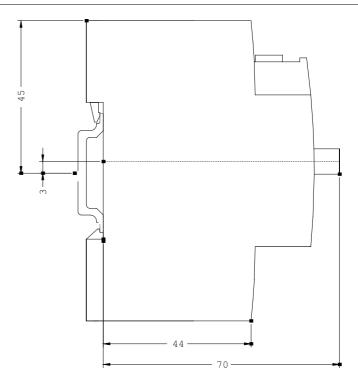
#### Service&Support (Manuals, Certificates, Characteristics, FAQs,...)

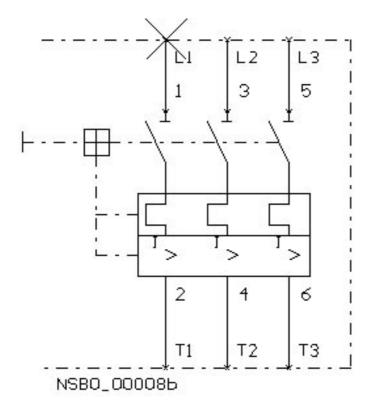
http://support.automation.siemens.com/WW/view/en/3RV1011-0KA15/all

Image database (product images, 2D dimension drawings, 3D models, device circuit diagrams, ...)

http://www.automation.siemens.com/bilddb/cax\_en.aspx?mlfb=3RV1011-0KA15







last change: Dec 24, 2011