## **SIEMENS**

Data sheet 3RP25 40-2AB30



TIMING RELAY, ELECTRONIC, OFF-DELAY, WITHOUT CONTROL SIGNAL OR NON-VOLATILE RELAY DEFINITE PASSING MAKE CONTACT, 7 T. SET. RANGES 0.05S...600S, 24 V AC/DC, 1 CO CONTACT W. LED, SPRING-TYPE (PUSH-IN) TERMINAL

Figure similar

Compared to sharing lighter		
General technical data:		OLDILLO
product brand name		SIRIUS
Product designation		timing relay
mounting position		any
Product function at the relay outputs Switchover		No
delayed/without delay		
Product function non-volatile		Yes
Product component		
<ul> <li>Relay output</li> </ul>		Yes
• semi-conductor output		No
Installation altitude at height above sea level	m	2 000
maximum		
Ambient temperature		
<ul><li>during operation</li></ul>	°C	-25 <b>+</b> 60
during storage	°C	-40 <b>+</b> 85
<ul> <li>during transport</li> </ul>	°C	-40 <b>+</b> 85
Relative humidity		
<ul><li>during operation</li></ul>	%	15 70
EMC emitted interference acc. to IEC 61812-1		EN 61000-6-4(3)
EMI immunity acc. to IEC 61812-1		EN 61000-6-2
Conducted interference BURST acc. to IEC 61000-4-		2 kV network connection / 1 kV control connection
4		
Conducted interference conductor-earth SURGE acc.		2 kV
to IEC 61000-4-5		
Conducted interference conductor-conductor SURGE		1 kV
acc. to IEC 61000-4-5		

Electrostatic discharge acc. to IEC 61000-4-2		4 kV contact discharge / 8 kV air discharge
Field-bound parasitic coupling acc. to IEC 61000-4-3		10 V/m
Surge voltage resistance Rated value	V	4 000
Active power loss total typical	W	2
Reference code acc. to DIN 40719 extended		К
according to IEC 204-2 acc. to IEC 750		
Reference code acc. to DIN EN 81346-2		K
Category acc. to EN 954-1		none
Protection against electrical shock		finger-safe
Protection class IP		IP20
Mechanical service life (switching cycles) typical		10 000 000
Electrical endurance (switching cycles) at AC-15 at		100 000
230 V typical		
Operating frequency with 3RT2 contactor maximum	1/h	5 000
Shock resistance acc. to IEC 60068-2-27		11g / 15 ms
Relative repeat accuracy	%	1
Recovery time	ms	250
Minimum ON period	ms	200
Degree of pollution		3
Insulation voltage for overvoltage category III	V	300
according to IEC 60664 with degree of pollution 3		
Rated value		
Relative setting accuracy relating to full-scale value	%	5

Switching Function:		
Switching function		
ON-delay	No	
<ul> <li>ON-delay/instantaneous contact</li> </ul>	No	
<ul> <li>passing make contact</li> </ul>	No	
<ul> <li>passing make contact/instantaneous contact</li> </ul>	No	
OFF delay	Yes	
<ul> <li>flashing asymmetrically starting with interval</li> </ul>	No	
<ul> <li>flashing asymmetrically starting with pulse</li> </ul>	No	
<ul> <li>flashing symmetrically starting with pulse</li> </ul>	No	
<ul> <li>flashing symmetrically starting with pulse/instantaneous</li> </ul>	No	
flashing symmetrically starting with interval	No	
<ul> <li>flashing symmetrically starting with interval/instantaneous</li> </ul>	No	
• star-delta circuit	No	
<ul> <li>star-delta circuit with delay time</li> </ul>	No	
Switching function with control signal		
<ul> <li>additive ON delay</li> </ul>	No	
passing break contact	No	

Time of wellows of the control complexes there		A O /D O
Adjustable time	s	0.05 600
Control circuit/ Control:		
retriggerable with deactivated control signal		No
signal/instantaneous contact		
<ul> <li>retrotriggerable with activated control</li> </ul>		No
<ul> <li>retrotriggerable with activated control signal</li> </ul>		No
signal/instantaneous contact		
retrotriggerable with deactivated control		No
Switching function of interval relay with control signal		
• pulse-shaping/instantaneous		No
• pulse delayed/instantaneous		No
pulse delayed		No
<ul> <li>passing make contact/instantaneous contact</li> </ul>		No
passing make contact		No
ON-delay/OFF-delay		No
<ul> <li>additive ON delay/instantaneous</li> </ul>		No
<ul> <li>passing break contact/instantaneous</li> </ul>		No
<ul> <li>ON-delay/OFF-delay/instantaneous</li> </ul>		No
<ul> <li>OFF delay/instantaneous</li> </ul>		No
<ul><li>pulse-shaping</li></ul>		No
OFF delay		No

Control circuit/ Control:		
Adjustable time	S	0.05 600
Type of voltage of the control supply voltage		AC/DC
Control supply voltage frequency 1	Hz	50 60
Operating range factor control supply voltage rated		
value		
• with AC		
— at 50 Hz		0.85 1.1
— at 60 Hz		0.85 1.1
• for DC		0.85 1.1

Auxiliary circuit:				
Contact reliability of the auxiliary contacts		one incorrect switching operation of 100 million		
		switching operations (17 V, 5 mA)		
Material of switching contacts		AgSnO2		
Operating current of the auxiliary contacts				
● at AC-15				
— at 24 V	Α	3		
— at 250 V	Α	3		
• at DC-13				
— at 24 V	Α	1		
— at 125 V	Α	0.2		
— at 250 V	Α	0.1		

Design of the fuse link for short-circuit protection of the auxiliary switch required		fuse gL/gG: 4 A
Thermal current	Α	5
Switching capacity current		
• with inductive load	Α	0.01 3
Number of NC contacts		
<ul><li>delayed switching</li></ul>		0
• instantaneous contact		0
Number of NO contacts		
<ul><li>delayed switching</li></ul>		0
• instantaneous contact		0
Number of CO contacts		
delayed switching		1
• instantaneous contact		0

nstallation/ mounting/ dimensions:		
Mounting type		screw and snap-on mounting onto 35 mm standard mounting rail
Width	mm	22.5
Height	mm	100
Depth	mm	90
Spacing required with side-by-side mounting		
• upwards	mm	0
• forwards	mm	0
• at the side	mm	0
Backwards	mm	0
• downwards	mm	0
Spacing required for grounded parts		
Backwards	mm	0
• at the side	mm	0
• upwards	mm	0
• forwards	mm	0
• downwards	mm	0
Spacing required for live parts		
• downwards	mm	0
Backwards	mm	0
• at the side	mm	0
• forwards	mm	0
• upwards	mm	0

Connections/ Terminals:	
Design of the electrical connection for auxiliary and	PUSH-IN connection (spring-loaded connection)
control current circuit	
Type of connectable conductor cross-section	

• solid

• finely stranded

- without core end processing

- with core end processing

• for AWG conductors

- solid

0.5 4 mm²	
0.5 4 mm <sup>2</sup>	
0.5 2.5 mm²	
20 12	

## Certificates/ approvals:

General Product	Declaration of	other
Approval	Conformity	

EAC



**Environmental Confirmations** 

## Further information

Information- and Downloadcenter (Catalogs, Brochures,...)

http://www.siemens.com/industrial-controls/catalogs

Industry Mall (Online ordering system)

http://www.siemens.com/industrymall

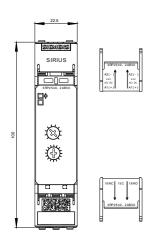
Cax online generator

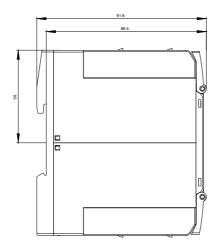
http://support.automation.siemens.com/WW/CAXorder/default.aspx?lang=en&mlfb=3RP25402AB30

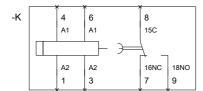
Service&Support (Manuals, Certificates, Characteristics, FAQs,...)

http://support.automation.siemens.com/WW/view/en/3RP25402AB30/all

Image database (product images, 2D dimension drawings, 3D models, device circuit diagrams, EPLAN macros, ...) <a href="http://www.automation.siemens.com/bilddb/index.aspx?attID9=3RP25402AB30&lang=en">http://www.automation.siemens.com/bilddb/index.aspx?attID9=3RP25402AB30&lang=en</a>







last modified:

23.02.2015