SIEMENS

Datasheet

3VA1132-5GF42-0AA0



CIRCUIT BREAKER 3VA1 IEC FRAME 160 BREAKING CAPACITY CLASS M ICU=55KA @ 415 V 4-POLE, LINE PROTECTION TM240, ATAM, IN=32A OVERLOAD PROTECTION IR=22,4A ...32A SHORT CIRCUIT PROTECTION II=5 X IN NEUTRAL PROTECTION 100% BUSBAR CONNECTION

Figure similar

Model					
product brand name		SENTRON			
Product designation		Molded case circuit breaker			
Design of the product		Line protection			
Product variations		General Applications			
Ground fault monitoring version		Without			
Design of the auxiliary release		Without auxiliary release			
Design of the auxiliary switch		Without			
Design of the operating mechanism		toggle handle			
Type of the driving mechanism / motor drive		No			
Design of the overcurrent release		TM240			
General technical data					
Number of poles		4			
Trip class / of the L-trip / with I2t characteristic / initial value		1			
Trip class / of the L-trip / with I2t characteristic / Full- scale value	_	1			
Electrical endurance (switching cycles)	-				
• at AC-1 / at 380/415 V / at 50/60 Hz		8 000			
circuit-breaker / Design		3VA			
Mechanical service life (switching cycles) / typical		15 000			
Voltage					
Insulation voltage					
Rated value	V	800			

Protection class		
Protective function of the overcurrent release		LI
Switching capacity		
Switching capacity class of the circuit breaker		M
	_	
Dissipation	_	
	W	10.6
• maximum	VV	10.0
Electricity		
Operating current / at 45 °C / Rated value	А	32
Continuous current / Rated value / maximum	А	160
Continuous current		
Rated value	А	32
Adjustable response value current		
 of the current-dependent overload release / 	А	1
Full-scale value		
• of the instantaneous short-circuit release / initial	A	5
value	_	
Net weight	g	1 200
Main circuit		
Operating voltage		
 with AC / at 50/60 Hz / Rated value 	V	690
 for DC / Rated value 	V	600
Operating current	-	
• at 40 °C / Rated value	А	32
• at 50 °C / Rated value	А	32
• at 55 °C / Rated value	А	31.04
● at 60 °C / Rated value	А	31
● at 65 °C / Rated value	А	30
● at 70 °C / Rated value	А	30
Auviliant aircuit	_	
Auxiliary circuit Number of CO contacts	_	
for auxiliary contacts		0
-		
Suitability		
Suitability for use		system protection
Adjustable parameters		
Adjustable response value current		
• of I-trip / Full-scale value	А	10
 for N-conductor protection / initial value 	А	100
 for N-conductor protection / Full-scale value 	А	100
·		

Adjustable response value current / of the current-	А	0.7
dependent overload release / initial value		
Appearance		
Product details		
Product component		
Trip indicator		No
● display		No
 Voltage trigger 		No
 undervoltage release 		No
 undervoltage release with leading contact 		No
Product property		
 for neutral conductors / upgradeable/retrofittable / Short-circuit and overload proof 		No
Product expansion		
• optional		
— motor drive		Yes
Product function		
Product function		
 Intrinsic device protection 		Yes
 communication function 		No
 Phase failure detection 		No
 other measurement function 		No
Accessories		
Manufacturer article number / of the supplied basic switch		3VA1132-5GF42-0AA0
Short circuit	_	
Operational short-circuit current breaking capacity		
(Ics)	k A	95
 (Ics) at 240 V / Rated value 	kA	85
 (Ics) • at 240 V / Rated value • at 415 V / Rated value 	kA	55
(Ics) • at 240 V / Rated value • at 415 V / Rated value • at 440 V / Rated value	kA kA	55 30
(Ics) • at 240 V / Rated value • at 415 V / Rated value • at 440 V / Rated value • at 500 V / Rated value	kA kA kA	55 30 15
(Ics) • at 240 V / Rated value • at 415 V / Rated value • at 440 V / Rated value • at 500 V / Rated value • at 690 V / Rated value	kA kA	55 30
(Ics) • at 240 V / Rated value • at 415 V / Rated value • at 440 V / Rated value • at 500 V / Rated value • at 690 V / Rated value Maximum short-circuit current breaking capacity (Icu)	kA kA kA kA	55 30 15 5
(Ics) • at 240 V / Rated value • at 415 V / Rated value • at 440 V / Rated value • at 500 V / Rated value • at 690 V / Rated value	kA kA kA kA kA	55 30 15 5 85
(Ics) • at 240 V / Rated value • at 415 V / Rated value • at 440 V / Rated value • at 500 V / Rated value • at 690 V / Rated value Maximum short-circuit current breaking capacity (Icu)	kA kA kA kA kA	55 30 15 5 85 55
(Ics) • at 240 V / Rated value • at 415 V / Rated value • at 440 V / Rated value • at 500 V / Rated value • at 690 V / Rated value Maximum short-circuit current breaking capacity (Icu) • at 240 V / Rated value	kA kA kA kA kA	55 30 15 5 85
(Ics) • at 240 V / Rated value • at 415 V / Rated value • at 440 V / Rated value • at 500 V / Rated value • at 690 V / Rated value Maximum short-circuit current breaking capacity (Icu) • at 240 V / Rated value • at 415 V / Rated value	kA kA kA kA kA	55 30 15 5 85 55

• at 240 V / Rated value	kA	187			
• at 415 V / Rated value	kA	121			
• at 690 V / Rated value	kA	11.9			
Connections		_			
Arrangement of electrical connectors					
 for main current circuit 		Front termin	al		
Type of connectable conductor cross-section					
 for flat-bar terminal connection / minimum 		12 x 0			
 for flat-bar terminal connection / maximum 		17 x 6.5	17 x 6.5		
Design of the electrical connection					
• for main current circuit		Lug terminal			
lechanical Design					
Height	mm	130			
Width	mm	101.6			
Depth	mm	70			
Mounting type		fixed mount	fixed mounting		
nvironmental conditions					
Ambient temperature					
 during operation / minimum 	°C	-25			
 during operation / maximum 	°C	70			
 during storage / minimum 	°C	-40			
 during storage / maximum 	°C	80			
Certificates					
Reference code					
• acc. to DIN EN 61346-2		Q			
• acc. to DIN EN 81346-2		Q			
General Product Approval EMC		eclaration of conformity	Shipping Approval	other	
	ther			other	
		t	GL		

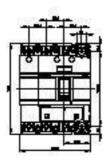
Information- and Downloadcenter (Catalogs, Brochures,...) http://www.siemens.com/lowvoltage/catalogs

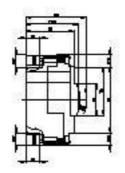
Industry Mall (Online ordering system) https://eb.automation.siemens.com/mall/en/WW/Catalog/Product/3VA11325GF420AA0

Service&Support (Manuals, Certificates, Characteristics, FAQs,...) http://support.automation.siemens.com/WW/view/en/3VA11325GF420AA0/all

Image database (product images, 2D dimension drawings, 3D models, device circuit diagrams, ...) http://www.automation.siemens.com/bilddb/cax_en.aspx?mlfb=3VA11325GF420AA0

Tender specifications http://ausschreibungstexte.siemens.com/tiplv





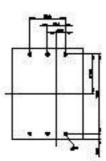




Figure similar



Figure similar

last modified:

21.10.2014